

William J. Flynn Chairman of the Board

Positioned to Deliver Value and Results

To Our Shareholders: 2020 was an unprecedented year for the world and for our company.

With the COVID-19 pandemic disrupting businesses, communities and individuals around the globe, Atlas Air Worldwide demonstrated the resiliency of its business model and the important role airfreight plays in transporting goods, particularly during times of need.

Steered by our skillful management team, everyone at Atlas worked tirelessly to navigate through a very complex regulatory and operating environment—all while keeping the safety of our employees and our operation as first priorities.

Atlas Air Worldwide's success this year—and every year—depends on our talented people. I would like to extend my deepest gratitude to our more than 4,000 Atlas team members for their commitment to delivering safe, high-quality service for our customers and for keeping global supply chains moving throughout this pandemic.

Our company operates the world's largest fleet of 747 freighters, complementing our broad array of 777, 767 and 737 aircraft that serve our customers' unique requirements.

We have taken decisive actions over the last several years that have strengthened our leadership position in global aviation outsourcing. These include our focus on express, e-commerce and the fastest-growing global markets, where the demand for our aircraft and services remains

strong. It also includes diversifying our customer base, strategically allocating resources, reducing costs and improving our balance sheet.

Because of these actions, Atlas was ready to respond to market demand and support COVID-19 relief efforts globally. And with passenger belly cargo capacity significantly reduced due to the pandemic, the agility of our business model enabled us to quickly deploy our assets and innovative solutions to serve the increased demand for dedicated airfreight capacity.

Our teams stepped up and leveraged the scale of our fleet and scope of our global network to execute on near-term opportunities as well as numerous new long-term agreements with strategic customers.

As our performance shows, with the right initiatives in place, Atlas Air Worldwide is well-positioned to deliver value to our customers and solid results for our shareholders.

As we navigate a world that continues to deal with the evolving effects of COVID-19, we are fortunate to be guided by a dynamic

management team, led by Chief Executive Officer, John Dietrich. Supporting John are our Chief Operating Officer, Jim Forbes; Senior Vice President Human Resources, Patricia Goodwin-Peters; General Counsel and Secretary, Adam Kokas; Chief Financial Officer, Spencer Schwartz; and Chief Commercial Officer, Michael Steen.

My fellow board members and I would like to express our most sincere appreciation to John, his senior team and all of our dedicated employees whose tremendous efforts are so critical to our success.

With a winning strategy, a world-class team, resilient business model and a sound financial structure, we continue to be very excited about the future of Atlas Air Worldwide.

William J. Flynn

April 15, 2021





John W. DietrichPresident and
Chief Executive Officer

A YEAR OF COMPANY RECORDS

344,821

\$3.21B

\$844.2M

\$379.0M

Maximizing Opportunities and Our Plans for Growth

Dear Shareholders: At Atlas Air Worldwide, our operations are guided by our core values—Safety, Service Excellence, Integrity, Innovation, Teamwork and Responsibility. Since the onset of the COVID-19 pandemic last year, these values have served as the bedrock that has enabled us to successfully navigate through this global crisis.

I am incredibly proud of our team of over 4,000 pilots and ground staff for their dedication and tireless contributions to securing the global supply chain during this time of significant disruption. Our efforts have helped deliver life-saving personal protective equipment and medical supplies to those working on the front lines in our communities. At the same time, as the largest supplier of airlift to the U.S. military, we continued to provide them with essential cargo and passenger services.

As we work toward better days ahead, we remain committed to moving vaccines, pharmaceuticals, educational supplies, e-commerce and other daily essentials, with the safety, speed and reliability that only airfreight can provide.

Atlas operates the world's largest fleet of 747 freighters, along with large fleets of 777s, 767s and 737s that play a key role in our customers' operating networks and in the world's supply chain. With over 68,000 flights a year to more than 300 global destinations, we connect producers to consumers, generating economic growth, jobs and market stability. The services our company provides have always been


essential, and they are even more critical now as the world pursues economic recovery.

Resilient Business Model Drove Performance

Over the years, our performance has shown that our resilient business model allows us to endure challenging market conditions as well as to capitalize on attractive opportunities in more favorable environments. Our unrivaled portfolio of assets, the scale of our global network and our sound financial structure, fuel our ability to execute our strategic growth plans.

The pandemic imposed significant operating restrictions and limitations, and it structurally reduced the availability of international widebody air cargo capacity. While these factors presented a challenging backdrop for the airfreight industry, they drove substantial demand for Atlas' assets and services.

Amid ever-changing challenges driven by COVID-19, we added widebody capacity and increased aircraft utilization to fly record block hours. Our team delivered superior performance and service quality for our customers, and provided innovative



As a result, we delivered record revenues and earnings, including surpassing \$3 billion in revenue for the first time in our company's history. We also paid down a significant amount of debt and substantially strengthened our balance sheet.

Volumes in 2020 rose to a record 344,821 block hours, with revenue growing to a record \$3.21 billion and total direct contribution by our business segments increasing to \$780.7 million.

On an adjusted basis, EBITDA¹ grew to \$844.2 million, with adjusted net income¹ increasing to \$379.0 million, or \$13.67 per diluted share¹ in 2020.

Reported net income totaled \$360.3 million, or \$13.50 per diluted share, which included an unrealized loss on financial instruments of \$71.1 million related to outstanding warrants.

Maximizing Growth Opportunities

Thanks to our dedicated and experienced team of employees around the world, we maximized market opportunities, diversified

our customer base and grew with existing customers.

To serve the increased demand for our aircraft and services, we reactivated four 747-400 freighters and successfully operationalized a 777-200 freighter that was previously in our Titan Dry Leasing business.

We flexed our network to execute on near-term opportunities. We also entered into numerous long-term charter programs with strategic customers, including Cainiao, DHL Global Forwarding, Flexport and HP Inc. These customers came to Atlas to secure dedicated capacity with our high-quality services.


We continued to expand our operations for Amazon. We began flying three additional 737-800 freighters on a CMI basis in 2020, bringing the total number of 737s we operate for Amazon to eight, complementing the large fleet of 767s that we have with them. And our agreements provide the opportunity to operate additional aircraft for Amazon in the future.

We were pleased to announce that Titan Aircraft Investments, the joint venture between our Titan subsidiary and Bain Capital Credit, continued to move forward. The joint venture arranged \$500 million in financing facilities during the year, which will enable it to serve the strong demand for leasing freighters. The venture also completed its first transaction in November 2020, which was the acquisition of a 777-200 freighter, under a sale-leaseback agreement with our Southern Air subsidiary. And through a sale-leaseback transaction with Icelandair in March 2021, the joint venture will add two 767-300s, growing its portfolio to three aircraft.

Caring for the World We Carry

Responsibility is one of our core values that holds us to the highest standards of caring for each other, our planet and our communities. We believe that actively engaging in environmental, social and governance (ESG) matters is critical to the long-term success of our company and benefits all our stakeholders. We advanced our efforts throughout 2020, building upon a number of achievements in 2019, which included a formalized ESG Policy, the creation of an ESG Steering Committee and publication of our first ESG Report.

Environmental stewardship is a priority for Atlas and our customers, and together, we are taking actions to reduce our carbon





footprint. We continued to improve upon our long-standing FuelWise program to further minimize our fuel burn and reduce carbon emissions through more efficient operations. And, in December 2020, we collaborated with a customer to operate a test flight using sustainable aviation fuel.

Providing our customers with modern, fuel-efficient aircraft has been a long-standing focus at Atlas. We were excited to announce in January 2021 that we ordered four new 747-8Fs from Boeing. Not only does this order underscore our commitment to providing customers with the best available fleet, it also reinforces our focus on the environment by investing in the latest technologies to reduce aircraft noise, emissions and fuel consumption. We look forward to taking delivery of these leading-edge aircraft between May 2022 and October 2022.

Investing in our most valuable asset—our people—remains a top priority, and we are steadfast in our dedication to employee engagement, learning and development, as well as attracting and retaining the best talent. In the wake of the pandemic, we seamlessly transitioned our employee engagement to the virtual environment, and continued to deliver resources designed to promote physical, emotional and financial well-being.

We are in the final stages of negotiations to secure a joint collective bargaining agreement with our Atlas Air and Southern Air pilots, and look forward to providing our crewmembers with a competitive package that reflects their valued contributions to our company.

We are proud of our strong culture of diversity, equity and inclusion [DEI] and believe that our strategic planning and decision-making is strengthened by the unique perspectives of our employees. Recent public events have brought the devastating impacts of racism into a much-needed spotlight, and have bolstered our commitment to taking action against racial inequality. We have accelerated our programs dedicated to diversity, equity and inclusion, such as the formations of the Executive DEI Council and Employee DEI Council to help guide our journey as we drive more diversity in our workplace and the aviation industry.

The overall safety of our operations is paramount in everything we do. Our fleet and workforce meets or exceeds all government safety standards, which is reflected in the rigorous external and internal audits that we undergo annually. We extended our deep focus on safety this year with the establishment of our Coronavirus Task Force to help ensure the health of our employees, passengers and business partners. The Task Force is working

to promote safe practices and mitigate the spread of COVID-19 in our network, in line with industry-leading practices.

Positioned for the Future

We are excited about the future for Atlas Air Worldwide and for airfreight.

We remain focused on express, e-commerce and the fastest-growing global markets.

Our modern and diversified portfolio of assets, value-adding services, and global operating capabilities are unrivaled in our industry.

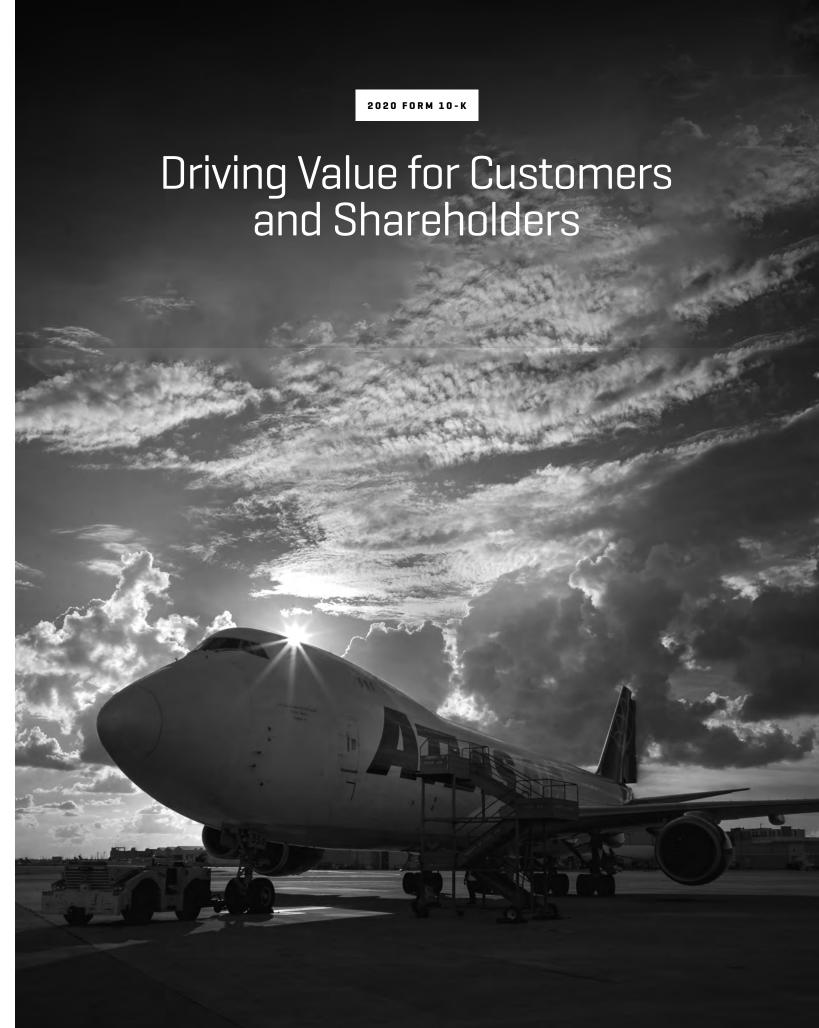
With that underpinning our strategy, and through the dedication of our world-class team of employees, we will continue to serve the strong demand for airfreight, while fulfilling our mission to be our customers' first choice and most trusted partner.

I would like to thank each Atlas Air Worldwide employee for their incredible efforts on behalf of our customers and shareholders, and for their continued commitment to the core values that guide our operations every day.

John Dietrich

April 15, 2021

Non-GAAP measures that exclude certain items. See Page 43 and Page 44 of our 2020 Annual Report on Form 10-K, included with this Annual Report to Shareholders, for a reconciliation to the most directly comparable financial measures in accordance with GAAP.



UNITED STATES SECURITIES AND EXCHANGE COMMISSION WASHINGTON, DC 20549

FORM 10-K

		FORM 10-K			
⊠	ANNUAL REPORT PURSUANT TO For the fiscal year ended Decemb	SECTION 13 OR 15(d) OF THE SECU er 31, 2020	URITIES EXCHANGE ACT OF 1934		
		OR			
	TRANSITION REPORT PURSUANT For the transition period from	to	SECURITIES EXCHANGE ACT OF 1934		
		Commission file number 001-1	6545		
		ATLAS AIR WORLDWIDE			
		s Air Worldwide Hold xact name of registrant as specified in it			
	Delaware (State or other jurisdiction of incorporate 2000 Westchester Avenue, Purch (Address of principal executiv	ase, New York	13-4146982 (IRS Employer Identification No.) 10577 (Zip Code)		
	Registrant	's telephone number, including area co	de: (914) 701-8000 -		
	SECURITIES R	EGISTERED PURSUANT TO SECTION	ON 12(b) OF THE ACT:		
	Title of each class Trading Symbol(s) Name of each exchange on which registered				
	Common Stock, \$0.01 Par Value	AAWW	The NASDAQ Global Select Market		
	SECURITIES R	EGISTERED PURSUANT TO SECTION	ON 12(g) OF THE ACT:		
Indica	ate by check mark if the registrant is a well	-known seasoned issuer, as defined in Ru	le 405 of the Securities Act. Yes ⊠ No □		
Indica	ate by check mark if the registrant is not re	quired to file reports pursuant to Section 1	13 or Section 15(d) of the Act. Yes □ No ☒		
of 19		such shorter period that the registrant wa	d by Section 13 or 15(d) of the Securities Exchange Act is required to file such reports), and (2) has been subject		
405 c			tive Data File required to be submitted pursuant to Rule or such shorter period that the registrant was required to		
comp	ate by check mark whether the registrar any, or an emerging growth company. Sorting growth company" in Rule 12b-2 of the	ee definitions of "large accelerated filer,"	rated filer, a non-accelerated filer, a smaller reporting "accelerated filer," "smaller reporting company," and		
	iging growth company in Kuic 120-2 of the	2			
	e accelerated filer \boxtimes Accelerated filer \square	· ·	porting company Emerging growth company		
Large If an e	e accelerated filer Accelerated filer emerging growth company, indicate by chew or revised financial accounting standar	Non-accelerated filer ☐ Smaller repeated mark if the registrant has elected not to do provided pursuant to Section 13(a) of the section 13(b).	o use the extended transition period for complying with the Exchange Act. □		
Large If an eany n Indicatintern	e accelerated filer Accelerated filer emerging growth company, indicate by che ew or revised financial accounting standar ate by check mark whether the registrant h	Non-accelerated filer ☐ Smaller repeated mark if the registrant has elected not to disprovided pursuant to Section 13(a) of the filed a report on and attestation to its mark.	o use the extended transition period for complying with		

DOCUMENTS INCORPORATED BY REFERENCE:

The aggregate market value of the registrant's Common Stock held by non-affiliates based upon the closing price of Common Stock as reported on The NASDAQ Global Select Market as of June 30, 2020 was approximately \$810.9 million. As of February 12, 2021, there were 28,797,747

Certain portions of the registrant's Proxy Statement relating to the 2021 Annual Meeting of Stockholders, to be filed with the Securities and Exchange Commission, are incorporated by reference into Part III.

shares of the registrant's Common Stock outstanding.

TABLE OF CONTENTS

PART I.		Page 4
Item 1.	Business	4
Item 1A.	Risk Factors	15
Item 1B.	Unresolved Staff Comments	28
Item 2.	Properties	29
Item 3.	Legal Proceedings	30
Item 4.	Mine Safety Disclosures	30
	Information About Our Executive Officers	30
PART II.		32
Item 5.	Market for Registrant's Common Equity, Related Stockholder Matters and Issuer Purchases of Equity Securities	32
Item 6.	(RESERVED)	33
Item 7.	Management's Discussion and Analysis of Financial Condition and Results of Operations	34
Item 7A.	Quantitative and Qualitative Disclosures about Market Risk	50
Item 8.	Financial Statements and Supplementary Data	51
Item 9.	Changes in and Disagreements with Accountants on Accounting and Financial Disclosure	95
Item 9A.	Controls and Procedures	95
Item 9B.	Other Information	95
PART III.		96
Item 10.	Directors, Executive Officers and Corporate Governance	96
Item 11.	Executive Compensation	96
Item 12.	Security Ownership of Certain Beneficial Owners and Management and Related Stockholders Matters	96
Item 13.	Certain Relationships and Related Transactions, and Director Independence	96
Item 14.	Principal Accounting Fees and Services	96
PART IV.		97
Item 15.	Exhibits and Financial Statement Schedules	97
Item 16.	Form 10-K Summary	103

FORWARD-LOOKING STATEMENTS

This Annual Report on Form 10-K (this "Report"), as well as other reports, releases and written and oral communications issued or made from time to time by or on behalf of Atlas Air Worldwide Holdings, Inc. ("AAWW"), contain statements that may constitute "forward-looking statements" within the meaning of the Private Securities Litigation Reform Act of 1995. Those statements are based on management's beliefs, plans, expectations and assumptions, and on information currently available to management. Generally, the words "will," "may," "should," "could," "would," "expect," "anticipate," "intend," "plan," "continue," "believe," "seek," "project," "estimate" and similar expressions used in this Report that do not relate to historical facts are intended to identify forward-looking statements.

The forward-looking statements in this Report are not representations or guarantees of future performance and involve certain risks, uncertainties and assumptions. Such risks, uncertainties and assumptions include, but are not limited to, those described in Item 1A, "Risk Factors." Many of such factors are beyond AAWW's control and are difficult to predict. As a result, AAWW's future actions, financial position, results of operations and the market price for shares of AAWW's common stock could differ materially from those expressed in any forward-looking statements. Readers are therefore cautioned not to place undue reliance on forward-looking statements. Such forward-looking statements speak only as of the date of this report. AAWW does not intend to publicly update any forward-looking statements that may be made from time to time by, or on behalf of, AAWW, whether as a result of new information, future events or otherwise, except as required by law and expressly disclaims any obligation to revise or update publicly any forward-looking statement to reflect future events or circumstances.

PART I

ITEM 1. BUSINESS

Glossary

The following represents terms and statistics specific to our business and industry. They are used by management to evaluate and measure operations, results, productivity and efficiency.

Block Hour The time interval between when an aircraft departs the terminal until it arrives at the destination

terminal.

C Check "Heavy" airframe maintenance checks, which are more intensive in scope than Line

Maintenance and are generally performed between 18 and 24 months depending on aircraft

type.

D Check "Heavy" airframe maintenance checks, which are the most extensive in scope and are generally

performed every six or eight years depending on aircraft type.

Heavy Scheduled maintenance activities that are extensive in scope and are primarily based on time or

Maintenance usage intervals, which include, but are not limited to, C Checks, D Checks and engine

overhauls. In addition, unscheduled engine repairs involving the removal of the engine from

the aircraft are considered to be Heavy Maintenance.

Line Maintenance Maintenance events occurring during normal day-to-day operations.

Non-heavy Discrete maintenance activities for the overhaul and repair of specific aircraft components,

Maintenance including landing gear, auxiliary power units and engine thrust reversers.

Utilization The average number of Block Hours operated per day per aircraft.

Yield The average amount a customer pays to fly one tonne of cargo one mile.

Overview

AAWW is a holding company with two wholly owned operating subsidiaries, Atlas Air, Inc. ("Atlas") and Southern Air, Inc. ("Southern Air"). It also has a 51% economic interest and 75% voting interest in Polar Air Cargo Worldwide, Inc. ("Polar"). In addition, AAWW is the parent company of several wholly owned subsidiaries related to our dry leasing services (collectively referred to as "Titan"). When used in this Report, the terms "we," "us," "our" and the "Company" refer to AAWW and all entities in our consolidated financial statements.



We are a leading global provider of outsourced aircraft and aviation operating services. We operate the world's largest fleet of 747 freighters and provide customers a broad array of 747, 777, 767 and 737 aircraft for domestic, regional and international cargo and passenger operations. We provide unique value to our customers by giving them access to highly reliable new production freighters that deliver the lowest unit cost in the marketplace combined with outsourced aircraft operating services that we believe lead the industry in terms of quality and global scale. Our customers include express delivery providers, e-commerce retailers, the U.S. military, charter brokers, freight forwarders, direct shippers, airlines, manufacturers, sports teams and fans, and private charter customers. We provide global services with operations in Africa, Asia, Australia, Europe, the Middle East, North America and South America.

Our primary service offerings include the following:

- ACMI, whereby we provide outsourced cargo and passenger aircraft operating solutions, including the
 provision of an aircraft, crew, maintenance and insurance, while customers assume fuel, demand and
 price risk. In addition, customers are generally responsible for landing, navigation and most other
 operational fees and costs;
- CMI, which is part of our ACMI business segment, whereby we provide outsourced cargo and passenger
 aircraft operating solutions, generally including the provision of crew, Line Maintenance and insurance,
 but not the aircraft. Customers assume fuel, demand and price risk, and are responsible for providing the
 aircraft (which they may lease from us) and generally responsible for Heavy and Non-Heavy
 Maintenance, landing, navigation and most other operational fees and costs;
- Charter, whereby we provide cargo and passenger aircraft charter services to customers, including the U.S. Military Air Mobility Command ("AMC"), brokers, freight forwarders, direct shippers, airlines, sports teams and fans, and private charter customers. The customer generally pays a fixed charter fee that includes fuel, insurance, landing fees, navigation fees and most other operational fees and costs; and
- Dry Leasing, whereby we provide cargo and passenger aircraft and engine leasing solutions. The customer operates, and is generally responsible for insuring and maintaining, the flight equipment.

We believe that the scale, scope and quality of our outsourced services are unparalleled in our industry. The relative operating cost efficiency of our current 747-8F, 747-400F and 777-200LRF aircraft, including their superior fuel efficiency, range, capacity and loading capabilities, creates a compelling value proposition for our customers and positions us well in the markets we operate. Our fleet of 767-300 freighter aircraft, in addition to our 737 freighter aircraft, are well suited for regional and domestic operations.

We are focused on the further enhancement of all our services. We are currently the only operator offering 747-8 freighter aircraft under ACMI and CMI agreements, and we have the flexibility to expand our fleet in response to market conditions. In January 2021, we signed an agreement with The Boeing Company ("Boeing") for the purchase of four new 747-8F aircraft. The aircraft are expected to be delivered from May 2022 through October 2022. We believe that our current fleet represents one of the most efficient, reliable freighter fleets in the market. Our primary placement for our 747-8F, 747-400F and 777-200LRF aircraft continues to be long-term contracts with high-credit-quality customers.

COVID-19 Pandemic

In December 2019, COVID-19 was first reported in China and has since spread to most other regions of the world. In March 2020, it was determined to be a global pandemic by the World Health Organization. The U.S. Department of Homeland Security stated that transportation is an essential critical infrastructure sector, which includes all aviation workers. We play an important role in facilitating the movement of essential goods around the world during this challenging time, including the delivery of vaccines and other pharmaceuticals, medical equipment, personal protection equipment ("PPE"), education supplies, food and other daily necessities.

During 2020, this public health crisis disrupted global manufacturing, supply chains, passenger travel and consumer spending. This disruption led to a reduction of available cargo capacity in the market provided by passenger airlines resulting in significantly higher commercial charter cargo Yields, net of fuel. Due to this strong

demand, we reactivated four 747-400BCF aircraft that had been temporarily parked and began Charter operations using a 777-200 freighter aircraft previously in our Dry Leasing business. During 2020, we entered into numerous long-term Charter programs with customers seeking to secure committed cargo capacity.

Safety is our top priority. We are closely monitoring the COVID-19 pandemic and taking numerous precautions to ensure the safety of our operations around the world, including:

- implementing frequent deep cleaning of all aircraft and facilities;
- providing full safety kits for each crewmember and all aircraft;
- adjusting routes to limit exposure to regions significantly impacted by the COVID-19 pandemic;
- implementing significant workforce testing, social distancing and protection measures at all of our facilities; and
- having employees who can work remotely do so based on local conditions.

For more information about the COVID-19 pandemic and its effect on our business, results of operations and financial condition, see Item 1A, ("Risk Factors") and Item 7 ("Management's Discussion and Analysis of Financial Condition and Results of Operations") of this Report.

AAWW was incorporated in Delaware in 2000. Our principal executive offices are located at 2000 Westchester Avenue, Purchase, New York 10577, and our telephone number is (914) 701-8000.

Operations

Introduction. Our business is organized into three operating segments based on our service offerings: ACMI, Charter and Dry Leasing. All segments are directly or indirectly engaged in the business of air transportation services but have different commercial and economic characteristics. Each operating segment is separately reviewed by our chief operating decision maker to assess operating results and make resource allocation decisions. Additional information regarding our reportable segments can be found in Note 13 to the Financial Statements.

ACMI. The core of our business is generally providing cargo aircraft outsourcing services to customers on an ACMI and CMI basis, in exchange for guaranteed minimum revenues at predetermined levels of operation for defined periods of time. ACMI and CMI contracts generally provide a predictable annual revenue and cost base by minimizing the risk of fluctuations such as price, fuel and demand risk in the air cargo business. Our revenues and most of our costs under ACMI and CMI contracts are denominated in U.S. dollars, minimizing currency risks associated with international business.

All of our ACMI and CMI contracts provide that the aircraft remain under our exclusive operating control, possession and direction at all times. These contracts further provide that both the contracts and the routes to be operated may be subject to prior and periodic approvals of the U.S. or foreign governments. The original length of these contracts generally ranges from two to seven years, although we do offer contracts of shorter or longer duration. In addition, we also operate short-term ACMI cargo and passenger services.

Charter. Our Charter business primarily provides full planeload cargo and passenger aircraft to customers including the AMC, brokers, freight forwarders, direct shippers, airlines, e-commerce retailers, manufacturers, sports teams and fans, and private charter customers. Charter contracts are for one or more flights based on a specific origin and destination. During 2020, we expanded our long-term Charter programs, which provide us with guaranteed revenue and include indexed fuel price adjustments to mitigate our exposure to fuel price volatility. The original length of long-term charter program contracts generally ranges from one to three years. Atlas also provides limited airport-to-airport cargo services to select markets, including several cities in South America. In addition, we occasionally earn revenue on subcontracted Charter flights. Atlas typically bears all direct operating costs for both cargo and passenger charters, which include fuel, insurance, landing and navigation fees, and most other operational fees and costs.

Dry Leasing. Our Dry Leasing business provides aircraft and engines to customers, including some CMI customers, for compensation that is typically based on a fixed monthly amount (a "Dry Lease"). This business is operated by Titan, which is principally a cargo aircraft dry lessor, but also owns and manages aviation assets such as

engines and related equipment. In addition, Titan also markets its expertise in passenger-to-freighter conversions and other aviation-related technical services. Our Dry Leasing portfolio diversifies our business mix and enhances our predictable, long-term revenue and earnings streams.

Other Revenue. Other revenue includes administrative and management support services and flight simulator training.

Dry Leasing Joint Venture

In December 2019, we entered into an agreement with investment funds managed by Bain Capital Credit, LP (collectively "Bain Capital") to form a joint venture, Titan Aircraft Investments Ltd ("TAI"), to develop a diversified freighter aircraft Dry Leasing portfolio with an anticipated value of approximately \$1.0 billion. TAI is a long-term joint venture that aims to capitalize on demand for cargo aircraft, underpinned by robust e-commerce and express market growth. Under the joint venture, Bain Capital and Titan have committed to provide \$360.0 million and \$40.0 million of equity capital, respectively, which may be supplemented with additional commitments over time, to acquire aircraft over the next several years. Titan is also providing aircraft- and lease-management services to the venture.

In November 2020, TAI completed the acquisition of its first freighter aircraft, a 777-200 LRF, under a sale-leaseback transaction with us. In addition, TAI entered into a \$300.0 million warehouse financing facility and a separate \$200.0 million bridge financing facility. The warehouse facility provides debt capital to finance the acquisition of freighter aircraft for Dry Lease and the bridge facility provides debt capital to finance passenger-to-freighter aircraft conversions.

DHL Investment and Polar

DHL Network Operations (USA), Inc. ("DHL") holds a 49% equity interest and a 25% voting interest in Polar (see Note 4 to our Financial Statements). AAWW owns the remaining 51% equity interest and 75% voting interest. Under a 20-year blocked space agreement that expires in 2027 (the "BSA"), Polar provides air cargo capacity to DHL. Atlas and Polar also have a flight services agreement, whereby Atlas is compensated by Polar on a per Block Hour basis, subject to a monthly minimum Block Hour guarantee, at a predetermined rate with the opportunity for performance premiums that escalate annually. Under the flight services agreement, Atlas provides Polar with crew, maintenance and insurance for the aircraft. Under separate agreements, Atlas and Polar supply administrative, sales and ground support services to one another. Deutsche Post AG ("DP") has guaranteed DHL's (and Polar's) obligations under the various agreements described above. AAWW has agreed to indemnify DHL for and against various obligations of Polar and its affiliates. Collectively, these agreements are referred to in this Report as the "DHL Agreements". The DHL Agreements provide us with a minimum guaranteed annual revenue stream from aircraft that have been placed in service with Polar for DHL and other customers' freight over the life of the agreements. DHL provides financial support and also assumes the risks and rewards of the operations of Polar.

Combined with Polar, we provide ACMI, CMI, Charter and Dry Leasing services to support DHL's transpacific-express, North American, intra-Asian, and global networks. In addition, we fly between the Asia Pacific region, the Middle East and Europe on behalf of DHL and other customers. Atlas also provides incremental charter capacity to Polar and DHL from time to time. See Note 4 to our Financial Statements for a further discussion of our relationship with Polar.

The following table summarizes the aircraft types and services provided to Polar and DHL as of December 31, 2020:

Aircraft	Service	Total
747-8F	ACMI	6
747-400F	ACMI	3
777-200LRF	CMI	6
777-200LRF	CMI and Dry Leasing	2
777-200LRF	Dry Leasing	2
767-300	CMI and Dry Leasing	2
767-300	CMI	2
767-200	CMI	7
Total		30

Amazon

In May 2016, we entered into certain agreements with Amazon.com, Inc. and its subsidiary, Amazon Fulfillment Services, Inc., (collectively "Amazon"), which involve, among other things, CMI operation of Boeing 767-300 freighter aircraft for Amazon by Atlas, as well as Dry Leasing by Titan. The Dry Leases have a term of ten years from the commencement of each agreement, while the CMI operations are for seven years from the commencement of each agreement (with an option for Amazon to extend the term to ten years).

In March 2019, we amended the agreements entered into in 2016 with Amazon, pursuant to which we provide CMI services using Boeing 737-800 freighter aircraft provided by Amazon. The 737-800 CMI operations have a term of seven years from the commencement of each agreement (with an option for Amazon to extend the term to ten years).

In conjunction with these agreements, we granted Amazon warrants providing the right to acquire shares of our common stock. See Note 8 to our Financial Statements for a discussion of these agreements with Amazon.

The following table summarizes the freighter aircraft types and services provided to Amazon as of December 31, 2020:

Aircraft	Service	Total
767-300	CMI and Dry Leasing	17
767-300	Dry Leasing	2
737-800	CMI	8
Total	<u> </u>	27

Sales and Marketing

We have regional sales offices in various locations around the world that cover the Americas, Asia Pacific, Europe, Africa and Middle East regions. These offices market our ACMI, CMI and Dry Leasing services to express delivery providers, e-commerce retailers, airlines and freight forwarders. They also market our cargo and passenger Charter services to charter brokers, the U.S. military, freight forwarders, direct shippers, airlines and manufacturers.

Fuel

Historically, aircraft fuel is one of the most significant expenses for us. During 2020, 2019 and 2018, fuel costs represented 16.2%, 15.1%, and 19.5%, respectively, of our total operating expenses. Fuel prices and availability are subject to wide price fluctuations based on geopolitical issues, supply and demand, which we can neither control nor accurately predict.

Our exposure to fluctuations in fuel price is limited to the commercial portion of our Charter business only, but this risk is partially mitigated by using indexed fuel price adjustments for certain commercial charter contracts. The ACMI and Dry Leasing segments have no direct fuel price exposure because our customers are required to pay

for aircraft fuel. Similarly, we generally have no fuel price risk for AMC charters because the price is set under our contract with the AMC, and we receive or make payments to adjust for price increases and decreases from the contractual rate.

In the past, we have not experienced significant difficulties with respect to fuel availability. Although we do not currently anticipate a significant reduction in the availability of aircraft fuel, a number of factors, such as geopolitical uncertainties in oil-producing nations and shortages of and disruptions to refining capacity or transportation of aircraft fuel from refining facilities, make accurate predictions unreliable. For example, hostilities and political turmoil in oil-producing nations could lead to disruptions in oil production or to substantially increased oil prices. Any inability to obtain aircraft fuel at competitive prices would materially and adversely affect our results of operation and financial condition.

Human Capital

Our People

Our business depends on our team of highly qualified flight and ground employees. As of December 31, 2020, we had 4,061 employees, 2,432 of whom were pilots. We maintain a comprehensive training program for our pilots in compliance with U.S. Federal Aviation Administration ("FAA") requirements, in which each pilot regularly attends recurrent training programs. In addition to the training programs provided to pilots, we also maintain comprehensive training programs for other safety-sensitive positions.

Pilots of Atlas and Southern Air, and flight dispatchers of Atlas and Polar, are represented by the International Brotherhood of Teamsters (the "IBT"). These employees represented approximately 61.3% of our workforce as of December 31, 2020. We have a five-year collective bargaining agreement ("CBA") with our Atlas pilots, which became amendable in September 2016 and a four-year CBA with our Southern Air pilots, which became amendable in November 2016. We also have a CBA with our Atlas and Polar dispatchers, which was extended in April 2017 for an additional four years, making the CBA amendable in November 2021. See Note 14 to our Financial Statements for a discussion of our labor matters.

Diversity, Equity and Inclusion ("DEI")

As an organization that carries the world, we care for the world we carry. Atlas seeks to foster a culture of inclusive diversity that is fundamental to attracting, retaining and developing the talent we need to fuel ongoing success. We value the individual differences of our workforce, and ensure that our decision-making and strategic direction is informed by their unique perspectives. Underlying our DEI philosophy are five pillars of focus that serve as guiding principles for our DEI commitments: employee empowerment, learning and development, external advocacy, communication, and accountability and achievement. Our Employee and Executive Councils lead these important efforts.

Health and Wellness

In addition to comprehensive health and retirement benefits provided to eligible employees, our core benefits are supplemented with specific programs to encourage preventative care, improve common health conditions, and manage more advanced issues for improved outcomes. In addition, we offer a variety of voluntary benefits and paid time away from work programs. We also provide a number of wellness resources designed to promote physical, emotional and financial well-being that transitioned to virtual programs to provide increased accessibility.

Safety is our top priority. Our employees are essential workers who we rely on to deliver PPE and other essential resources related to the COVID-19 pandemic. To ensure the highest level of safety for our employees, we established a Coronavirus Task Force ("CTF") responsible for policies and procedures related to COVID-19. Through the CTF, we are closely monitoring the COVID-19 pandemic and taking numerous precautions to ensure the safety of our operations around the world, including:

- implementing frequent deep cleaning of all aircraft and facilities;
- providing full safety kits for each crewmember and all aircraft;

- adjusting routes to limit exposure to regions significantly impacted by the COVID-19 pandemic;
- implementing significant workforce, testing, social distancing and protection measures at all of our facilities; and
- having employees who can work remotely do so based on local conditions.

Maintenance

Primary maintenance activities include scheduled and unscheduled work on airframes and engines. Scheduled maintenance activities encompass those activities specified in our maintenance program approved by the FAA. The costs necessary to adhere to these maintenance programs may increase over time, based on the age of the equipment or due to FAA airworthiness directives ("ADs").

Under the ADs issued pursuant to the FAA's Aging Aircraft Program, we are subject to extensive aircraft examinations and may be required to undertake structural modifications to our fleet from time to time to address any problems of corrosion and structural fatigue. The FAA has issued increased inspection and maintenance requirements depending on aircraft type and ADs requiring certain additional aircraft modifications. We believe all aircraft in our fleet are in compliance with all existing ADs. It is possible, however, that additional ADs applicable to the types of aircraft or engines included in our fleet could be issued in the future and that the cost of complying with such ADs could be substantial.

Under our FAA-approved maintenance programs, all Heavy Maintenance is currently performed by third-party service providers that are compensated on a time-and-material or power by the hour basis as we believe they provide the most reliable and efficient means of maintaining our aircraft fleet.

Insurance

We maintain insurance of the types and in amounts deemed adequate and consistent with current industry standards. Principal coverage includes: liability for injury to members of the public, including passengers; injury to crewmembers and ground staff; damage to our property and that of others; and loss of, or damage to, flight equipment, whether on the ground or in flight; and cyber business interruption.

Aviation insurance premiums historically have fluctuated based on factors that include the loss history of the industry in general and the insured carrier in particular. We participate in an insurance pooling arrangement with DHL and its partners. This allows us to obtain aviation hull and liability, war-risk hull and cargo loss, crew, third-party liability insurance and hull deductible coverage at reduced rates from the commercial insurance providers.

Environmental, Social and Governance

As a leading global provider of outsourced aviation operating services, we encounter and manage a broad range of environmental, social and governance ("ESG") issues. We have established an ESG policy and identified our efforts in our ESG report, which can be viewed on our website, www.atlasairworldwide.com, under the "About Us" section.

Governmental Regulation

General. Atlas, Polar and Southern Air (the "Airlines") are subject to regulation by the U.S. Department of Transportation (the "DOT") and the FAA, among other U.S. and foreign government agencies. The DOT primarily regulates economic issues affecting air service, such as certification, fitness and citizenship, competitive practices, insurance and consumer protection. The DOT has the authority to investigate and institute proceedings to enforce its economic regulations and may assess civil penalties, revoke operating authority or seek criminal sanctions. The Airlines hold DOT-issued certificates of public convenience and necessity plus exemption authority to engage in scheduled air transportation of property and mail in domestic, as well as enumerated international markets, and charter air transportation of property and mail on a worldwide basis. Atlas additionally holds worldwide passenger charter authority.

The DOT conducts periodic evaluations of each air carrier's fitness and citizenship. In the area of fitness, the DOT seeks to ensure that a carrier has the managerial competence, compliance disposition and financial resources needed to conduct the operations for which it has been certificated. Additionally, each U.S. air carrier must remain a U.S. citizen by (i) being organized under the laws of the United States or a state, territory or possession thereof; (ii) requiring its president and at least two-thirds of its directors and other managing officers to be U.S. citizens; (iii) allowing no more than 25% of its voting stock to be owned or controlled, directly or indirectly, by foreign nationals; and (iv) not being otherwise subject to foreign control. The DOT broadly interprets "control" to exist when an individual or entity has the potential to exert substantial influence over airline decisions through affirmative action or the threatened withholding of consents or approvals. We believe the DOT will continue to find the Airlines' fitness and citizenship favorable.

In addition, the Airlines are required to hold valid FAA-issued air carrier certificates and FAA-approved operations specifications authorizing operation in specific regions with specified equipment under specific conditions and are subject to extensive FAA regulation and oversight. The FAA is the U.S. government agency primarily responsible for regulation of flight operations and, in particular, matters affecting air safety, such as airworthiness requirements for aircraft, operating procedures, mandatory equipment and the licensing of pilots, mechanics and dispatchers. The FAA monitors compliance with maintenance, flight operations and safety regulations and performs frequent spot inspections of aircraft, employees and records. The FAA also has the authority to issue ADs and maintenance directives and other mandatory orders relating to, among other things, inspection of aircraft and engines, fire retardant and smoke detection devices, increased security precautions, collision and windshear avoidance systems, noise abatement and the mandatory removal and replacement of aircraft parts that have failed or may fail in the future. In addition, the FAA mandates certain record-keeping procedures. The FAA has the authority to modify, temporarily suspend or permanently revoke an air carrier's authority to provide air transportation or that of its licensed personnel, after providing notice and a hearing, for failure to comply with FAA rules, regulations and directives. The FAA is empowered to assess civil penalties for such failures or institute proceedings for the imposition and collection of monetary fines for the violation of certain FAA regulations and directives. The FAA is also empowered to modify, suspend or revoke an air carrier's authority on an emergency basis, without providing notice and a hearing, where significant safety issues are involved.

International. Air transportation in international markets (the vast majority of markets in which the Airlines operate) is subject to extensive additional regulation. The ability of the Airlines to operate in other countries is governed by aviation agreements between the United States and the respective countries (in the case of Europe, the European Union (the "EU")) or, in the absence of such an agreement, by principles of reciprocity. Sometimes, aviation agreements restrict the number of airlines that may operate, their frequency of operation, or the routes over which they may fly. This makes it necessary for the DOT to award route and operating rights to U.S. air carrier applicants through competitive route proceedings. International aviation agreements are periodically subject to renegotiation, and changes in U.S. or foreign governments could result in the alteration or termination of such agreements, diminish the value of existing route authorities or otherwise affect the Airlines' international operations. Foreign government authorities also impose substantial licensing and business registration requirements and, in some cases, require the advance filing or approval of schedules or rates. Moreover, the DOT and foreign government agencies typically regulate alliances and other commercial arrangements between U.S. and foreign air carriers, such as the ACMI and CMI arrangements that Atlas maintains. Approval of these arrangements is not guaranteed and may be conditional. In addition, approval during one time period does not guarantee approval in future periods.

A foreign government's regulation of its own air carriers can also affect our business. For instance, until recently, the EU placed temporal limits on the ability of EU carriers to use ACMI aircraft operated by airlines of non-EU member states. The regulations had a negative impact on our ACMI business opportunities.

Brexit. Following parliamentary elections in December 2019, the United Kingdom ("U.K.") left the EU on January 31, 2020. While the U.K. and EU reached agreement on a number of trade issues during the transition period ending in December 2020, other issues remain unresolved in the long-term. At this time, these issues are not expected to have a material adverse effect on our operations. In December 2018, the U.S. and U.K. governments reached agreement on the terms of an open skies agreement governing U.S. and U.K. airlines in anticipation of the U.K. leaving the EU. This new agreement was signed on November 17, 2020 and became effective on January 1, 2021. It allows new "7th Freedom" rights for all-cargo services and may result in new opportunities for us.

Specifically, U.S. all-cargo flights will be able to operate between the U.K. and certain other countries without ultimately connecting to the U.S.

Airport Access. The ability of the Airlines to operate suitable schedules is dependent on their ability to gain access to airports of their choice at commercially desirable times and on acceptable terms. In some cases, access is constrained by the need for the assignment of takeoff and landing "slots" or comparable operational rights. Like other air carriers, the Airlines are subject to such constraints at slot-restricted airports in cities such as Chicago and a variety of foreign locations (e.g., Amsterdam, Incheon, Hong Kong, Shanghai and Tokyo). The availability of slots is not assured and the inability of the Airlines or their ACMI carrier customers to obtain additional slots could inhibit efforts to provide expanded services in certain international markets. The reduction in global air traffic resulting from the COVID-19 pandemic has alleviated near-term access concerns at most congested airports. Airport access issues may increase as passenger aviation recovers from the impact of the COVID-19 pandemic. In addition, nighttime flight restrictions have been imposed or proposed by Hong Kong and various airports in Europe, Canada and the U.S. These could have an adverse operational or economic impact.

Access to the New York airspace had presented an additional challenge in recent years prior to the COVID-19 pandemic. Because of congestion in the New York area, especially at John F. Kennedy International Airport ("JFK"), the FAA imposes hourly limits on JFK operations of those carriers offering scheduled services and potentially could place limits on Charter flights once traffic levels reach their pre-pandemic levels.

As a further means to address congestion, the FAA allows U.S. airports to raise landing fees to defray the costs of airfield facilities under construction or reconstruction. It is unclear whether airports may raise landing fees to recoup losses from the reduction in global air traffic due to the COVID-19 pandemic. Any landing fee increases implemented would have an impact on airlines generally.

Security. The U.S. Transportation Security Administration ("TSA") and international regulatory bodies extensively regulate aviation security through rules, regulations and security directives that are designed to prevent unauthorized access to passenger and freighter aircraft and the introduction of prohibited items including firearms and explosives onto an aircraft. Atlas and Polar currently operate pursuant to a TSA-approved risk-based security program that, we believe, adequately maintains the security of all aircraft in the fleet. We utilize the TSA, the intelligence community and the private sector as resources for our aggressive global threat-based risk-management program. There can be no assurance, however, that we will remain in compliance with existing or any additional security requirements imposed by TSA or by U.S. Congress without incurring substantial costs, which may have a material adverse effect on our operations. To mitigate any such increase, we are working closely with the Department of Homeland Security and other government agencies to ensure that a risk-based management approach is utilized to target specific "at-risk" cargo. Additionally, foreign governments and regulatory bodies (such as the European Commission) impose their own aviation security requirements and have increasingly tightened such requirements. This may have an adverse impact on our operations, especially to the extent the new requirements may necessitate redundant or costly measures or be in conflict with TSA requirements. We have successfully implemented all European Commission security programs allowing us unimpeded access to European markets.

Environmental. We are subject to various federal, state and local laws relating to the protection of the environment and health and safety matters, including the discharge of pollution, the disposal of materials and chemical wastes, the cleanup of contamination and the regulation of aircraft noise, which are administered by numerous state, local, federal and foreign agencies. For instance, the DOT and the FAA have authority under the Aviation Safety and Noise Abatement Act of 1979 and under the Airport Noise and Capacity Act of 1990 to monitor and regulate aircraft engine noise. We believe that all aircraft in our fleet materially comply with current DOT, FAA and international noise standards.

We are also subject to the regulations in the U.S., by the U.S. Environmental Protection Agency (the "EPA"), and the international jurisdictions in which we operate regarding air quality. We believe that all of our aircraft meet or exceed applicable fuel venting requirements and other air emissions standards.

Various jurisdictions, including the EU, U.S. and other international governments and bodies, have implemented or are considering measures to respond to climate change and greenhouse gas emissions.

For instance, in October 2013, the International Civil Aviation Organization ("ICAO") reached a nonbinding agreement to address climate change by developing global market-based measures to assist in achieving carbon-neutral growth. In October 2016, ICAO approved and subsequently amended a resolution to adopt a global market-based measure known as the Carbon Offsetting and Reduction Scheme for International Aviation ("CORSIA"), which is designed to offset any annual increases in total carbon emissions from international civil aviation above a baseline level determined by 2019 and 2020 emissions. Although various details regarding the implementation of CORSIA still need to be finalized and have been impacted by the COVID-19 pandemic, a pilot phase will run from 2021 to 2023. Starting in 2019, the Airlines have voluntarily begun tracking and reporting emissions in accordance with the CORSIA methodology in 2020, even though it is not yet mandatory in ICAO member countries. As a result, starting in 2024, the Airlines may need to purchase allowances to offset their share of emissions overages based on the reporting for the 2021 to 2023 compliance period. For subsequent compliance periods, a similar procedure will apply.

The EU continues to address climate change through its Emissions Trading Scheme ("ETS"). Following the end of every year, to the extent the ETS applies, each airline must tender the number of carbon emissions allowances ("Allowances") corresponding to carbon emissions generated by its covered flight activity during the year. If the airline's flight activity during the year has produced carbon emissions exceeding the number of Allowances that it has been awarded, the airline must acquire Allowances from other airlines in the open market. In recognition of ICAO's adoption of CORSIA, the ETS has been suspended with respect to flights to and from non-European countries continues through December 31, 2023. However, the ETS remains applicable to intra-European flights. Additionally, various European constituencies have begun to advocate for supplemental controls on aviation greenhouse gas emissions through additional taxation and similar measures.

In the U.S., various constituencies have continued to advocate for controls on greenhouse gas emissions. On August 15, 2016, the EPA issued a final rule finding that greenhouse gas emissions from aircraft cause or contribute to air pollution that may reasonably be anticipated to endanger public health and welfare. It is possible that these or other developments could lead to the future regulation of greenhouse gas emissions from aircraft in the U.S.

Other Regulations. Air carriers are also subject to certain provisions of the Communications Act of 1934 because of their extensive use of radio and other communication facilities and are required to obtain an aeronautical radio license from the Federal Communications Commission. Additionally, we are subject to U.S. and foreign antitrust requirements and international trade restrictions imposed by U.S. presidential determination and U.S. government agency regulation, including the Office of Foreign Assets Control of the U.S. Department of the Treasury (the "U.S. Treasury"). We endeavor to comply with such requirements at all times. We are also subject to state and local laws and regulations at locations where we operate and at airports that we serve. Our operations may become subject to additional international, U.S. federal, state and local requirements in the future.

We believe that we are in material compliance with all currently applicable laws and regulations.

Civil Reserve Air Fleet. As part of our Charter business, Atlas and Polar both participate in the U.S. Civil Reserve Air Fleet ("CRAF") Program, which permits the U.S. Department of Defense to utilize participants' aircraft during national emergencies when the need for military airlift exceeds the capability of military aircraft. Participation in the CRAF Program could adversely restrict our commercial business in times of national emergency. Under the CRAF Program, contracts with the AMC are for two-years with an option for the AMC to extend the contract for two additional two-year periods. We have made a substantial number of our aircraft available for use by the U.S. military in support of their operations and we operate such flights pursuant to cost-based contracts. Atlas bears all direct operating costs for both passenger and cargo aircraft, which include fuel, insurance, overfly, landing and ground handling expenses. The contracted charter rates (per mile) and fuel prices (per gallon) are fixed by the AMC periodically. We receive reimbursements from the AMC each month if the price of fuel paid by us to vendors for the AMC Charter flights exceeds the fixed price. If the price of fuel paid by us is less than the fixed price, then we pay the difference to the AMC.

Airlines may participate in the CRAF Program either alone or through a teaming arrangement. We are a member of the team led by FedEx Corporation ("FedEx"). We pay a commission to the FedEx team, based on the revenues we receive under our AMC contracts. The AMC buys cargo capacity on two bases: a fixed basis, which is awarded both annually and quarterly, and expansion flying, which is awarded on an as-needed basis throughout the contract term. While the fixed business is predictable, Block Hour levels for expansion flying are difficult to predict and thus are subject to fluctuation.

Future Regulation. The U.S. Congress, the DOT, the FAA, the TSA and other government agencies are currently considering, and in the future may consider, adopting new laws, regulations and policies regarding a wide variety of matters that could affect, directly or indirectly, our operations, ownership and profitability. It is impossible to predict what other matters might be considered in the future and to judge what impact, if any, the implementation of any future proposals or changes might have on our businesses.

Competition

The market for ACMI and CMI services is competitive. We believe that the most important basis for competition in this market is the efficiency and cost-effectiveness of the aircraft assets and the scale, scope and quality of the outsourced operating services provided. Atlas is the market-leading provider of ACMI and CMI services with the modern 747-8 and 777 freighter aircraft. Our primary competitors providing ACMI and CMI services for 777, 747-400, 767 and 737 freighter aircraft include the following: 21Air, LLC; Aerologic; Air Atlanta Icelandic; AirBridge Cargo Airlines; Air Transport Services Group, Inc.; Amerijet; ASL Airlines; Cargolux; Kalitta Air; Mesa Airlines; Sun Country Airlines and Western Global Airlines.

The Charter market is competitive, with a number of cargo operators that include AirBridge Cargo Airlines; Cargolux; Kalitta Air; National Air Cargo; and passenger airlines providing similar services utilizing 747-8Fs and 747-400s. We believe that we offer a superior long-haul aircraft in the 747-8F and 747-400, and we will continue to develop new opportunities, including long-term charter programs, in the Charter market for aircraft not otherwise deployed in our ACMI business.

The Dry Leasing business is also competitive with a large number of companies offering operating lease solutions globally. We believe that we have a competitive advantage as a leading lessor of freighter aircraft based on our extensive customer relationships in the airfreight market, our insights and expertise in aircraft types we operate, as well as access to capital, through our joint venture with Bain Capital, for funding the acquisition of incremental aircraft for conversion and leasing. Our primary competitors in the aircraft leasing market include GE Capital Aviation Services, Altavair Air Finance, Air Transport Services Group, Inc., BBAM Aircraft and Leasing Management and Vx Capital Partners.

Available Information

Our Annual Reports on Form 10-K, Quarterly Reports on Form 10-Q and Current Reports on Form 8-K, and all amendments to those reports, filed with or furnished to the Securities and Exchange Commission (the "SEC"), are available free of charge through our corporate internet website, www.atlasairworldwide.com, as soon as reasonably practicable after we have electronically filed such material with, or furnished it to, the SEC. In addition, the SEC maintains an Internet site that contains reports, proxy and information statements, and other information regarding issuers that file electronically with the SEC at www.sec.gov.

The information on our website is not, and shall not be deemed to be, part of this Report or incorporated into any other filings we make with the SEC.

ITEM 1A. RISK FACTORS

You should carefully consider each of the following Risk Factors and all other information in this Report. These Risk Factors are not the only ones facing us. Our operations could also be impaired by additional risks and uncertainties. If any of the following risks and uncertainties develops into actual events, our business, financial condition and results of operations could be materially and adversely affected.

RISKS RELATED TO OUR BUSINESS

Risks Related to Our Business Generally

Deterioration or disruption in the airfreight market, global economic conditions, financial markets or global supply chains, including the impact of health epidemics, could adversely affect our business, results of operations, financial condition, liquidity and ability to access capital markets.

Airfreight demand has historically been highly dependent on global economic conditions, which could be negatively impacted by changes in U.S. and foreign government trade policies, changes in economies throughout the world and limited access to certain markets, among other things. If demand for our services, Yields or lease rates deteriorate, it could have a material adverse effect on our business, results of operations and financial condition.

We also could be negatively impacted by disruptions caused by geopolitical events or health epidemics. In December 2019, COVID-19 was first reported in China and has since spread to most other regions of the world. In March 2020, it was determined to be a global pandemic by the World Health Organization. The subsequent emergence of several mutated variants of COVID-19 has compounded these disruptions. This public health crisis disrupted global manufacturing, supply chains, passenger travel and consumer spending, resulting in flight cancellations of certain cargo and passenger flights. We have incurred and expect to incur significant additional costs, including premium pay for our pilots and other operational costs for continuing to provide a safe working environment for our employees. In addition, the availability of hotels and restaurants; evolving COVID-19-related travel restrictions and health screenings; and cancellations of passenger flights by other airlines globally or airport closures have impacted and could further impact our ability to position employees to operate our aircraft. Although we have implemented various initiatives to mitigate the disruption, given the dynamic nature of these circumstances, the duration of business disruption, the extent of customer cancellations and the related financial impact cannot be reasonably estimated at this time. If we are unable to implement existing or additional initiatives to mitigate the disruption, it could materially affect our business, results of operations and financial condition.

In addition, we may face significant challenges if conditions in the financial markets deteriorate. Our business is capital intensive and growth depends on the availability of capital for new aircraft, among other things. If capital availability deteriorates, we may be unable to raise the capital necessary to finance business growth or other initiatives or to repay our debt when it matures. Our ability to access the capital markets may be restricted at a time when we would like, or need, to do so, which could have an impact on our flexibility to react to changing economic and business conditions.

We could be adversely affected if any of our existing aircraft are underutilized, if we fail to deploy or redeploy aircraft with customers at favorable rates, or if any of our aircraft are impaired. We could also be adversely affected from the loss of one or more of our aircraft for an extended period of time.

Our operating revenues depend on our ability to effectively deploy the aircraft in our fleet and maintain high utilization of our aircraft at favorable rates. If we have underutilized aircraft, we would seek to redeploy those aircraft in our other lines of business or sell them. If we are unable to successfully redeploy our existing aircraft at favorable rates or sell them on favorable terms, it could have a material adverse effect on our business, results of operations and financial condition. In addition, if one or more of our aircraft is out of service for an extended period of time, our operating revenues would decrease and we may have difficulty fulfilling our obligations under one or more of our existing contracts. The loss of revenue resulting from any such business interruption, and the cost and potentially long lead time and difficulties in sourcing a replacement aircraft, could have a material adverse effect on our business, results of operations and financial condition.

We record impairment charges on long-lived assets when events and circumstances indicate that the assets may be impaired, the undiscounted cash flows estimated to be generated by those assets are less than their carrying amount and the net book value of the assets exceeds their estimated fair value. The airfreight market and Yields can be volatile and negatively affected by excess capacity due to factors such as global economic conditions and reduced customer demand. Asset impairments or other charges related to capacity could have a material adverse effect on our business, results of operations and financial condition.

Global trade flows are typically seasonal, and our business, including our ACMI customers' business, experiences seasonal variations.

Global trade flows are typically seasonal in nature, with peak activity occurring during the retail holiday season, which generally begins in September/October and lasts through most of December. Our ACMI and CMI contracts generally have contractual utilization minimums that typically allow our customers to cancel an agreed-upon percentage of the guaranteed hours of aircraft utilization over the course of a year. Our ACMI and CMI customers often exercise those cancellation options early in the first quarter of the year, when the demand for air cargo capacity is historically low following the seasonal holiday peak in the fourth quarter of the previous year. While our revenues typically fluctuate seasonally as described above, a significant proportion of the costs associated with our business, such as debt service, aircraft rent, depreciation and facilities costs, are fixed and cannot easily be reduced to match the seasonal drop in demand. In addition, we typically incur a higher proportion of Heavy Maintenance during the first half of the year. As a result, our net operating results are typically lower in the first quarter and increase as the year progresses.

Insurance coverage may become more expensive and difficult to obtain and may not be adequate to insure all of our risks. In addition, if our Dry Lease customers have inadequate insurance coverage or fail to fulfill their indemnification obligations, it could have a material adverse effect on our business, results of operations and financial condition.

Aviation insurance premiums historically have fluctuated based on factors that include the loss history of the industry in general, and the insured carrier in particular. Adverse events involving aircraft could result in increased insurance costs and could affect the price and availability of such coverage.

We participate in an insurance pooling arrangement with DHL and its partners. This allows us to obtain aviation hull and liability, war-risk hull and cargo loss, crew, third-party liability and hull deductible coverage at reduced rates from the commercial insurance providers. If we are no longer included in this arrangement for any reason or if pool members have coverage incidents, we may incur higher insurance costs. There can be no assurance that we will be able to maintain our existing coverage on terms favorable to us or that the premiums for such coverage will not increase substantially, which could have a material adverse effect on our business, results of operations and financial condition.

Some of our aircraft are deployed in potentially dangerous locations and carry hazardous cargo incidental to the services we provide in support of our customers' activities. In addition, some areas through which our flight routes pass are subject to geopolitical instability, which increases the risk of death or injury to our passengers, employees or contractors, business interruption or a loss of, or damage to, our aircraft or its cargo. While we carry insurance against the risks inherent to our operations, which we believe are consistent with the insurance arrangements of other participants in our industry, we cannot provide assurance that we are adequately insured against all risks, including coverage for weapons of mass destruction. We do not have insurance against the loss arising from business interruption. Any injury to passengers, employees or contractors or loss/damage of aircraft/cargo incidents resulting in claims in excess of related insurance coverage could have a material adverse effect on our business, results of operations and financial condition.

Lessees are required under our Dry Leases to indemnify us for, and insure against, liabilities arising out of the use and operation of the aircraft, including third-party claims for death or injury to persons and damage to property for which we may be deemed liable. Lessees are also required to maintain public liability, property damage and all-risk hull and war-risk hull insurance on the aircraft at agreed-upon levels. If our lessees' insurance is not sufficient to cover all types of claims that may be asserted against us or if our lessees fail to fulfill their indemnification

obligations, we would be required to pay any amounts in excess of our insurance coverage, which could have a material adverse effect on our business, results of operations and financial condition.

We are party to collective bargaining agreements covering pilots of Atlas and Southern Air and a collective bargaining agreement covering our Atlas and Polar flight dispatchers. This could result in higher labor costs or result in a work interruption or stoppage.

Pilots of Atlas (who operate Atlas and Polar flights) and Southern Air and flight dispatchers of Atlas and Polar are represented by the IBT. We have a five-year CBA with our Atlas pilots, which became amendable in September 2016 and a four-year CBA with our Southern Air pilots, which became amendable in November 2016. Initial negotiations commenced in January of 2016, nine months prior to the amendable date. On February 15, 2021, the Company and IBT completed the contractually-mandated nine-month period for negotiations for a joint CBA. All remaining open issues not resolved in negotiations are to be determined in binding interest arbitration scheduled to begin in mid-March 2021. A new joint CBA could be completed during 2021 (see Note 14 to our Financial Statements for further discussion).

We also have a five-year CBA with our Atlas and Polar dispatchers, which was extended in April 2017 for an additional four years, making the CBA amendable in November 2021.

We are subject to risks of increased labor costs associated with having a partially unionized workforce, as well as a greater risk of work interruption or stoppage, which could negatively impact our business, results of operations and financial condition, including a reduction in our revenue and an increase in our operating costs. We cannot provide assurance that disputes, including disputes with certified collective bargaining representatives of our employees, will not arise in the future or will result in an agreement on terms satisfactory to us. There is no guarantee that the new joint CBA, which results from the binding interest arbitration described above, will be on terms satisfactory to us, and we expect that the labor costs arising from the new joint CBA will be materially greater than the costs under our current CBAs with Atlas pilots and Southern Air pilots.

In addition, the costs associated with resolving such disputes or binding interest arbitration could have a material adverse effect on our business, results of operations and financial condition, and any disruption in our business could negatively affect our reputation and relationship with our customers.

As a U.S. government contractor, we are subject to a number of procurement and other rules and regulations that affect our business. A violation of these rules and regulations could lead to termination or suspension of our government contracts and could prevent us from entering into contracts with government agencies in the future.

To do business with government agencies, including the AMC, we must comply with, and are affected by, many rules and regulations, including those related to the formation, administration and performance of U.S. government contracts. These rules and regulations, among other things:

- require, in some cases, procurement from small businesses;
- require disclosure of all cost and pricing data in connection with contract negotiations;
- give rise to U.S. government audit rights;
- impose accounting rules that dictate how we define certain accounts, define allowable costs and otherwise govern our right to reimbursement under certain cost-based U.S. government contracts;
- establish specific health, safety and doing-business standards; and
- restrict the use and dissemination of information classified for national security purposes and the exportation of certain products and technical data.

These rules and regulations affect how we do business with our customers and, in some instances, add costs to our business. A violation of these rules and regulations could result in the imposition of fines and penalties or the termination of our contracts. In addition, the violation of certain other generally applicable rules and regulations could result in our suspension or debarment as a government contractor.

Our financial condition may suffer if we experience unanticipated costs as a result of ongoing lawsuits and claims related to alleged pricing practices or other legal and regulatory matters.

In the Netherlands, Stichting Cartel Compensation, successor in interest to claims of various shippers, has filed suit in the district court in Amsterdam against British Airways, KLM, Martinair, Air France, Lufthansa and Singapore Airlines ("Defendants") seeking recovery for damages purportedly arising from allegedly unlawful pricing practices of such Defendants. In response, Defendants filed third-party indemnification lawsuits against Polar Air Cargo, LLC ("Old Polar"), a consolidated subsidiary of the Company, and Polar, seeking indemnification in the event the Defendants are found to be liable in the main proceedings. Another defendant, Thai Airways, filed a similar indemnification claim. Activities in the case have focused on various procedural issues, some of which are awaiting court determination. The Netherlands proceedings are likely to be affected by a decision readopted by the European Commission in March 2017, finding EU competition law violations by Defendants, among others, but not Old Polar or Polar.

If Old Polar, Polar or the Company were to incur an unfavorable outcome in the litigation described above or in similar litigation, it could have a material adverse effect on our business, results of operations and financial condition.

In addition to the litigation described above, we are subject to a number of Brazilian customs claims, as well as other claims, lawsuits and pending actions which we consider to be routine and incidental to our business (see Note 14 to our Financial Statements). If we were to receive an adverse ruling or decision on any such claims, it could have an adverse effect on our business, results of operations and financial condition.

Fuel availability and price volatility could adversely affect our business and operations.

The price of aircraft fuel is unpredictable and can be volatile. Our exposure to fluctuations in fuel price is limited to the commercial portion of our Charter business only, and while this risk is partially mitigated by using indexed fuel price adjustments for certain commercial charter contracts, it has not been completely eliminated. Our ACMI and CMI contracts require our customers to pay for aircraft fuel. Regardless, if fuel costs increase significantly, our customers may reduce the volume and frequency of cargo shipments or find less costly alternatives for cargo delivery, such as land and sea carriers. Such actions could have a material adverse effect on our business, results of operations and financial condition.

In the past, we have not experienced significant difficulties with respect to fuel availability. Although we do not currently anticipate a significant reduction in the availability of aircraft fuel, a number of factors, such as geopolitical uncertainties in oil-producing nations and shortages of and disruptions to refining capacity, make accurate predictions unreliable. Any inability to obtain aircraft fuel at competitive prices could have a material adverse effect on our business, results of operations and financial condition.

We rely on third parties to provide certain essential services. If these service providers do not deliver the high level of service and support required in our business at commercially reasonable terms, it could have a material adverse effect on our business, results of operations and financial condition.

We rely on third parties to provide certain essential services on our behalf, including maintenance, ground handling and flight attendants. In certain locations, there may be very few sources, or sometimes only a single source, of supply for these services. If we are unable to effectively manage these third parties, they may provide inadequate levels of support or charge commercially unreasonable amounts for their services, which could harm our customer relationships and ability to remain competitive. Any material problems with the quality, timeliness and cost of our contracted services, or an unexpected termination of those services, could have a material adverse effect on our business, results of operations and financial condition.

We could be adversely affected by a significant data breach or disruption of our information technology systems.

We are heavily and increasingly dependent on technology to operate our business. Our information technology systems or those of third parties on which we rely, as well as our business more broadly, could be

disrupted due to various events, some of which are beyond our control, including natural disasters, power failures, terrorist attacks, equipment failures, software failures, computer viruses, security breaches and cyber attacks. In addition, there are numerous and evolving risks to cybersecurity and privacy, including criminal hackers, hacktivists, state-sponsored intrusions, industrial espionage, employee malfeasance and human or technological error. A significant disruption could result in a range of potentially material negative consequences for us, including unauthorized access to, disclosure, modification, misuse, loss or destruction of company systems or data; theft of sensitive, regulated or confidential data, intellectual property; the loss of functionality of critical systems through ransomware, denial of service or other attacks; and business delays, service or system disruptions, damage to equipment and injury to persons or property.

We have taken numerous steps to implement business resiliency and cybersecurity, as well as, obtained cyber business interruption insurance to help reduce the risk and impact of some of the potential disruptions discussed above. There can be no assurance, however, that the measures we have taken are adequate to prevent or remedy disruptions or failures of our systems.

A cybersecurity incident could also impact our brand, harm our reputation and adversely impact our relationships with our customers, employees and stockholders. In addition, a failure of certain of our vital systems could limit our ability to operate our flights for an extended period of time. Failure to appropriately address these issues could have a material adverse effect on our business, results of operations and financial condition.

We have contractual obligations, including progress payments, associated with our order of four 747-8F aircraft. If we are unable to make the required progress payments or obtain financing for these aircraft, it could have a material adverse effect on our business, results of operations and financial condition.

In January 2021, we placed an order for four new 747-8F aircraft with Boeing. We are required to pay predelivery deposits to Boeing for these aircraft. We expect to finance these aircraft through secured debt financing. If we are unable to make the required progress payments to Boeing or secure financing on acceptable terms, we may be required to incur financing costs that are substantially higher than what we currently anticipate, which could have a material adverse effect on our business, results of operations and financial condition.

Our agreements with the U.S. Treasury under a payroll support program contain certain requirements and restrictions. If we are unable to comply with these requirements and restrictions, it could have a material adverse effect on our business, results of operations and financial condition.

In connection with agreements entered into with the U.S. Treasury (the "PSP Agreement"), with respect to payroll support funding (the "Payroll Support Program") available to cargo air carriers under the Coronavirus Aid, Relief, and Economic Security Act (the "CARES Act"), we are required to comply with the relevant requirements of the CARES Act. These requirements include that funds provided pursuant to the PSP Agreement be used exclusively for the payment of certain employee wages, salaries and benefits of Atlas and Southern Air (the "PSP Recipients"). The Payroll Support Program subjects the PSP Recipients and certain of their affiliates to a number of restrictions, including prohibitions of repurchasing shares in the open market of, or making dividend payments with respect to, our common stock through September 30, 2021, as well as certain limitations on executive compensation until March 24, 2022. Under the PSP Agreement, we must also maintain certain internal controls and records relating to the payroll support funding and we are subject to additional reporting obligations. If we do not comply with the requirements and restrictions within the Payroll Support Program, the U.S. Treasury could require repayment of amounts previously provided to us, among other actions, which could have a material adverse effect on our business, results of operations and financial condition.

Our ability to utilize net operating loss carryforwards for U.S. income tax purposes may be limited. In addition, we operate in multiple jurisdictions and may become subject to a wide range of income and other taxes.

As of December 31, 2020, we had \$1.8 billion of federal net operating loss carryforwards ("NOLs") for U.S. income tax purposes, net of unrecognized tax benefits and valuation allowance, most of which will expire through 2037, if not utilized. Section 382 of the Internal Revenue Code ("Section 382") imposes an annual limitation on the amount of a corporation's U.S. federal taxable income that can be offset by NOLs if it experiences an "ownership change," as defined by Section 382. We experienced ownership changes, as defined by Section 382, in 2004 and

2009. In addition, the acquisition of Southern Air in 2016 constituted an ownership change for that entity. Accordingly, the use of our NOLs generated prior to these ownership changes is subject to an annual limitation. If certain changes in our ownership occur prospectively, there could be additional annual limitations on the amount of utilizable NOLs, which could have a material adverse effect on our business, results of operations and financial condition.

We operate in multiple jurisdictions and may become subject to a wide range of income and other taxes. If our operations become subject to significant income and other taxes, this could have a material adverse effect on our business, results of operations and financial condition. In addition, certain of our companies participate in an aircraft leasing incentive program in Singapore and qualify for a related concessionary income tax rate. If these companies do not remain in the program or the related concessionary rate increases in the future, we could be subject to additional Singapore income tax, which could have a material adverse effect on our business, results of operations and financial condition.

Risks Related to Our ACMI Business

We depend on a limited number of significant customers for our ACMI business and the loss of one or more of such customers could materially adversely affect our business, results of operations and financial condition.

Our ACMI business depends on a limited number of customers. We typically enter into long-term ACMI and CMI contracts with our customers. The terms of our existing contracts are generally scheduled to expire on a staggered basis. There is a risk that any one of our significant ACMI or CMI customers may not renew their contracts with us on favorable terms or at all, perhaps due to reasons beyond our control. For example, certain of our airline ACMI customers may not renew their ACMI contracts with us because they decide to exit the dedicated cargo business or as they take delivery of new aircraft in their own fleet. Select customers have the opportunity to terminate their long-term agreements in advance of the expiration date, following notice to allow for remarketing of the aircraft.

Entering into ACMI and CMI contracts with new customers sometimes requires a long sales cycle, and as a result, if our contracts are not renewed, and there is a resulting delay in entering into new contracts, it could have a material adverse effect on our business, results of operations and financial condition.

Our agreements with several ACMI and CMI customers require us to meet certain performance targets, including certain departure/arrival reliability standards. Failure to meet these performance targets could adversely affect our business and financial results.

Our ability to derive the expected economic benefits from our transactions with certain ACMI and CMI customers depends substantially on our ability to successfully meet strict performance standards and deadlines for aircraft and ground operations. If we do not meet these requirements, we may not be able to achieve the projected revenues and profitability from these contracts, and we could be exposed to certain remedies, including termination of the agreements with Amazon and the BSA with DHL in the most extreme of circumstances, as described below.

Risks Related to the Agreements with Amazon

Our agreements with Amazon confer certain termination rights which, if exercised or triggered, may result in our inability to realize the full benefits of the agreements.

The agreements give Amazon the option to terminate in certain circumstances and upon the occurrence of certain events of default, including a change of control or our failure to meet certain performance requirements. In particular, Amazon will have the right to terminate without cause the agreement providing for CMI operations upon providing us at least 180 days' prior written notice of termination.

Upon termination, Amazon will generally, subject to certain exceptions, retain the warrants that have vested prior to the time of termination and, depending on the circumstances giving rise to the termination, may have the

right to accelerated vesting of the remaining warrants upon a change of control of our company. Upon termination, Amazon or we may also have the right to receive a termination fee from the other party depending on the circumstances giving rise to the right of termination.

If Amazon exercises any of these termination rights, it could have a material adverse effect on our business, results of operations and financial condition.

Our future earnings and earnings per share, as reported under generally accepted accounting principles, could be adversely impacted by the warrants granted to Amazon.

The warrants granted to Amazon increase the number of diluted shares reported, which has a negative effect on our fully diluted earnings per share. Further, a portion of the warrants is presented as a liability in our consolidated balance sheets and is subject to fair value measurement adjustments during the periods that it is outstanding. Accordingly, future fluctuations in the fair value of the warrants could have a material adverse effect on our results of operations.

If Amazon exercises its right to acquire additional shares of our common stock pursuant to the warrants, it will dilute the ownership interests of our then-existing stockholders and could adversely affect the market price of our common stock.

If Amazon exercises its right to additional acquire shares of our common stock pursuant to the warrants, it will dilute the ownership interests of our then-existing stockholders. In addition, any sales in the public market of any common stock issuable upon the exercise of the warrants by Amazon could adversely affect prevailing market prices of our common stock.

If Amazon exercises its right to acquire additional shares of our common stock pursuant to the warrants, Amazon may become a significant stockholder and may be entitled to appoint a director to our board of directors.

The warrants issued by us to Amazon granted Amazon the right to purchase, in the aggregate, up to 39.9%, as of the date of the agreements, of our common stock on a post-issuance basis. If the warrants granted to Amazon are exercised, Amazon may become a significant stockholder of our company. We have entered into a stockholders agreement with Amazon, pursuant to which Amazon's ability to vote in its discretion will generally be capped at 14.9% with the remainder to be voted in accordance with our board of directors' recommendation. In addition, under the stockholders agreement, Amazon will be entitled to appoint one director to our board of directors when Amazon owns 10% or more of our common stock. Until such time, Amazon is entitled to designate a non-voting observer to our board of directors.

Risk Related to the BSA with DHL

Our agreements with DHL confer certain termination rights to them which, if exercised or triggered, may result in our inability to realize the full benefits of the BSA with DHL.

The BSA gives DHL the option to terminate the agreements for convenience by giving us a one-year notice on or before October 27, 2022, which would be effective on October 27, 2023. Further, DHL has a right to terminate the BSA for cause following a specified management resolution process if we default on our performance or we are unable to perform for reasons beyond our control. If DHL exercises any of these termination rights, it could have a material adverse effect on our business, results of operations and financial condition.

Risks Related to Our Charter Business

We derive a significant portion of our revenues from the AMC, and a substantial portion of these revenues have been generated pursuant to expansion flying, as opposed to fixed contract arrangements with the AMC. Revenues from the AMC may decline over time.

As a percentage of our total operating revenue, revenue derived from the AMC was approximately 15.9% in 2020, 24.6% in 2019 and 23.7% in 2018. Historically, the revenues derived from expansion (or ad-hoc) flights for the AMC significantly exceeded the value of the fixed flight component of our AMC contract.

Revenues from the AMC are derived from two-year contracts with an option for the AMC to extend the contract for two additional two-year periods. Changes in national and international political priorities can significantly affect the volume of business from the AMC. Any decrease in U.S. military activity could reduce revenue from the AMC. In addition, our share of the total business from the AMC depends on several factors, including the total fleet size we commit to the CRAF program and the total number of aircraft deployed by our teaming arrangement partners and competitors in the program.

The AMC also holds all carriers to certain on-time performance requirements as a percentage of flights flown and, as a result of AMC demand volatility, it has become more difficult to comply with those requirements. To the extent that we fail to meet those performance requirements or if we fail to pass biennial AMC audits, revenues from our business with the AMC could decline through a suspension or termination of our AMC contract. Our revenues could also decline due to a reduction in the revenue rate we are paid by the AMC, a greater reliance by the AMC on its own fleet or a reduction in our allocation of AMC flying. Any reduction in our AMC flying could also negatively impact our Charter revenue from commercial customers for trips related to one-way AMC missions. We expect revenues and profitability from our business with the AMC to continue to change as the U.S. military continues to move troops and cargo to and from areas of conflict around the world. If we are unable to effectively deploy any resultant capacity during periods of reduced flying, it could have a material adverse effect on our business, results of operations and financial condition.

Our business with the AMC is sensitive to teaming arrangements that affect our relative share of AMC flying and the associated revenue. If one of our team members reduces its commitments or withdraws from the program, or if other carriers on other teams commit additional aircraft, our share of AMC flying may decline. In addition, any changes made to the commissions that we pay or receive for AMC flying or changes to the contracting mechanism could impact the revenues or profitability of this business.

Each year, the AMC allocates its air capacity requirements to different teams of participating airlines based on a mobilization value point system that is determined by the amount and types of aircraft that each team of airlines pledges to the program. We participate in the program through a teaming arrangement with other airlines, led by FedEx. Our team is one of two major teams participating in the program during our current contract year. Several factors could adversely affect the amount of AMC flying that is allocated to us, including:

- changes in the contracting mechanism;
- the formation of new competing teaming arrangements;
- the withdrawal of any of our team's current partners, especially FedEx;
- a reduction of the number of aircraft pledged by us or other members of our team; or
- increased participation of other carriers on other teams.

Any changes that would result in a reduction in our share of, or profitability from, AMC flying could have a material adverse effect on our business, results of operations and financial condition.

Risk Related to Our Dry Leasing Business

Any default by our Dry Lease customers, including (but not limited to) failure to make timely payments, failure to maintain insurance or failure to properly maintain our aircraft, could adversely affect our financial results.

Our Dry Leasing business depends on the ability of our customers to satisfy their obligations under our leases, which may be affected by factors outside our control, including but not limited to: supply and demand of aircraft; competition; economic conditions; the price and availability of aircraft fuel; government regulations; the availability and cost of financing; failure to maintain insurance; and their overall financial condition and cash flow. Any default by our customers can result in reduced cash flow, termination of the lease and repossession of the related aircraft, any of which could have a material adverse effect on our business, results of operations and financial condition.

Dry Leasing customers are primarily responsible for maintaining our aircraft. Although we require many of our customers to pay us amounts for supplemental maintenance, failure of a customer to perform required maintenance during the lease term could result in higher maintenance costs, a decrease in the value of our aircraft, the inability to re-lease aircraft at favorable rates, if at all, or impairment charges, which could have a material adverse effect on our business, results of operations and financial condition.

We may fail to realize the anticipated strategic and financial benefits of our Dry Leasing joint venture with Bain Capital.

Realization of the anticipated benefits from our Dry Leasing joint venture with Bain Capital is subject to a number of challenges and uncertainties, including: realization of satisfactory returns on investment, having investment goals that are consistent with our partner, partners each funding their share of required capital contributions and reaching agreement to hold and sell aircraft. If we fail to realize the expected benefits, it could have a material adverse effect on our business, results of operations and financial condition.

RISKS RELATED TO OUR INDUSTRY

The market for air cargo services is competitive and if we are unable to compete effectively, we may lose current customers or fail to attract new customers. We could also be adversely affected if a large number of long-haul freighter aircraft or freighter aircraft of different equipment types are introduced into the market.

Each of the markets in which we participate is competitive and fragmented. We offer a broad range of aviation services and our competitors vary by geographic market and type of service. Competition in the air cargo and transportation market is influenced by several key factors, including quality, price and availability of assets and services. Regulatory requirements to operate in the U.S. domestic air cargo market have been reduced, facilitating the entry into domestic markets by foreign air cargo companies. If we were to lose any major customers or fail to attract customers, it could have a material adverse effect on our business, results of operations and financial condition.

Additionally, an increase in the number of aircraft in the freight market could cause Yields and rates to fall or could negatively affect our customer base. If either circumstance were to occur, our business, results of operations and financial condition could be materially and adversely affected.

We are subject to extensive governmental laws and regulations and failure to comply with these laws and regulations in the U.S. and abroad, or the adoption of any new laws, policies or regulations or changes to such regulations, may have an adverse effect on our business.

Our operations and our customers' operations are subject to complex aviation and transportation laws and regulations, including Title 49 of the U.S. Code, under which the DOT and the FAA exercise regulatory authority over air carriers. In addition, our business activities and our customers' business activities fall within the jurisdiction of various other federal, state, local and foreign authorities, including the U.S. Department of Defense, the TSA, U.S. Customs and Border Protection, the U.S. Treasury Department's Office of Foreign Assets Control

and the U.S. EPA and similar state agencies. In addition, other jurisdictions in which we operate have similar regulatory regimes to which we are subjected. These laws and regulations may require us to maintain and comply with the terms of a wide variety of certificates, permits, licenses, noise abatement standards, maintenance and other requirements and our failure to do so could result in substantial fines or other sanctions. These U.S. and foreign aviation regulatory agencies have the authority to modify, amend, suspend or revoke the authority and licenses issued to us for failure to comply with provisions of law or applicable regulations and may impose civil or criminal penalties for violations of applicable rules and regulations. Such fines, sanctions or penalties, if imposed, could have a material adverse effect on our mode of conducting business, results of operations and financial condition. There can also be no assurance that laws and regulations will not be changed in ways that will decrease demand for our services or subject us to escalating costs. In addition, U.S. and foreign governmental authorities may adopt, amend or interpret accounting standards, tax laws, regulations or treaties that could require us to take additional and potentially costly compliance steps or result in our inability to operate some of our aircraft in certain countries, which could have a material adverse effect on our business, results of operations and financial condition.

International aviation is increasingly subject to requirements imposed or proposed by foreign governments. This is especially true in the areas of transportation security, aircraft noise and emissions control, and greenhouse gas emissions. These may be duplicative of, or incompatible with U.S. government requirements, resulting in increased compliance efforts and expense.

Foreign governments also place temporal and other restrictions on the ability of their own airlines to use aircraft operated by other airlines. For example, the European Aviation Safety Agency ("EASA") requires that the aircraft capacity secured from and operated by non-EU airlines meet internationally set standards and additional EASA requirements. These and other similar regulatory developments could have a material adverse effect on our business, results of operations and financial condition.

Initiatives to address global climate change may adversely affect our business and increase our costs.

To address climate change, governments have implemented and continue to pursue various means to reduce aviation-related greenhouse gas emissions. Compliance with these or other measures that are ultimately adopted could result in substantial costs for us. For instance, in October 2013, the ICAO reached a nonbinding agreement to develop global market-based measures to assist in achieving carbon-neutral growth. In October 2016, the ICAO approved and subsequently amended the CORSIA, which is designed to offset any annual increases in total carbon emissions from international civil aviation above a baseline level determined by 2019 and 2020 emissions. Although various details regarding the implementation of CORSIA still need to be finalized and have been impacted by the COVID-19 pandemic, a pilot phase will run from 2021 to 2023. Starting in 2019, the Airlines have voluntarily begun tracking and reporting emissions in accordance with the CORSIA methodology, even though it is not yet mandatory in ICAO member countries. As a result, starting in 2024, the Airlines may need to purchase allowances to offset their share of emissions overages based on the reporting for the 2021 to 2023 compliance period. For subsequent compliance periods, a similar procedure will apply.

Additionally, the EU continues to pursue a parallel track to address climate change through the EU ETS. Following the end of every year, to the extent the ETS applies, each airline must tender the number of Allowances corresponding to carbon emissions generated by its covered flight activity during the year. If the airline's flight activity during the year has produced carbon emissions exceeding the number of carbon emissions allowances that it has been awarded, the airline must acquire additional allowances from other airlines in the open market. In recognition of ICAO's adoption of CORSIA, the ETS has been suspended with respect to flights to and from non-European countries through December 31, 2023. However, the ETS remains applicable to intra-European flights. Additionally, various European constituencies have begun to advocate for supplemental controls on aviation greenhouse gas emissions through additional taxation and similar measures.

In the U.S., various constituencies have continued to advocate for controls on greenhouse gas emissions. On August 15, 2016, the EPA issued a final rule finding that greenhouse gas emissions from aircraft cause or contribute to air pollution that may reasonably be anticipated to endanger public health and welfare. It is possible that these or other developments could lead to the future regulation of greenhouse gas emissions from aircraft in the U.S.

It is possible that these or similar climate change measures will be imposed in a manner adversely affecting airlines. The costs of complying with potential new environmental laws, regulations or taxes could have a material adverse effect on our business, results of operations and financial condition.

The airline industry is subject to numerous security regulations and rules that increase our costs. Imposition of more stringent regulations and rules than those that currently exist could materially increase our costs.

The TSA has increased security requirements over the past several years in response to possible increased levels of terrorist activity, and has adopted comprehensive regulations governing air cargo transportation, including all-cargo services, in such areas as cargo screening and security clearances for individuals with access to cargo. Additional measures, including a requirement to screen cargo, have been proposed, which, if adopted, may have an adverse impact on our ability to efficiently process cargo and would increase our costs and those of our customers. The cost of compliance with increasingly stringent regulations could have a material adverse effect on our business, results of operations and financial condition.

If we are unable to attract and retain qualified pilots, it could have an adverse effect on our ability to maintain or expand our business operations.

In 2013, as earlier directed in Public Law 111-216, the FAA issued a final rule increasing the stringency of pilot and cockpit crew qualification and training requirements. As a result of that rule, all airline pilots, including new hires, must have a minimum of 1,500 hours of operational experience. These regulatory changes and other factors, including reductions in the number of military pilots being trained by the U.S. armed forces, have led to increased demand for pilots. If we are unable to hire, train and retain qualified pilots, it could have an adverse effect on our ability to maintain or expand our business operations.

RISKS RELATED TO OUR LEASE AND DEBT OBLIGATIONS

Our substantial lease and debt obligations, including aircraft leases and other obligations, could impair our financial condition and adversely affect our ability to raise additional capital to fund our aircraft purchases, operations or other capital requirements, all of which could limit our financial resources and ability to compete, and may make us vulnerable to adverse economic events.

As of December 31, 2020, we had total debt obligations of approximately \$2.4 billion and total aircraft operating leases and other lease obligations of \$0.5 billion. We cannot provide assurance that we will be able to obtain future financing arrangements or on terms attractive to us. Our outstanding financial obligations could have negative consequences, including:

- making it more difficult to satisfy our debt and lease obligations;
- requiring us to dedicate a substantial portion of our cash flows from operations for interest, principal
 and lease payments and reducing our ability to use our cash flows to fund working capital and other
 general corporate requirements;
- increasing our vulnerability to general adverse economic and industry conditions; and
- limiting our flexibility in planning for, or reacting to, changes in our business and in our industry.

Our ability to service our debt and meet our lease and other obligations as they come due is dependent on our future financial and operating performance, as well as our continued access to the capital markets. All such matters are subject to various factors, including factors beyond our control, such as changes in global and regional economic conditions, changes in our industry, changes in interest or currency exchange rates, the price and availability of aircraft fuel and other costs, including labor and insurance. Accordingly, we cannot provide assurance that we will be able to meet our debt service, lease and other obligations as they become due and our business, results of operations and financial condition could be adversely affected under these circumstances.

Certain of our debt and lease obligations contain a number of restrictive covenants. In addition, many of our debt and lease obligations have cross-default and cross-acceleration provisions.

Restrictive covenants in certain of our debt and lease obligations, under certain circumstances, could impact our ability to:

- borrow under certain financing arrangements;
- consolidate or merge with or into other companies or sell substantially all our assets;
- expand significantly into lines of businesses beyond existing business activities or those which are cargo-related or aviation-related and similar businesses; or
- modify the terms of debt or lease financing arrangements.

In certain circumstances, a covenant default under one of our debt instruments could cause us to be in default of other obligations as well. Any unremedied defaults could lead to an acceleration of the amounts owed and potentially could cause us to lose possession or control of certain aircraft, either of which could have a material adverse effect on our business, results of operations and financial condition.

We may not have the ability to raise the funds necessary to settle conversions of our convertible notes or to repurchase the convertible notes upon either a fundamental change or a make-whole fundamental change, and our future debt may contain limitations on our ability to pay cash upon conversion or repurchase of the convertible notes.

We issued convertible senior notes in May 2017 and June 2015 (the "Convertible Notes"), which contain conditional conversion features that allow the holders of the Convertible Notes the option to convert if certain trading conditions are met or upon the occurrence of specified corporate events. In the event a conditional conversion feature of the Convertible Notes is triggered, holders of Convertible Notes will be entitled to convert the Convertible Notes at any time during specified periods at their option. If one or more holders elect to convert their Convertible Notes, unless we elect to satisfy our conversion obligation by delivering solely shares of our common stock, we would be required to settle a portion or all of our conversion obligation through the payment of cash, which could adversely affect our liquidity. In addition, even if holders do not elect to convert their Convertible Notes, we could be required under applicable accounting rules to reclassify all or a portion of the outstanding principal of the Convertible Notes as current on the balance sheet instead of as noncurrent, which could result in a material reduction of our net working capital.

The holders of the Convertible Notes also may require us to repurchase their Convertible Notes upon the occurrence of a fundamental change (as defined in the indenture governing the Convertible Notes) at a price equal to 100% of the principal amount of the Convertible Notes to be repurchased, plus accrued and unpaid interest, if any. However, we may not have enough available cash to fund these obligations or be able to obtain financing on favorable terms, or at all, at the time we are required to make repurchases of Convertible Notes surrendered or Convertible Notes being converted. Our failure to repurchase Convertible Notes at a time when the repurchase is required by the applicable indenture or to pay any cash payable on future conversions of the Convertible Notes as required by the applicable indenture would constitute a default under such indenture, which could result in acceleration of the principal amount of the notes and additional funding obligations by us.

In addition, if a make-whole fundamental change (as defined in the applicable indenture), including specified corporate transactions, occurs prior to the maturity date, under certain circumstances, it would increase the conversion rate. The increase in the conversion rate would be determined based on the date on which the specified corporate transaction becomes effective and the price paid (or deemed to be paid) per share of our common stock in such transaction, but in no event would increase to greater than 16.3713 shares of our common stock for our convertible notes issued in 2017 and 13.5036 shares of common stock for our convertible notes issued in 2015 per \$1,000 of principal, subject to adjustment in the same manner as the conversion rates. The increase in the conversion rate for Convertible Notes converted in connection with a make-whole fundamental change may result in us having to pay out additional cash in respect of the Convertible Notes upon conversion, or result in additional dilution to our shareholders if the conversion is settled, at our election, in shares of our common stock.

The Convertible Note hedge and warrant transactions may affect the value of our common stock.

In connection with the Convertible Notes offerings, we entered into Convertible Note hedge transactions with option counterparties. The Convertible Note hedge transactions are expected generally to reduce the potential dilution to our common stock upon any conversion of notes or offset any cash payments we are required to make in excess of the principal amount of converted notes, as the case may be. We also entered into warrant transactions with the option counterparties. However, the warrant transactions could separately have a dilutive effect on our earnings per share to the extent that the market price per share of our common stock exceeds the applicable strike prices of the warrants. Accordingly, when the Convertible Note hedge transactions and the warrant transactions are taken together, the extent to which the Convertible Note hedge transactions reduce the potential dilution to our common stock (or the cash payments in excess of the principal amount of the notes) upon conversion of the notes is effectively capped by the warrant transactions at the strike price of the warrants.

The option counterparties or their respective affiliates may modify their hedge positions by entering into or unwinding various hedging transactions, including (without limitation) derivatives, with respect to our common stock or purchasing or selling our common stock or other securities of ours in secondary market transactions prior to the maturity of the notes (and are likely to do so during any observation period related to a conversion of notes). This activity could cause or avoid an increase or a decrease in the market price of our common stock.

RISKS RELATED TO OWNERSHIP OF OUR COMMON STOCK

U.S. citizenship requirements may limit common stock voting rights.

Under U.S. federal law and DOT requirements, we must be owned and actually controlled by "citizens of the United States," a statutorily defined term requiring, among other things, that not more than 25% of our issued and outstanding voting stock be owned and controlled, directly or indirectly, by non-U.S. citizens. The DOT periodically conducts airline citizenship reviews and, if it finds that this requirement is not met, may require adjustment of the voting rights of the airline's issued shares.

As one means to effect compliance, our certificate of incorporation and by-laws provide that the failure of non-U.S. citizens to register their shares on a separate stock record, which we refer to as the "Foreign Stock Record," results in a suspension of their voting rights. Our by-laws further limit the number of shares of our capital stock that may be registered on the Foreign Stock Record to 25% of our issued and outstanding shares. Registration on the Foreign Stock Record is made in chronological order based on the date we receive a written request for registration. As a result, if a non-U.S. citizen acquires shares of our common stock and does not or is not able to register those shares on our Foreign Stock Record, they may lose their ability to vote those shares.

Provisions in our restated certificate of incorporation and by-laws and Delaware law, and our issuance of warrants to Amazon, might discourage, delay or prevent a change in control of AAWW and, therefore, depress the trading price of our common stock.

Provisions of our restated certificate of incorporation, by-laws and Delaware law may render more difficult or discourage any attempt to acquire our company, even if such acquisition may be believed to be favorable to the interests of our stockholders. These provisions may also discourage bids for our common stock at a premium over market price or adversely affect the market price of our common stock. In addition, the vesting of warrants issued by us to Amazon will generally, subject to certain exceptions, be accelerated upon a change of control of our company, which may discourage attempts to acquire our company.

Our common stock share price is subject to fluctuations in value.

The trading price of our common shares is subject to material fluctuations in response to a variety of factors, including quarterly variations in our operating results, conditions of the airfreight market and global economic conditions or other events and factors that are beyond our control.

In the past, following periods of significant volatility in the overall market and in the market price of a company's securities, securities class action litigation has been instituted against these companies in some circumstances. If this type of litigation were instituted against us following a period of volatility in the market price for our common stock, it could result in substantial costs and a diversion of our management's attention and resources, which could have a material adverse effect on our business, results of operations and financial condition.

ITEM 1B. UNRESOLVED STAFF COMMENTS

None.

ITEM 2. PROPERTIES

Aircraft

The following tables provide information about AAWW's aircraft and customer-provided aircraft:

AAWW Aircraft

The following table summarizes AAWW's aircraft as of December 31, 2020:

Command and Atmona64 True	Configuration	O d*	T	T-4-1***	Average
Segment and Aircraft Type	Configuration	Owned*	Leased**	Total***	Age Years
ACMI and Charter Segments					
747-8F	Freighter	10	-	10	8.1
747-400	Freighter	8	18	26	20.6
747-400BCF	Converted Freighter	3	1	4	27.4
747-400	Passenger	5	-	5	24.7
767-300ER	Passenger	5	-	5	27.5
767-300ER	Converted Freighter	3	-	3	27.7
777-200LRF	Freighter		1	1	11.8
Total		34	20	54	20.1
Dry Leasing Segment					
777-200LRF	Freighter	7	-	7	9.3
767-300ERF	Converted Freighter	21	-	21	24.9
737-300	Freighter	1		1	28.1
Total		29	_	29	21.2
Total Fleet		63	20	83	20.5

^{*} See Note 9 to our Financial Statements for a description of our financing facilities.

Lease expirations for our leased aircraft included in the above tables range from May 2021 to June 2032.

Customer-provided Aircraft for CMI Service

The following table summarizes customer-provided aircraft as of December 31, 2020:

Aircraft Type	Configuration	Provided by	Total
777-200	Freighter	DHL	6
747-400	Freighter	NCA*	5
747-400	Dreamlifter	Boeing**	4
767-300	Freighter	DHL	2
767-200	Freighter	DHL	7
737-800	Freighter	Amazon	8
Total			32

^{*} Aircraft owned by Nippon Cargo Airlines Co., Ltd. ("NCA")

^{**} See Note 10 to our Financial Statements for a description of our lease obligations.

^{***} Does not include two 747-400 passenger aircraft not yet placed in service.

^{**} Aircraft owned by Boeing

Ground Facilities

Our principal office is located in Purchase, New York, where we lease approximately 120,000 square feet of office space under a long-term lease, which expires in 2027. This office includes both operational and administrative support functions. We also lease approximately 44,000 square feet of office space in Florence, Kentucky for operational support functions which expires in 2021 and approximately 16,600 square feet of office space in Hong Kong for sales and administrative support which expires in 2025. In October 2019, we entered into a long-term lease for a building with approximately 100,000 square feet of office space in Erlanger, Kentucky for operational support functions commencing in the first half of 2021. This property is replacing the office space in Florence, Kentucky when that lease expires. In addition, we lease a variety of smaller offices and ramp space at various airport and regional locations generally on a short-term basis.

ITEM 3. LEGAL PROCEEDINGS

The information required in response to this Item is set forth in Note 14 to our Financial Statements, and such information is incorporated herein by reference. Such description contains all of the information required with respect hereto.

ITEM 4. MINE SAFETY DISCLOSURES

Not applicable.

INFORMATION ABOUT OUR EXECUTIVE OFFICERS

John W. Dietrich. Mr. Dietrich, age 56, has been our President and Chief Executive Officer and a member of our Board of Directors since January 2020. Prior to January 2020, he served as our President and Chief Operating Officer from July 2019 and our Executive Vice President and Chief Operating Officer from September 2006. In addition, he was President and Chief Operating Officer of Atlas Air, Inc. from October 2014 to December 2019. During the period from March 2003 to September 2006, Mr. Dietrich held a number of senior executive positions in the Company, including Senior Vice President, General Counsel, Chief Human Resources Officer, Corporate Secretary and head of the IT and Corporate Communications functions. Mr. Dietrich joined Atlas in 1999 as Associate General Counsel. Prior to joining us, he was a litigation attorney at United Airlines from 1992 to 1999, where he provided legal counsel to all levels of management, particularly on employment and commercial litigation issues. He also serves as Chairman of the National Defense Transportation Association and a director of the National Air Carrier Association. Mr. Dietrich earned a Bachelor's of Science degree from Southern Illinois University and received his Juris Doctorate, cum laude, from the University of Illinois at Chicago John Marshall Law School. He is a member of the New York, Illinois and Colorado Bars.

James Forbes. Mr. Forbes, age 63, has been our Executive Vice President and Chief Operating Officer since January 2020. He also serves as Executive Vice president and Chief Operating Officer of Atlas Air, Inc. and Southern Air, Inc. Prior to January 2020, he was Senior Vice President and Chief Operating Officer of Southern Air, Inc. since April 2016. Mr. Forbes has over 40 years of aviation operating experience, including more than 20 years with the Company. He joined us in 1997 as Senior Director of Ground Operations, where he helped construct the global infrastructure upon which we have grown. He became Vice President, Worldwide Ground Operations in 2001, overseeing station operations for all of Atlas Air, Inc. and Polar Air Cargo, Inc. In 2008, Mr. Forbes was named Senior Vice President for System Performance and Quality for Polar, where he led the transformation of an all-cargo network into a leading on-time express operation that supports DHL's worldwide air network. He held that position until April 2016, when he was promoted to lead Southern Air operations.

Adam R. Kokas. Mr. Kokas, age 49, has been our General Counsel and Secretary since October 2006, and Executive Vice President since January 2014. Mr. Kokas is responsible for directing all of the Company's legal and regulatory affairs, as well as overseeing compliance, government affairs and public policy matters. In November 2007, Mr. Kokas assumed responsibility for the Company's Human Resources Department. He served as our Chief Human Resources Officer until March 2018. Mr. Kokas joined us from Ropes & Gray LLP, where he was a partner in their Corporate Department, focusing on general corporate, securities, transactions and business law matters. While at Ropes & Gray, Mr. Kokas represented us in a variety of matters, including corporate finance and merger

and acquisition transactions, corporate governance matters, securities matters, and other general corporate issues. Mr. Kokas also serves as a Vice Chair of the International Air Transport Association's Legal Advisory Council and is a member of the board of directors, and Audit and Finance Committee of the Society of Corporate Governance. He also served as the Chairman of the Board of the Cargo Airlines Association from 2011 to 2019. Mr. Kokas earned a Bachelor of Arts degree from Rutgers University and is a cum laude graduate of the Boston University School of Law, where he was an Edward M. Hennessey scholar. Mr. Kokas is a member of the New York and New Jersey Bars.

Michael T. Steen. Mr. Steen, age 54, has been Executive Vice President and Chief Commercial Officer since November 2010. In addition, he was named President and Chief Executive Officer of Titan Aviation Holdings, Inc. effective October 2014. Prior to November 2010, he was our Senior Vice President and Chief Marketing Officer from April 2007. Mr. Steen joined us from Exel plc where he served as Senior Vice President of Sales and Marketing. Mr. Steen led the sales and marketing activities for Exel Freight's management and technology sector. Following Exel's acquisition by Deutsche Post World Net, he held senior-level positions with the merged company in global supply chain logistics. Prior to joining Exel, he served in a variety of roles with KLM Cargo over 11 years, including Vice President of the Americas, Head of Global Sales and Marketing for the Logistics Unit and Director of Sales for EMEA. Mr. Steen has been a Director for CHC Helicopter since May 2017 and is the Vice Chairman of IATA's Cargo Committee. Mr. Steen earned a degree in economic science from Katrinelund in Gothenburg, Sweden, and is an alumnus of the Advanced Executive Program at the Kellogg School of Management at Northwestern University.

Spencer Schwartz. Mr. Schwartz, age 54, has been Executive Vice President since January 2014 and Chief Financial Officer since June 2010. Prior to January 2014, he was Senior Vice President from June 2010. Prior to June 2010, he was our Vice President and Corporate Controller from November 2008. Mr. Schwartz joined us from Mastercard Incorporated, where he was employed for over 12 years and served as Group Head of Global Risk Management; Senior Vice President and Business Financial Officer; Senior Vice President, Corporate Controller and Chief Accounting Officer; and Vice President of Taxation. Prior to joining Mastercard, Mr. Schwartz held financial positions of increasing responsibility with Price Waterhouse LLP (now PricewaterhouseCoopers LLP) and Carl Zeiss, Inc. Mr. Schwartz earned a Bachelor's degree in Accounting from The Pennsylvania State University and a Master's degree in Business Administration, with a concentration in management, with honors, from New York University's Leonard N. Stern School of Business. He is a certified public accountant.

Keith H. Mayer. Mr. Mayer, age 55, has been Senior Vice President and Chief Accounting Officer since January 2018 and Corporate Controller since November 2010. Prior to January 2018, he was Vice President since November 2010. Mr. Mayer joined us from PepsiCo, Inc. ("PepsiCo"). In his most recent role at PepsiCo, he served as Chief Financial Officer of an international coffee partnership between PepsiCo and Starbucks Corporation. Mr. Mayer also served PepsiCo in a variety of roles since 1999, including Director of External Reporting, Assistant Controller for PepsiCo International, Senior Group Manager of Financial Accounting for Frito-Lay North America, and Group Manager of Technical Accounting. Prior to joining PepsiCo, Mr. Mayer held financial positions of increasing responsibility with Coopers & Lybrand LLP (now PricewaterhouseCoopers LLP). Mr. Mayer earned a Bachelor's degree in Accounting from the University of Bridgeport where he graduated magna cum laude. He is a certified public accountant.

Executive Officers are elected by our board of directors, and their terms of office continue until the next annual meeting of the board of directors or until their successors are elected and have qualified. There are no family relationships among our executive officers.

PART II

ITEM 5. MARKET FOR REGISTRANT'S COMMON EQUITY, RELATED STOCKHOLDER MATTERS AND ISSUER PURCHASES OF EQUITY SECURITIES

Market Information

Since 2006, our common stock has been traded on The NASDAQ Global Select Market under the symbol "A A WW"

As of February 12, 2021, there were approximately 28.8 million shares of our common stock issued and outstanding, and 30 holders of record of our common stock.

See Note 17 to our Financial Statements for a discussion of our stock repurchase program. In connection with our participation in the Payroll Support Program, we agreed not to repurchase shares in the open market with respect to our common stock through September 30, 2021.

Equity Compensation Plans

See Item 12, "Security Ownership of Certain Beneficial Owners and Management and Related Stockholder Matters" for information regarding our equity compensation plans as of December 31, 2020.

Dividends

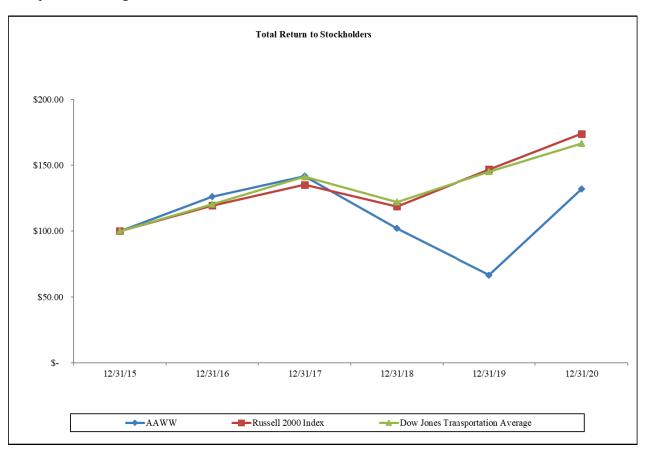
We have never paid a cash dividend with respect to our common stock and we do not anticipate paying a dividend in the foreseeable future. Moreover, certain of our financing arrangements contain financial covenants that could limit our ability to pay cash dividends. In connection with our participation in the Payroll Support Program, we agreed not to make dividend payments with respect to our common stock through September 30, 2021.

Foreign Ownership Restrictions

Under our by-laws, U.S. federal law and DOT regulations, we must be controlled by U.S. citizens. In this regard, our President and at least two-thirds of our board of directors and officers must be U.S. citizens and not more than 25% of our outstanding voting common stock may be held by non-U.S. citizens. We believe that, during the period covered by this Report, we were in compliance with these requirements.

Performance Graph

The following graph compares the performance of AAWW common stock to the Russell 2000 Index and the Dow Jones Transportation Average for the period beginning December 31, 2015 and ending on December 31, 2020. The comparison assumes \$100 invested in each of our common stock, the Russell 2000 Index and the Dow Jones Transportation Average and reinvestment of all dividends.



Total Return between 12/31/15 and 12/31/20

Cumulative Return	12	2/31/15	12	2/31/16	1	2/31/17	1	2/31/18	12	2/31/19	12/	31/2020
AAWW	\$	100.00	\$	126.15	\$	141.87	\$	102.06	\$	66.69	\$	131.93
Russell 2000 Index	\$	100.00	\$	119.48	\$	135.16	\$	118.72	\$	146.89	\$	173.86
Dow Jones Transportation Average	\$	100.00	\$	120.46	\$	141.35	\$	122.14	\$	145.19	\$	166.58

ITEM 6. (RESERVED)

ITEM 7. MANAGEMENT'S DISCUSSION AND ANALYSIS OF FINANCIAL CONDITION AND RESULTS OF OPERATIONS

The following discussion and analysis should be read in conjunction with the Financial Statements included in Item 8 of this report.

Business Overview

We are a leading global provider of outsourced aircraft and aviation operating services. We operate the world's largest fleet of 747 freighters and provide customers a broad array of 747, 777, 767 and 737 aircraft for domestic, regional and international cargo and passenger operations. We provide unique value to our customers by giving them access to highly reliable modern production freighters that deliver the lowest unit cost in the marketplace combined with outsourced aircraft operating services that we believe lead the industry in terms of quality and global scale. Our customers include express delivery providers, e-commerce retailers, the U.S. military, charter brokers, freight forwarders, direct shippers, airlines, manufacturers, sports teams and fans, and private charter customers. We provide global services with operations in Africa, Asia, Australia, Europe, the Middle East, North America and South America.

We believe that the following competitive strengths will allow us to capitalize on opportunities that exist in the global airfreight industry:

Market leader with leading-edge technology and differentiated, value-creating solutions

The 747-8F and 777-200LRF aircraft are two of the most efficient long-haul wide-body commercial freighters available and we are currently the only operator offering both of these aircraft under ACMI and CMI agreements. Our operating model deploys our aircraft to drive maximum utilization and value from our fleet. The scale of our fleet enables us to have aircraft available globally to respond to our customers' needs, both on a planned and ad hoc basis. We believe this provides us with a commercial advantage over our competitors that operate smaller and less flexible fleets.

Our Dry Leasing business is primarily focused on a portfolio of 777-200LRF aircraft, and our fleet of 767-300 freighter aircraft for regional and domestic applications. These aircraft are Dry Leased to customers on a long-term basis, which further diversifies our business mix and enhances our predictable, long-term revenue and earnings streams.

Stable base of contractual revenue and reduced operational risk

Our focus on providing long-term contracted aircraft and operating solutions to customers stabilizes our revenues and reduces our operational risk. ACMI and CMI contracts with customers generally range from two to seven years, although some contracts have shorter or longer durations. Our long-term Charter programs provide customers with dedicated Charter capacity generally ranging from one to three years. Dry Leasing contracts with customers generally range from five to twelve years. Under these types of contracts, our customers assume fuel, demand and price risk resulting in reduced operational risk for AAWW, while typically providing us with a guaranteed minimum level of revenue and target level of profitability.

Focus on asset optimization

By managing the largest fleet of outsourced freighter aircraft, we achieve significant economies of scale in areas such as aircraft maintenance, crew efficiency, crew training, inventory management and purchasing.

Our mix of aircraft is closely aligned with our customer needs. By providing the broadest array of 747, 777, 767 and 737 aircraft for domestic, regional and international applications, we believe that we are well-suited to meet the current and anticipated requirements of our customers.

We continually evaluate our fleet to ensure that we offer the most efficient and effective mix of aircraft to meet our customers' needs. Our service model is unique in that we offer a portfolio of operating solutions that complement our freighter aircraft businesses. We believe this allows us to improve the returns we generate from our asset base by allowing us to flexibly redeploy aircraft to meet changing market conditions, ensuring the maximum

utilization of our fleet. Our Charter services complement our ACMI services by allowing us to increase aircraft utilization during open time and to react to changes in demand and Yield in these segments. We have employees situated around the globe who closely monitor demand for commercial charter services in each region, enabling us to redeploy available aircraft quickly. We also endeavor to manage our portfolio to stagger contract terms, which mitigates our remarketing risks and aircraft down time.

Long-term strategic customer relationships and unique innovative service offerings

We combine the global scope and scale of our efficient aircraft fleet with high-quality, cost-effective operations and premium customer service to provide unique, fully integrated and reliable solutions for our customers. We believe this approach results in customers that are motivated to seek long-term relationships with us. This has historically allowed us to command higher prices than our competitors in several key areas. These long-term relationships help us to build resilience into our business model.

Our customers have access to our innovative solutions, such as inter-operable crews, flight scheduling, fuel-efficiency planning, and maintenance spare coverage, which, we believe, set us apart from other participants in the outsourced aircraft and aviation operating services market. Furthermore, we have access to valuable operating rights to restricted markets such as Brazil, Japan and China. We believe our freighter services allow our customers to effectively expand their capacity and operate dedicated freighter aircraft without simultaneously taking on exposure to fluctuations in the value of owned aircraft and, in the case of our ACMI and long-term Charter contracts, long-term expenses relating to crews and maintenance. Dedicated freighter aircraft enable schedules to be driven by cargo rather than passenger demand (for those customers that typically handle portions of their cargo operations via belly capacity on passenger aircraft), which we believe allows our customers to drive higher contribution from cargo operations.

We are focused on providing safe, secure and reliable services. Atlas, Polar and Southern Air all have successfully completed the International Air Transport Association's Operational Safety Audit (IOSA), a globally recognized safety and quality standard.

We provide outsourced aircraft and aviation services to some of the world's premier express delivery providers, e-commerce retailers, airlines and freight forwarders. We will take advantage of opportunities to maintain and expand our relationships with our existing customers, while seeking new customers and new geographic markets.

Experienced management team

Our management team has extensive operating and leadership experience in the airfreight, airline, aircraft leasing and logistics industries at companies such as United Airlines, US Airways, Lufthansa Cargo, GE Capital Aviation Services, GE, Air Canada, Canadian Airlines, American Airlines, JetBlue Airways, ICF International, ASTAR Air Cargo, DHL, KLM Cargo, Spirit Airlines, Spirit AeroSystems, Singapore Airlines Cargo and China Cargo Airlines, as well as the United States Army, Navy, Air Force and Federal Air Marshal Service. In addition, our management team has a diversity of experience from other industries at companies such as Mastercard, PepsiCo, Moody's, Ralph Lauren, Kate Spade, Avon Products, New York Life Insurance, Hess and Unisys, as well as nationally recognized accounting and law firms. Our management team is led by John W. Dietrich, who has more than 30 years of experience in all facets of aviation and airline management.

Business Strategy

Our strategy includes the following:

Focus on securing long-term customer contracts

We will continue to focus on securing long-term contracts with fast-growing customers, including those in express, e-commerce and the fastest-growing regional markets, which provide us with relatively stable revenue streams and margins. In addition, these agreements limit our direct exposure to fuel and other costs and mitigate the risk of fluctuations in both Yield and demand in the airfreight business, while also improving the overall utilization of our fleet.

Aggressively manage our fleet with a focus on leading-edge aircraft

We continue to actively manage our fleet of leading-edge wide-body freighter aircraft to meet customer demands. Our 747-8F and 777-200LRF freighter aircraft are primarily utilized in our ACMI business, while our 747-400s are utilized in our ACMI and Charter business. We aggressively manage our fleet to ensure that we provide our customers with the most efficient aircraft to meet their needs.

Our Dry Leasing business is primarily focused on a portfolio of modern, efficient 777-200LRF aircraft and our fleet of 767-300 freighter aircraft for regional and domestic applications. We will continue to explore opportunities to invest in additional aircraft.

Drive significant and ongoing productivity improvements

We continue to enhance our organization through a cost saving and productivity enhancing initiative called "Continuous Improvement." We created a separate department to drive the process and to involve all areas of the organization in the effort to reexamine, redesign and improve the way we do business.

Selectively pursue and evaluate future acquisitions and alliances

From time to time, we explore business combinations, joint ventures and alliances with express delivery providers, e-commerce retailers, airlines, freight forwarders and other companies to enhance our competitive position, geographic reach and service portfolio.

Appropriately managing capital allocation and delivering value to shareholders

Our commitment to creating, enhancing and delivering value to our shareholders reflects a disciplined and balanced capital allocation strategy. Our focus is on growing our business while generating returns above our cost of capital and maintaining a strong balance sheet.

Business Developments

In December 2019, COVID-19 was first reported in China and has since spread to many other regions of the world. In March 2020, it was determined to be a global pandemic by the World Health Organization. During 2020, this public health crisis disrupted global manufacturing, supply chains, passenger travel and consumer spending, resulting in flight cancellations by our ACMI customers and lower AMC passenger flying as the military took precautionary measures to limit the movement of personnel.

Our Charter results for 2020, compared with 2019 were significantly impacted by the reduction of available cargo capacity in the market provided by passenger airlines and the disruption of global supply chains due to the COVID-19 pandemic, resulting in significantly higher commercial charter cargo Yields, net of fuel. Due to this strong demand, we reactivated four 747-400BCF aircraft that had been temporarily parked and began Charter operations using a 777-200 freighter aircraft that was previously in our Dry Leasing business. During 2020, we entered into numerous long-term Charter programs with customers seeking to secure committed cargo capacity.

These long-term Charter programs provide us with guaranteed revenue and include indexed fuel price adjustments to mitigate our exposure to fuel price volatility.

Given the dynamic nature of this pandemic, the duration of business disruption, the extent of customer cancellations and the related financial impact cannot be reasonably estimated at this time. We have incurred and expect to incur significant additional costs, including premium pay for pilots operating in certain areas significantly impacted by COVID-19; other operational costs, including costs for continuing to provide a safe working environment for our employees; and higher crew costs related to increased pay rates we provided to our pilots in May 2020. In addition, the availability of hotels and restaurants; evolving COVID-19-related travel restrictions and health screenings; and cancellations of passenger flights by other airlines globally or airport closures have impacted and could further impact our ability to position employees to operate our aircraft. In response to these challenging times, we have:

- significantly reduced nonessential employee travel;
- reduced the use of contractors;
- limited ground staff hiring;
- secured vendor pricing discounts for engine overhauls and other maintenance;
- implemented a number of other cost reduction initiatives;
- taken other actions, such as the sale of certain nonessential assets;
- entered into a Payroll Support Program Agreement with the U.S. Treasury; and
- deferred payment of the employer portion of social security taxes as provided for under the CARES Act through the end of 2020.

The continuation or worsening of the aforementioned and other factors could materially affect our results for the duration of the COVID-19 pandemic.

On February 15, 2021, the Company and IBT completed the contractually mandated nine-month period for negotiations for a joint CBA. All remaining open issues not resolved in negotiations will be determined in binding interest arbitration scheduled to begin in mid-March 2021. A new joint CBA could be completed during 2021 and we expect that the labor costs arising from the new joint CBA will be materially greater than the costs under our current CBAs with Atlas pilots and Southern Air pilots (see Note 14 to our Financial Statements for further discussion).

We continually assess our aircraft requirements and will make adjustments to our capacity as necessary. Some of these actions may involve grounding or disposing of aircraft or engines, which could result in asset impairments or other charges in future periods.

Our ACMI results for 2020, compared with 2019, were impacted by increased flying from the following:

- In January 2019, we entered into an agreement to operate three incremental 747-400 freighters for Nippon Cargo Airlines on transpacific routes. The first two aircraft entered service in April and August 2019, and the third aircraft entered service in October 2020.
- In March 2019, we entered into agreements with Amazon, which include CMI operation of five 737-800 freighter aircraft and up to 15 additional aircraft by May 2021. Between May and December 2019, we placed five aircraft into service. Two additional 737-800 freighter aircraft entered service in September 2020, and another aircraft entered service in October 2020.
- In June 2019, we entered into a CMI agreement with DHL to operate two 777-200 freighter aircraft on key global routes, both of which entered service near the end of the second quarter of 2019.
- In June 2019, we began flying a third 747-400 freighter for Asiana Cargo on transpacific routes following its return from DHL.
- In January 2020, we entered into an ACMI agreement with EL AL Israel Airline Ltd. for a 747-400 freighter to provide additional capacity for its freight network. The aircraft entered service in January 2020.

Results of Operations

The following discussion should be read in conjunction with our Financial Statements and other financial information appearing and referred to elsewhere in this report. For a discussion of our results of operations for the year ended December 31, 2019 as compared to the year ended December 31, 2018, see Item 7 of our Annual Report on Form 10-K for the fiscal year ended December 31, 2019, filed with the Securities and Exchange Commission on February 24, 2020.

Years ended December 31, 2020 and 2019

Operating Statistics

The following tables compare our Segment Operating Fleet (average aircraft equivalents during the period) and total Block Hours operated:

Segment Operating Fleet	2020	2019	Inc/(Dec)
ACMI*			
747-8F Cargo	8.5	8.5	-
747-400 Cargo	13.4	17.9	(4.5)
747-400 Dreamlifter	2.4	3.5	(1.1)
777-200 Cargo	8.0	7.1	0.9
767-300 Cargo	23.4	24.9	(1.5)
767-200 Cargo	8.7	9.0	(0.3)
767-200 Passenger	1.0	1.0	-
737-800 Cargo	5.8	2.4	3.4
737-400 Cargo	2.6	5.0	(2.4)
Total	73.8	79.3	(5.5)
Charter			
747-8F Cargo	1.5	1.5	-
747-400 Cargo	19.2	16.0	3.2
747-400 Passenger	5.0	4.3	0.7
777-200 Cargo	0.7	-	0.7
767-300 Cargo	0.6	-	0.6
767-300 Passenger	4.8	4.9	(0.1)
Total	31.8	26.7	5.1
Dry Leasing			
777-200 Cargo	7.0	7.3	(0.3)
767-300 Cargo	21.0	21.1	(0.1)
757-200 Cargo	0.1	1.0	(0.9)
737-300 Cargo	1.0	1.0	-
737-800 Passenger	0.2	1.0	(0.8)
Total	29.3	31.4	(2.1)
Less: Aircraft Dry Leased to CMI customers	(21.0)	(22.6)	(1.6)
Total Operating Average Aircraft Equivalents	113.9	114.8	(0.9)
Out-of-service**	2.2	0.8	1.4

^{*} ACMI average fleet excludes spare aircraft provided by CMI customers.

^{**} Out-of-service includes aircraft that are either temporarily parked or held for sale.

Block Hours	2020	2019	Inc/(Dec)	% Change
Total Block Hours***	344,821	321,140	23,681	7.4%

^{***} Includes ACMI, Charter and other Block Hours.

Operating Revenue

The following table compares our Operating Revenue (in thousands):

				%
	2020	2019	Inc/(Dec)	Change
Operating Revenue				
ACMI	\$1,211,169	\$1,247,770	\$ (36,601)	(2.9)%
Charter	1,855,230	1,305,860	549,370	42.1%
Dry Leasing	165,181	200,781	(35,600)	(17.7)%
Customer incentive asset amortization	(39,090)	(33,135)	5,955	18.0%
Other	18,626	17,913	713	4.0%
Total Operating Revenue	\$3,211,116	\$2,739,189		

ACMI

_	2020	2019	Inc/(Dec)	% Change
ACMI Block Hours	239,056	245,706	(6,650)	(2.7)%
ACMI Revenue Per Block Hour\$	5,066	\$ 5,078	\$ (12)	(0.2)%

ACMI revenue decreased \$36.6 million, or 2.9%, primarily due to decreased flying. The decrease in Block Hours flown was driven by the redeployment of 747-400 aircraft to Charter to support long-term Charter programs with customers seeking to secure committed cargo capacity, partially offset by an increase in CMI flying and aircraft utilization. In addition, Block Hours were negatively impacted from flight cancellations by certain of our ACMI customers caused by the COVID-19 pandemic. Revenue per Block Hour was relatively unchanged.

Charter

	2020	2019	Inc/(Dec)	% Change
Charter Block Hours:				
Cargo	84,461	51,982	32,479	62.5%
Passenger	16,777	20,565	(3,788)	(18.4)%
Total	101,238	72,547	28,691	39.5%
Charter Revenue Per Block Hour:				
Cargo	\$ 18,303	\$ 17,164	\$ 1,139	6.6%
Passenger	\$ 18,440	\$ 20,113	\$ (1,673)	(8.3)%
Charter	\$ 18,325	\$ 18,000	\$ 325	1.8%

Charter revenue increased \$549.4 million, or 42.1%, primarily due to increased flying and an increase in Revenue per Block Hour. The increase in Charter Block Hours flown was primarily driven by increased demand for our services reflecting a reduction of available cargo capacity provided by passenger airlines in the market, the disruption of global supply chains due to the COVID-19 pandemic and our ability to increase aircraft utilization. Due to this increased demand and to support long-term Charter programs with customers seeking to secure committed cargo capacity, we redeployed 747-400 aircraft from ACMI and began operation of a 777-200 freighter aircraft that was previously in our Dry Leasing business. Partially offsetting these improvements was lower AMC passenger flying for 747-400 aircraft as the U.S. military took precautionary measures to limit the movement of military personnel during the first half of 2020 and fewer charters for sports teams and fans as sports leagues cancelled games during 2020. Revenue per Block Hour increased primarily due to higher commercial cargo Yields driven by the factors impacting commercial cargo demand noted above, partially offset by lower fuel costs.

Dry Leasing

Dry Leasing revenue decreased \$35.6 million, or 17.7%, primarily due to \$22.3 million of revenue during the first quarter of 2019 from maintenance payments related to the scheduled return of a 777-200 freighter aircraft, changes in leases and the disposition of certain nonessential Dry Leased aircraft during the first quarter of 2020.

Operating Expenses

The following table compares our Operating Expenses (in thousands):

		2020		2019	Inc/(Dec)	% Change
Operating Expenses						
Salaries, wages and benefits	\$	737,963	\$	599,811	\$ 138,152	23.0%
Maintenance, materials and repairs		506,297		381,701	124,596	32.6%
Aircraft fuel		440,649		483,827	(43,178)	(8.9)%
Depreciation and amortization		257,672		251,097	6,575	2.6%
Navigation fees, landing fees and other rent		155,107		144,809	10,298	7.1%
Travel		154,792		189,211	(34,419)	(18.2)%
Passenger and ground handling services		138,822		130,698	8,124	6.2%
Aircraft rent		96,865		155,639	(58,774)	(37.8)%
Loss (gain) on disposal of aircraft		(7,248))	5,309	(12,557)	NM
Special charge		16,265		638,373	(622,108)	(97.5)%
Transaction-related expenses		2,780		4,164	(1,384)	(33.2)%
Other		216,384		215,521	863	0.4%
Total Operating Expenses	\$2	2,716,348	\$	3,200,160		

NM represents year-over-year changes that are not meaningful.

Salaries, wages and benefits increased \$138.2 million, or 23.0%, primarily due to higher pilot costs related to premium pay for pilots operating in certain areas significantly impacted by COVID-19, increased flying and increased pay rates we provided to our pilots in May 2020.

Maintenance, materials and repairs increased by \$124.6 million, or 32.6%, primarily reflecting \$115.3 million of increased Heavy Maintenance expense and \$10.9 million of increased Line Maintenance expense driven by increased flying. Heavy Maintenance expense on 747-400 aircraft increased \$104.5 million, primarily due to an increase in the number of engine overhauls performed to take advantage of availability and opportunities for vendor pricing discounts, and an increase in the number of D Checks. Heavy Maintenance expense on 747-8F aircraft increased \$7.4 million primarily due to an increase in the number of D Checks, partially offset by a reduction in the number of C Checks. Heavy airframe maintenance checks and engine overhauls impacting Maintenance, materials and repairs for 2020 and 2019 were:

Heavy Maintenance Events	2020	2019	Inc/(Dec)
747-8F C Checks	-	3	(3)
747-400 C Checks	14	15	(1)
767 C Checks	6	3	3
747-8F D Checks	4	3	1
747-400 D Checks	6	1	5
CF6-80 engine overhauls	28	10	18
PW4000 engine overhauls	3	-	3

Aircraft fuel decreased \$43.2 million, or 8.9%, primarily due to a decrease in the average fuel cost per gallon, partially offset by higher consumption related to increased Charter flying. We do not incur fuel expense in our ACMI or Dry Leasing businesses as the cost of fuel is borne by the customer. Average fuel cost per gallon and fuel consumption for 2020 and 2019 were:

	2020		2020		2019		Iı	nc/(Dec)	% Change
Average fuel cost per gallon	\$	1.41	\$	2.27	\$	(0.86)	(37.9)%		
Fuel gallons consumed (000s)		313,428		213,253		100,175	47.0%		

Depreciation and amortization increased \$6.6 million, or 2.6%, primarily due to an increase in the amortization of deferred maintenance costs related to 747-8F engine overhauls (see Note 2 to our Financial Statements) and an increase in the scrapping of rotable parts related to the increase in the number of engine overhauls. Partially offsetting these increases was a reduction in depreciation related to the 747-400 freighter asset group that was written down during the fourth quarter of 2019, and certain spare CF6-80 engines and aircraft that were classified as held for sale during the fourth quarter of 2019.

Navigation fees, landing fees and other rent increased \$10.3 million, or 7.1%, primarily due to increased flying, partially offset by a decrease in purchased capacity, which is a component of other rent.

Travel decreased \$34.4 million, or 18.2%, primarily due to decreased rates and travel related to the impact of the COVID-19 pandemic, partially offset by an increase in flying.

Passenger and ground handling services increased \$8.1 million, or 6.2%, primarily due to increased cargo flying.

Aircraft rent decreased \$58.8 million, or 37.8%, primarily due to a reduction in the amortization of operating lease right-of-use assets related to the 747-400 freighter asset group that was written down during the fourth quarter of 2019.

Loss (gain) on disposal of aircraft in 2020 represented a net gain of \$7.2 million from the sale of certain nonessential assets that were classified as assets held for sale during the fourth quarter of 2019 (see Note 6 to our Financial Statements). 2019 primarily represents a loss on the trade in of a GEnx engine as part of an exchange transaction.

Special charge in 2020 represented a \$16.3 million impairment charge related to fair value adjustments for spare engines classified as assets held for sale. 2019 primarily represented a \$580.3 million impairment charge related to the write-down of the 747-400 freighter fleet and a \$58.1 million impairment charge related to assets sold and held for sale, including certain aircraft in our Dry Leasing portfolio, spare CF6-80 engines and 737-400 passenger aircraft previously used for training purposes. See Note 6 to our Financial Statements for additional discussion. We may sell additional flight equipment, which could result in additional charges in future periods.

Transaction-related expenses in 2020 primarily related to professional fees in support of the Payroll Support Program under the CARES Act (see Note 3 to our Financial Statements). 2019 primarily related to professional fees for a customer transaction with warrants (see Note 8 to our Financial Statements).

Non-operating Expenses (Income)

The following table compares our Non-operating Expenses (Income) (in thousands):

	2020	2019	Inc/(Dec)	% Change
Non-operating (Income) Expenses				
Interest income	\$ (1,076)\$	(4,296)	\$ (3,220)	(75.0)%
Interest expense	114,635	120,330	(5,695)	(4.7)%
Capitalized interest	(925)	(2,274)	(1,349)	(59.3)%
Loss on early extinguishment of debt	81	804	(723)	(89.9)%
Unrealized loss (gain) on financial instruments	71,053	(75,109)	146,162	(194.6)%
Other income, net	(185,742)	(27,668)	158,074	NM

Unrealized loss (gain) on financial instruments represents the change in fair value of a customer warrant liability (see Note 8 to our Financial Statements) primarily due to changes in our common stock price.

Other income, net increased \$158.1 million primarily due to CARES Act grant income of \$151.6 million (see Note 3 to our Financial Statements).

Income taxes. Our effective income tax rates were an expense rate of 27.5% for 2020 and a benefit rate of 38.0% for 2019. The rate for 2020 differed from tax at the U.S. statutory rate primarily due to nondeductible changes in the fair value of a customer warrant liability (see Note 8 to our Financial Statements). The rate for 2019 differed from tax at the U.S. statutory rate primarily due to a tax benefit related to the favorable completion of an IRS examination of our 2015 income tax return and, to a lesser extent, a tax benefit due to nontaxable changes in the fair value of a customer warrant liability.

Segments

The following table compares the Direct Contribution for our reportable segments (see Note 13 to our Financial Statements for the reconciliation to Operating income) (in thousands):

		2020 201		2019 Inc/(Dec		nc/(Dec)	% Change
Direct Contribution:							
ACMI	\$	179,946	\$	218,459	\$	(38,513)	(17.6)%
Charter		559,673		149,372		410,301	274.7%
Dry Leasing		41,070		70,386		(29,316)	(41.7)%
Total Direct Contribution	\$	780,689	\$	438,217	\$	342,472	78.2%
	_		_	-	_		
Unallocated expenses and (income), net	\$	201,016	\$	337,434	\$	(136,418)	(40.4)%

ACMI Segment

ACMI Direct Contribution decreased \$38.5 million, or 17.6%, primarily due to higher pilot costs related to premium pay for pilots operating in certain areas significantly impacted by COVID-19 and increased pay rates we provided to our pilots in May 2020. In addition, ACMI Direct Contribution reflected higher heavy maintenance, including additional engine overhauls performed to take advantage of availability and opportunities for vendor pricing discounts. We also redeployed 747-400 aircraft to Charter to support long-term Charter programs with customers seeking to secure committed cargo capacity. Partially offsetting these items was an increase in CMI flying, a reduction in aircraft rent and depreciation and an increase in aircraft utilization.

Charter Segment

Charter Direct Contribution increased \$410.3 million primarily due to an increase in commercial cargo Yields, net of fuel, and demand for our services reflecting a reduction of available capacity in the market, the disruption of global supply chains due to the COVID-19 pandemic and our ability to increase aircraft utilization. Charter Direct Contribution also benefited from a reduction in aircraft rent and depreciation, the redeployment of 747-400 aircraft from ACMI and the operation of a 777-200 freighter aircraft that was previously in our Dry Leasing business. Partially offsetting these improvements were higher heavy maintenance, including additional engine overhauls performed to take advantage of availability and opportunities for vendor pricing discounts, fewer passenger charters for sports teams and fans as sports leagues cancelled games during 2020 and lower AMC passenger flying for 747-400 aircraft as the U.S. military took precautionary measures to limit the movement of military personnel during the first half of 2020. In addition, Charter Direct Contribution reflected higher pilot costs related to premium pay for pilots operating in certain areas significantly impacted by COVID-19 and increased pay rates we provided to our pilots in May 2020.

Dry Leasing Segment

Dry Leasing Direct Contribution decreased \$29.3 million, or 41.7%, primarily due to \$22.3 million of revenue during the first quarter of 2019 from maintenance payments related to the scheduled return of a 777-200 freighter aircraft, changes in leases and the disposition of certain nonessential Dry Leased aircraft during the first quarter of 2020.

Unallocated expenses and (income), net

Unallocated expenses and (income), net decreased \$136.4 million, or 40.4%, primarily due to CARES Act grant income (see Note 3 to our Financial Statements).

Reconciliation of GAAP to non-GAAP Financial Measures

To supplement our Financial Statements presented in accordance with GAAP, we present certain non-GAAP financial measures to assist in the evaluation of our business performance. These non-GAAP financial measures include Adjusted income from continuing operations, net of taxes, Adjusted Diluted EPS from continuing operations, net of taxes and Adjusted earnings before interest, taxes, depreciation and amortization ("Adjusted EBITDA"), which exclude certain noncash income and expenses, and items impacting year-over-year comparisons of our results. These non-GAAP financial measures may not be comparable to similarly titled measures used by other companies and should not be considered in isolation or as a substitute for Income from continuing operations, net of taxes and Diluted EPS from continuing operations, net of taxes which are the most directly comparable measures of performance prepared in accordance with GAAP.

We use these non-GAAP financial measures in assessing the performance of our ongoing operations and in planning and forecasting future periods. These adjusted measures provide a more comparable basis to analyze operating results and earnings and are measures commonly used by shareholders to measure our performance. In addition, management's incentive compensation is determined, in part, by using Adjusted income from continuing operations, net of taxes and Adjusted EBITDA. We believe that these adjusted measures, when considered together with the corresponding GAAP financial measures and the reconciliations to those measures, provide meaningful supplemental information to assist investors and analysts in understanding our business results and assessing our prospects for future performance.

The following is a reconciliation of Income (loss) from continuing operations, net of taxes and Diluted EPS from continuing operations, net of taxes to the corresponding non-GAAP financial measures (in thousands, except per share data):

	For the Years Ended December 31,							
		2020	2019		Percent Change			
Income (loss) from continuing operations, net of taxes	\$	360,286	\$	(293,113)	222.9%			
Impact from:								
CARES Act grant income (a)		(151,590))	-				
Customer incentive asset amortization		39,090		33,135				
Special charge		16,265		638,373				
Leadership transition costs		6,061		6,736				
Noncash expenses and income, net (b)		17,971		18,267				
Unrealized loss (gain) on financial instruments		71,053		(75,109)				
Other, net (c)		(3,679)	1	10,830				
Income tax effect of reconciling items		23,580		(145,295)				
Special tax item (d)				(54,272)				
Adjusted income from continuing operations, net of taxes	\$	379,037	\$	139,552	171.6%			
Weighted average diluted shares outstanding		26,690		25,828				
Add: dilutive warrant (e)		1,040		758				
dilutive restricted stock		-		64				
Adjusted weighted average diluted shares outstanding		27,730		26,650				
Adjusted Diluted EPS from continuing operations, net of taxes	\$	13.67	\$	5.24	160.9%			

	For the Years Ended December 31,						
		2019		2018	Percent Change		
Income (loss) from continuing operations, net of taxes		(293,113)	\$	270,647	(208.3)%		
Impact from:							
Customer incentive asset amortization		33,135		16,176			
Special charge		638,373		9,374			
Leadership transition costs		6,736		-			
Noncash expenses and income, net (b)		18,267		16,852			
Unrealized gain on financial instruments		(75,109)		(123,114)	1		
Other, net (c)		10,830		12,288			
Income tax effect of reconciling items		(145,295)		2,103			
Special tax item (d)		(54,272)					
Adjusted income from continuing operations, net of taxes	\$	139,552	\$	204,326	(31.7)%		
Weighted average diluted shares outstanding		25,828		28,281			
Add: dilutive warrant (e)		758		-			
dilutive restricted stock		64		-			
effect of convertible notes hedges (f)				(180)	1		
Adjusted weighted average diluted shares outstanding		26,650		28,101			
Adjusted Diluted EPS from continuing operations, net of taxes	\$	5.24	\$	7.27	(27.9)%		

The following is a reconciliation of Income (loss) from continuing operations, net of taxes to Adjusted EBITDA (in thousands):

For the Years Ended December 31,

		2020		2019	Percent Change				
Income (loss) from continuing operations, net of taxes	\$	360,286	\$	(293,113)	222.9%				
Interest expense, net		112,634		113,760					
Depreciation and amortization		257,672		251,097					
Income tax expense (benefit)		136,456		(179,645)					
EBITDA		867,048		(107,901)					
CARES Act grant income (a)		(151,590))	-					
Customer incentive asset amortization		39,090		33,135					
Special charge		16,265		638,373					
Leadership transition costs		6,061		6,736					
Unrealized loss (gain) on financial instruments		71,053		(75,109)					
Other, net (c)		(3,679)		9,542					
Adjusted EBITDA	\$	844,248	\$	504,776	67.3%				
	For the Years Ended December 31,								
		2019		2018	Percent Change				
Income (loss) from continuing operations, net of taxes	\$	(293,113)	\$	270,647	(208.3)%				
Interest expense, net		113,760		107,941	, ,				
Depreciation and amortization		251,097		217,340					
Income tax (benefit) expense		(179,645)		38,727					
EBITDA	<u></u>	(107,901)		634,655					
Customer incentive asset amortization		33,135		16,176					
Special charge		638,373		9,374					
Leadership transition costs		6,736		-					
Unrealized gain on financial instruments		(75,109)		(123,114)					
Other, net (c)		9,542		14,180					
Adjusted EBITDA	\$	504,776	\$	551,271	(8.4)%				

- (a) CARES Act grant income in 2020 related to income associated with the Payroll Support Program (see Note 3 to our Financial Statements).
- (b) Noncash expenses and income, net in 2020, 2019 and 2018 primarily related to amortization of debt discount on the convertible notes (see Note 9 to our Financial Statements).
- (c) Other, net in 2020 primarily related to a \$7.2 million net gain on the sale of aircraft, costs associated with the Payroll Support Program (see Note 3 to our Financial Statements), costs associated with the refinancing of debt, costs associated with our acquisition of Southern Air and accrual for legal matters and professional fees. Other, net in 2019 primarily related to a loss on the sale of a GEnx engine, a net insurance recovery, loss on early extinguishment of debt, unique training aircraft costs required for a customer contract, costs associated with a customer transaction with warrants (see Note 8 to our Financial Statements), costs associated with our acquisition of Southern Air and accrual for legal matters and professional fees. Other, net in 2018 primarily relates to \$11.3 million in costs associated with our acquisition of Southern Air and an accrual for legal matters and professional fees.
- (d) Special tax item in 2019 represents the income tax benefit from the completion of the 2015 IRS examination that is not related to ongoing operations (see Note 11 to our Financial Statements).
- (e) Dilutive warrants represent potentially dilutive common shares related to warrants issued to a customer (see Note 8 to our Financial Statements). These warrants are excluded from Diluted EPS from continuing operations, net of taxes prepared in accordance with GAAP when they would have been antidilutive.
- (f) Represents the economic benefit from our convertible notes hedges in offsetting dilution from our convertible notes as we concluded in no event would economic dilution result from conversion of each of the convertible notes when our stock price is below the exercise price of the respective convertible note warrants (see Note 9 to our Financial Statements).

Liquidity and Capital Resources

The most significant liquidity events during 2020 were as follows:

In February 2020, we refinanced two secured term loans that were originally due later in 2020, with two new secured term loans. One term loan is for 126 months in the amount of \$82.0 million at a fixed interest rate of 3.27% with a final payment of \$12.5 million due in July 2030. The other term loan is for 130 months in the amount of \$82.0 million at a fixed interest rate of 3.28% with a final payment of \$12.5 million due in November 2030.

In April 2020, we borrowed \$14.6 million related to GEnx engine performance upgrade kits and overhauls under an unsecured five-year term loan at a fixed interest rate of 1.15%.

In May 2020, we entered into the PSP Agreement with the U.S. Treasury that provided us with payroll support funding in three installments through July 2020 totaling \$406.8 million, of which \$207.0 million is in the form of direct payroll support and \$199.8 million is in the form of the Promissory Note. The Promissory Note is due in May 2030 and bears interest on the outstanding principal amount at a rate equal to 1.00% per annum until the fifth anniversary of the PSP Closing Date, and the applicable Secured Overnight Financing Rate ("SOFR") plus 2.00% per annum thereafter (see Note 3 to our Financial Statements).

In August 2020, we borrowed \$22.9 million related to GEnx engine performance upgrade kits and overhauls under an unsecured five-year term loan at a fixed interest rate of 0.95%.

In October 2020, we borrowed \$16.3 million related to GEnx engine performance upgrade kits and overhauls under an unsecured five-year term loan at a fixed interest rate of 0.90%.

Operating Activities. For 2020, Net cash provided by operating activities was \$1,009.5 million, which primarily reflected Net income of \$360.3 million, noncash adjustments of \$328.1 million for Depreciation and amortization, \$133.6 million for deferred taxes and \$71.1 million for Unrealized loss on financial instruments, a \$115.5 million increase in Accounts payable and accrued liabilities, and a \$26.1 million decrease in Accounts receivable. Partially offsetting these items was a \$56.7 million increase in Prepaid expenses, current assets, and other assets. For 2019, Net cash provided by operating activities was \$300.3 million, which primarily reflected noncash adjustments of \$638.4 million for a Special charge, \$316.8 million for Depreciation and amortization, and \$25.2 million for Stock-based compensation. Partially offsetting these items was a \$293.1 million Net Loss, noncash adjustments of \$180.6 million for deferred taxes and \$75.1 million for Unrealized gain on financial instruments, and a \$66.8 million increase in Prepaid expenses, current assets, and other assets, a \$47.8 million decrease in Accounts payable and accrued liabilities, and a \$22.5 million increase in Accounts receivable.

Investing Activities. For 2020, Net cash used for investing activities was \$145.3 million, consisting primarily of \$184.3 million of payments for flight equipment and modifications, and \$78.9 million of core capital expenditures, excluding flight equipment, partially offset by \$126.3 million of proceeds from the disposal of aircraft. Payments for flight equipment and modifications during 2020 were primarily related to spare engines and GEnx engine performance upgrade kits. All capital expenditures for 2020 were funded through working capital and the financings discussed above. For 2019, Net cash used for investing activities was \$285.8 million, consisting primarily of \$214.2 million of payments for flight equipment and modifications, and \$133.6 million of core capital expenditures, excluding flight equipment and insurance proceeds of \$38.1 million. Payments for flight equipment and modifications during 2019 were primarily related to 767-300 passenger aircraft and related freighter conversion costs, spare engines and GEnx engine performance upgrade kits.

Financing Activities. For 2020, Net cash used for financing activities was \$121.4 million, which primarily reflected \$429.7 million of payments on debt obligations, \$175.0 million of payments on our revolving credit facility and \$14.4 million in payments of maintenance reserves, partially offset by proceeds from debt issuance of \$417.7 million, proceeds from our revolver credit facility of \$75.0 million, and \$15.2 million of customer maintenance reserves and deposits received. For 2019, Net cash used for financing activities was \$133.9 million, which primarily reflected \$344.7 million of payments on debt obligations, partially offset by proceeds from debt issuance of \$116.0 million, proceeds from our revolver credit facility of \$100.0 million, and \$14.7 million of customer maintenance reserves and deposits received.

In response to the COVID-19 pandemic, we have significantly reduced nonessential employee travel, reduced the use of contractors, limited ground staff hiring, implemented a number of other cost reduction initiatives and taken actions to increase liquidity and strengthen our financial position, including participation in the Payroll Support Program and deferral of the payment of the employer portion of social security taxes as provided for under the CARES Act. In connection with our participation in the Payroll Support Program, we agreed not to repurchase shares in the open market of, or make dividend payments with respect to, our common stock through September 30, 2021. We consider Cash and cash equivalents (excluding the remaining Payroll Support Program proceeds to be used exclusively for the payment of certain employee wages, salaries and benefits of the PSP Recipients), Net cash provided by operating activities and availability under our revolving credit facility to be sufficient to meet our debt and lease obligations, and to fund committed and core capital expenditures for 2021. Core capital expenditures for 2021 are expected to range from \$110.0 to \$120.0 million, which excludes flight equipment and capitalized interest. Committed capital expenditures for flight equipment for 2021 are expected to be \$264.7 million. These expenditures include pre-delivery payments for our January 2021 agreement to purchase four 747-8F aircraft from Boeing that are expected to be delivered from May 2022 through October 2022, spare engines, and 747-400 passenger aircraft (to be used for both replacement of older passenger aircraft in service as well as spare engines and parts).

We may access external sources of capital from time to time depending on our cash requirements, assessments of current and anticipated market conditions, and the after-tax cost of capital. To that end, we filed a shelf registration statement with the SEC in April 2020 that enables us to sell debt and/or equity securities on a registered basis over the subsequent three years, depending on market conditions, our capital needs and other factors. Our access to capital markets can be adversely impacted by prevailing economic conditions and by financial, business and other factors, some of which are beyond our control. Additionally, our borrowing costs are affected by market

conditions and may be adversely impacted by a tightening in credit markets.

We do not expect to pay any significant U.S. federal income tax in the foreseeable future. Our business operations are subject to income tax in several foreign jurisdictions and in many states. We do not expect to pay any significant cash income taxes for at least several years in these foreign jurisdictions and states. We may repatriate the unremitted earnings of our foreign subsidiaries to the extent taxes are insignificant.

Contractual Obligations

The table below provides details of our balances outstanding under credit agreements and future cash contractual obligations as of December 31, 2020 (in millions):

		Total	Payments Due by Period											
	Obligations		2021		2021 2022		2022 2023		2024		2025		2025 Ther	
Debt ⁽¹⁾	\$	2,348.2	\$	288.6	\$	514.7	\$	470.2	\$	505.4	\$	102.8	\$	466.5
Interest on debt (2)		240.4		66.5		54.5		40.5		22.4		15.9		40.6
Finance leases (3)		89.7		26.9		6.2		6.1		6.0		6.0		38.5
Interest on finance leases		38.9		5.2		4.9		4.7		4.5		4.2		15.4
Operating leases (3)		518.7		174.1		130.9		78.3		65.3		20.3		49.8
Total Contractual Obligations	\$	3,235.9	\$	561.3	\$	711.2	\$	599.8	\$	603.6	\$	149.2	\$	610.8

- (1) Debt reflects gross amounts (see Note 9 to our Financial Statements for a discussion of the related unamortized discount).
- (2) Amount represents interest on fixed and floating rate debt at December 31, 2020.
- (3) See Note 10 to our Financial Statements for a discussion of our operating and finance lease liabilities.

In addition to the amounts in the table above, we have a remaining cash commitment of up to \$35.3 million to fund our Dry Leasing joint venture with Bain Capital before December 2022.

See Note 2 to our Financial Statements for a description of our committed expenditures.

Description of Our Debt Obligations

See Note 9 to our Financial Statements for a description of our debt obligations.

Off-Balance Sheet Arrangements

See Note 10 to our Financial Statements for a discussion of aircraft-leasing trusts that meet the criteria for variable interest entities. We have not consolidated any of the aircraft-leasing trusts in which we are not the primary beneficiary.

We hold equity interests in two joint venture arrangements to help develop a diversified freighter aircraft Dry Leasing portfolio and to purchase rotable parts and repair services for those parts, primarily for our 747-8F aircraft. Neither of these joint ventures qualifies for consolidated accounting treatment. The assets and liabilities of these entities are not included in our Consolidated Balance Sheets and we record our net investment under the equity method of accounting. See Note 2 to our Financial Statements for further discussion.

Critical Accounting Policies and Estimates

General Discussion of Critical Accounting Policies and Estimates

An appreciation of our critical accounting policies and estimates is important to understand our financial results. Our Financial Statements are prepared in conformity with GAAP. Our critical policies require management to make estimates and judgments that affect the amounts reported. Actual results may differ significantly from those estimates. The following is a brief description of our current critical accounting policies involving significant management judgment:

Accounting for Long-Lived Assets

We record our property and equipment at cost, and once assets are placed in service, we depreciate them on a straight-line basis over their estimated useful lives to their estimated residual values over periods not to exceed forty years for flight equipment (from date of original manufacture) and three to five years for ground equipment.

We record right-of-use assets for operating leases with terms greater than 12 months, including renewal options when appropriate, as the present value of fixed lease payments over the lease term. Since our leases do not typically provide a readily determinable discount rate, we use our incremental borrowing rate to discount lease payments to present value. Operating lease right-of-use assets are amortized over each lease term.

We record finite-lived intangible assets acquired at fair value and amortize them over their estimated useful lives. The estimated useful lives are based on estimates of the period during which the assets are expected to generate revenue.

We record impairment charges for long-lived assets when events and circumstances indicate that the assets may be impaired, the undiscounted cash flows estimated to be generated by those assets are less than their carrying amount and the net book value of the assets exceeds their estimated fair value. In making these determinations, we use certain assumptions and estimates, including, but not limited to: (i) estimated fair value of the assets, and (ii) estimated future cash flows expected to be generated by these assets, which are based on additional assumptions such as asset utilization, revenue generated, associated costs, length of service and estimated residual values. In developing these estimates for flight equipment and operating lease right-of-use assets, we use external appraisals, adjusted for maintenance condition, as necessary; bids received from independent third parties; and industry data. To estimate the fair value of operating lease right-of-use assets, we determine the present value of current market fixed lease rates utilizing our incremental borrowing rate for the remaining term of each lease. To conduct impairment testing, we group assets and liabilities at the lowest level for which identifiable cash flows are largely independent of cash flows of other assets and liabilities. For flight equipment, operating lease right-of-use assets and finite-lived intangible assets used in our ACMI and Charter segments, assets are grouped at the operating fleet level. For flight equipment and finite-lived intangible assets used in our Dry Leasing segment, assets are assessed at the individual aircraft or engine level. Our long-lived asset groups evaluated for impairment can include flight equipment such as the aircraft, engines, rotable parts, leasehold improvements, operating lease right-of-use assets, as well as associated finite-lived intangible assets and deferred maintenance costs.

For assets classified as held for sale, an impairment charge is recognized when the estimated fair value less the cost to sell the asset is less than its carrying amount. Fair value is determined using external appraisals or bids received from independent third parties.

Heavy Maintenance

Except as described in the paragraph below, we account for heavy maintenance costs for airframes and engines using the direct expense method. Under this method, heavy maintenance costs are charged to expense upon induction, based on our best estimate of the costs. When estimating the expected cost for each Heavy Maintenance event, management considers multiple factors, including historical costs and experience, and information provided by third-party maintenance providers. These estimates may be subsequently adjusted for changes and the final determination of actual costs incurred. This method can result in expense volatility between quarterly and annual periods, depending on the number and type of Heavy Maintenance events performed.

We account for Heavy Maintenance costs for airframes and engines used in our Dry Leasing segment and engines used on our 747-8F aircraft using the deferral method. Under this method, we defer the expense recognition of scheduled Heavy Maintenance events, which are amortized over the estimated period until the next scheduled Heavy Maintenance event is required.

Income Taxes

Deferred income taxes are recognized for the tax consequences of reporting items in our income tax returns at different times than the items are reflected in our financial statements. These temporary differences result in deferred tax assets and liabilities that are calculated by applying enacted statutory tax rates applicable to future years

to differences between the financial statement carrying amounts and the tax bases of existing assets and liabilities. If necessary, deferred income tax assets are reduced by a valuation allowance to an amount that is determined to be more likely than not recoverable. We must make significant estimates and assumptions about future taxable income and future tax consequences when determining the amount, if any, of the valuation allowance.

We have recorded reserves for income taxes that may become payable in future years. Although management believes that its positions taken on income tax matters are reasonable, we have nevertheless established tax reserves in recognition that various taxing authorities may challenge certain of the positions taken by us, potentially resulting in additional liabilities for taxes.

Goodwill

Goodwill represents the excess of an acquisition's purchase price over the fair value of the identifiable net assets acquired and liabilities assumed. Goodwill is not amortized, but tested for impairment annually during the fourth quarter of each year, or more frequently if certain events or circumstances indicate that an impairment loss may have been incurred. We may elect to perform a qualitative analysis on the reporting unit that has goodwill to determine whether it is more likely than not that fair value of the reporting unit is less than its carrying value. Under the qualitative approach, we consider various market factors to determine whether events and circumstances have affected the fair value of the reporting unit. If we determine that it is more likely than not that the reporting unit's fair value is less than its carrying amount, or if we elect not to perform a qualitative analysis, we perform a quantitative analysis to determine whether any goodwill impairment exists.

Fair value is determined using a discounted cash flow analysis based on key assumptions including, but not limited to, (i) a projection of revenues, expenses and other cash flows; (ii) terminal period earnings; and (iii) an assumed discount rate. If the fair value of the reporting unit is less than the carrying amount, the difference is written off as an impairment up to the carrying amount of goodwill.

Legal and Regulatory Matters

We are party to legal and regulatory proceedings with respect to a variety of matters in multiple jurisdictions. We evaluate the likelihood of an unfavorable outcome of these proceedings each quarter. Our judgments are subjective and are based on the status of the legal or regulatory proceedings, the merits of our defenses and consultation with legal counsel.

Recent Accounting Pronouncements

See Note 2 to our Financial Statements for a discussion of recent accounting pronouncements.

ITEM 7A. QUANTITATIVE AND QUALITATIVE DISCLOSURES ABOUT MARKET RISK

We currently do not hedge against foreign currency fluctuations or aircraft fuel. The potential loss arising from adverse changes to the price and availability of aircraft fuel and interest rates is discussed below. The sensitivity analyses presented herein do not consider the effects that such adverse changes might have on our overall financial performance, nor do they consider additional actions we may take to mitigate our exposure to such changes.

Aircraft Fuel. Our results of operations are affected by changes in the price and availability of aircraft fuel. Our exposure to fluctuations in fuel price is limited to the commercial portion of our Charter business only, but this risk is partially mitigated by using indexed fuel price adjustments for certain commercial charter contracts. The ACMI and Dry Leasing segments have no direct fuel price exposure because the related contracts require our customers to pay for aircraft fuel. Similarly, we generally have no fuel price risk for AMC charters because the price is set under our contract with the AMC, and we receive or make payments to adjust for price increases and decreases from the contractual rate.

Foreign Currency. We have limited exposure to market risk from changes in foreign currency exchange rates, interest rates and equity prices that could affect our results of operations and financial condition. Our largest exposure comes from the Brazilian real.

Stock Price. Our earnings are affected by changes in our common stock price due to the impact those changes have on the fair value of our liability for warrants issued to a customer (See Note 8 to our Financial Statements for a description of the warrants). As of December 31, 2020, our customer warrant liability was \$31.5 million. If our stock price would have increased or decreased resulting in a hypothetical 20% change in the fair value of the customer warrant liability as of December 31, 2020, we would have recognized an additional unrealized loss or gain of approximately \$6.3 million in 2020.

ITEM 8. FINANCIAL STATEMENTS AND SUPPLEMENTARY DATA

Report of Independent Registered Public Accounting Firm.	52
Consolidated Balance Sheets as of December 31, 2020 and 2019	55
Consolidated Statements of Operations for the years ended December 31, 2020, 2019 and 2018	56
Consolidated Statements of Comprehensive Income (Loss) for the years ended December 31, 2020, 2019 and 2018	57
Consolidated Statements of Cash Flows for the years ended December 31, 2020, 2019 and 2018	58
Consolidated Statements of Stockholders' Equity for the years ended December 31, 2020, 2019 and 2018	59
Notes to Consolidated Financial Statements	60

Report of Independent Registered Public Accounting Firm

To the Board of Directors and Stockholders of Atlas Air Worldwide Holdings, Inc.

Opinions on the Financial Statements and Internal Control over Financial Reporting

We have audited the accompanying consolidated balance sheets of Atlas Air Worldwide Holdings, Inc. and its subsidiaries (the "Company") as of December 31, 2020 and 2019, and the related consolidated statements of operations, of comprehensive income (loss), of stockholders' equity and of cash flows for each of the three years in the period ended December 31, 2020, including the related notes (collectively referred to as the "consolidated financial statements"). We also have audited the Company's internal control over financial reporting as of December 31, 2020, based on criteria established in *Internal Control - Integrated Framework* (2013) issued by the Committee of Sponsoring Organizations of the Treadway Commission (COSO).

In our opinion, the consolidated financial statements referred to above present fairly, in all material respects, the financial position of the Company as of December 31, 2020 and 2019, and the results of its operations and its cash flows for each of the three years in the period ended December 31, 2020 in conformity with accounting principles generally accepted in the United States of America. Also in our opinion, the Company maintained, in all material respects, effective internal control over financial reporting as of December 31, 2020, based on criteria established in *Internal Control - Integrated Framework* (2013) issued by the COSO.

Change in Accounting Principle

As discussed in Note 2 to the consolidated financial statements, the Company changed the manner in which it accounts for leases in 2019.

Basis for Opinions

The Company's management is responsible for these consolidated financial statements, for maintaining effective internal control over financial reporting, and for its assessment of the effectiveness of internal control over financial reporting, included in Management's Report on Internal Control over Financial Reporting appearing under Item 9A. Our responsibility is to express opinions on the Company's consolidated financial statements and on the Company's internal control over financial reporting based on our audits. We are a public accounting firm registered with the Public Company Accounting Oversight Board (United States) (PCAOB) and are required to be independent with respect to the Company in accordance with the U.S. federal securities laws and the applicable rules and regulations of the Securities and Exchange Commission and the PCAOB.

We conducted our audits in accordance with the standards of the PCAOB. Those standards require that we plan and perform the audits to obtain reasonable assurance about whether the consolidated financial statements are free of material misstatement, whether due to error or fraud, and whether effective internal control over financial reporting was maintained in all material respects.

Our audits of the consolidated financial statements included performing procedures to assess the risks of material misstatement of the consolidated financial statements, whether due to error or fraud, and performing procedures that respond to those risks. Such procedures included examining, on a test basis, evidence regarding the amounts and disclosures in the consolidated financial statements. Our audits also included evaluating the accounting principles used and significant estimates made by management, as well as evaluating the overall presentation of the consolidated financial statements. Our audit of internal control over financial reporting included obtaining an understanding of internal control over financial reporting, assessing the risk that a material weakness exists, and testing and evaluating the design and operating effectiveness of internal control based on the assessed risk. Our audits also included performing such other procedures as we considered necessary in the circumstances. We believe that our audits provide a reasonable basis for our opinions.

Definition and Limitations of Internal Control over Financial Reporting

A company's internal control over financial reporting is a process designed to provide reasonable assurance regarding the reliability of financial reporting and the preparation of financial statements for external purposes in accordance with generally accepted accounting principles. A company's internal control over financial reporting includes those policies and procedures that (i) pertain to the maintenance of records that, in reasonable detail, accurately and fairly reflect the transactions and dispositions of the assets of the company; (ii) provide reasonable assurance that transactions are recorded as necessary to permit preparation of financial statements in accordance with generally accepted accounting principles, and that receipts and expenditures of the company are being made only in accordance with authorizations of management and directors of the company; and (iii) provide reasonable assurance regarding prevention or timely detection of unauthorized acquisition, use, or disposition of the company's assets that could have a material effect on the financial statements.

Because of its inherent limitations, internal control over financial reporting may not prevent or detect misstatements. Also, projections of any evaluation of effectiveness to future periods are subject to the risk that controls may become inadequate because of changes in conditions, or that the degree of compliance with the policies or procedures may deteriorate.

Critical Audit Matters

The critical audit matter communicated below is a matter arising from the current period audit of the consolidated financial statements that was communicated or required to be communicated to the audit committee and that (i) relates to accounts or disclosures that are material to the consolidated financial statements and (ii) involved our especially challenging, subjective, or complex judgments. The communication of critical audit matters does not alter in any way our opinion on the consolidated financial statements, taken as a whole, and we are not, by communicating the critical audit matter below, providing a separate opinion on the critical audit matter or on the accounts or disclosures to which it relates.

Heavy Maintenance Costs

As described in Note 2 to the consolidated financial statements, the Company accounts for heavy maintenance costs for airframes and engines using the direct expense method, except for airframes and engines used in the Dry Leasing segment and engines used on 747-8F aircraft, which are accounted for using the deferral method. Under the direct expense method, heavy maintenance costs are charged to expense upon induction, based on management's best estimate of the costs. Under the deferral method, the Company defers the expense recognition of scheduled heavy maintenance events, which are amortized over the estimated period until the next scheduled heavy maintenance event is required. Heavy maintenance costs are included in operating expenses and are presented as a component of the maintenance, materials and repairs expense of \$506.3 million for the year ended December 31, 2020. Accrued heavy maintenance is included in accrued liabilities and represents a significant portion of the maintenance accruals of \$142.4 million (which includes heavy maintenance costs that are direct expensed, deferred, or accounted for as capital expenditures) as of December 31, 2020. When estimating the expected cost for each heavy maintenance event, management considers multiple factors, including historical costs and experience and information provided by third party maintenance providers. These estimates may be subsequently adjusted for changes and the final determination of actual costs incurred.

The principal considerations for our determination that performing procedures relating to heavy maintenance costs is a critical audit matter are (i) the significant judgment by management when developing the estimated costs for heavy maintenance events, which in turn led to (ii) a high degree of auditor judgment, subjectivity, and effort in performing procedures and evaluating audit evidence relating to the estimated costs for uncompleted heavy maintenance events and management's significant assumptions related to historical costs and experience and information provided by third party maintenance providers.

Addressing the matter involved performing procedures and evaluating audit evidence in connection with forming our overall opinion on the consolidated financial statements. These procedures included testing the effectiveness of controls relating to the accounting for heavy maintenance costs, including controls over management's process to estimate and monitor the costs of uncompleted heavy maintenance events. These procedures also included, among

others, testing management's process for developing the estimated costs for uncompleted heavy maintenance events. This included evaluating the appropriateness of the methods and reasonableness of the significant assumptions used by management in developing the estimated costs for uncompleted heavy maintenance events, testing the completeness and accuracy of historical costs and experience data used in the estimate, and assessing management's process for monitoring the estimated costs of ongoing heavy maintenance events. Evaluating management's assumptions related to historical costs and experience and information provided by third party maintenance providers involved evaluating whether the assumptions were reasonable considering (i) past performance of comparable heavy maintenance events, (ii) testing information from third party maintenance providers on a sample basis, and (iii) whether the assumptions were consistent with evidence obtained in other areas of the audit, such as testing for unrecorded liabilities and subsequent event procedures.

/s/ PricewaterhouseCoopers LLP New York, New York February 18, 2021

We have served as the Company's auditor since 2007.

Atlas Air Worldwide Holdings, Inc. Consolidated Balance Sheets

(in thousands, except share data)

	De	ecember 31, 2020	Do	ecember 31, 2019
Assets				
Current Assets				
Cash and cash equivalents	\$	845,589	\$	103,029
Restricted cash		10,692		10,401
Short-term investments		-		879
Accounts receivable, net of allowance of \$1,233 and \$1,822, respectively		265,521		290,119
Prepaid expenses, assets held for sale and other current assets		95,919		228,103
Total current assets		1,217,721		632,531
Property and Equipment				
Flight equipment		5,061,387		4,880,424
Ground equipment		86,670		83,584
Less: accumulated depreciation		(1,147,613)		(977,883)
Flight equipment modifications in progress		110,150		67,101
Property and equipment, net		4,110,594		4,053,226
Other Assets				
Operating lease right-of-use assets		255,805		231,133
Deferred costs and other assets		374,242		391,895
Intangible assets, net and goodwill		70,826		76,856
Total Assets	\$	6,029,188	\$	5,385,641
Liabilities and Equity				
Current Liabilities	¢.	107.604	¢.	70.692
Accounts payable	\$	107,604	\$	79,683
Accrued liabilities		583,160		481,725
Current portion of long-term debt and finance leases		298,690		395,781
Current portion of long-term operating leases		157,732		141,973
Total current liabilities		1,147,186		1,099,162
Other Liabilities		2 020 451		1 004 002
Long-term debt and finance leases		2,020,451		1,984,902
Long-term operating leases		318,850		392,832
Deferred taxes		203,586		74,040
Financial instruments and other liabilities		77,576		42,526
Total other liabilities		2,620,463		2,494,300
Commitments and contingencies				
Equity Stockholders' Equity				
Preferred stock, \$1 par value; 10,000,000 shares authorized; no				
shares issued		_		_
Common stock, \$0.01 par value; 100,000,000 shares authorized;				
32,877,533 and 31,048,842 shares issued, 27,517,297 and 25,870,876				
shares outstanding (net of treasury stock), as of December 31, 2020				
and December 31, 2019, respectively		329		310
Additional paid-in capital		873,874		761,715
Treasury stock, at cost; 5,360,236 and 5,177,966 shares, respectively		(217,889)		(213,871)
Accumulated other comprehensive loss		(1,904)		(2,818)
Retained earnings		1,607,129		1,246,843
Total stockholders' equity		2,261,539		1,792,179
Total Liabilities and Equity	\$	6,029,188	\$	5,385,641
2 cm2 2 ma 2 que	Ψ	0,027,100	Ψ	2,202,011

Atlas Air Worldwide Holdings, Inc. Consolidated Statements of Operations (in thousands, except per share data)

	For the Years Ended December 31					31,		
		2020		2019		2018		
Operating Revenue	\$	3,211,116	\$	2,739,189	\$	2,677,724		
Operating Expenses								
Salaries, wages and benefits		737,963		599,811		536,120		
Maintenance, materials and repairs		506,297		381,701		359,300		
Aircraft fuel		440,649		483,827		467,569		
Depreciation and amortization.		257,672		251,097		217,340		
Navigation fees, landing fees and other rent		155,107		144,809		158,911		
Travel		154,792		189,211		166,487		
Passenger and ground handling services		138,822		130,698		118,973		
Aircraft rent		96,865		155,639		162,444		
Loss (gain) on disposal of aircraft		(7,248)		5,309		_		
Special charge		16,265		638,373		9,374		
Transaction-related expenses		2,780		4,164		2,111		
Other		216,384		215,521		195,553		
Total Operating Expenses		2,716,348		3,200,160		2,394,182		
Operating Income (Loss)		494,768		(460,971)		283,542		
Non-operating Expenses (Income)								
Interest income		(1,076)		(4,296)		(6,710)		
Interest expense		114,635		120,330		119,378		
Capitalized interest		(925)		(2,274)		(4,727)		
Loss on early extinguishment of debt		81		804		-		
Unrealized loss (gain) on financial instruments		71,053		(75,109)		(123,114)		
Other income, net		(185,742)		(27,668)		(10,659)		
Total Non-operating Expenses (Income)		(1,974)		11,787		(25,832)		
Income (loss) from continuing operations before income taxes		496,742		(472,758)		309,374		
Income tax expense (benefit)		136,456		(179,645)		38,727		
Income (loss) from continuing operations, net of taxes		360,286		(293,113)		270,647		
Loss from discontinued operations, net of taxes						(80)		
Net Income (Loss)	\$	360,286	\$	(293,113)	\$	270,567		
Earnings (Loss) per share from continuing operations:	Ф	12.64	Φ.	(11.25)	Ф	10.60		
Basic Diluted	\$	13.64	\$	(11.35)	\$	5.22		
	Ψ	13.30	Ψ	(11.55)	Ψ	3.22		
Loss per share from discontinued operations: Basic	\$		\$		\$	(0.00)		
Diluted	\$	_	\$	_	\$	(0.00)		
Earnings (loss) per share: Basic.	•	13.64	•	(11.25)	•	10.60		
	Φ	13.64	\$ \$	(11.35)	Φ.	10.60		
Diluted	Φ	13.30	3	(11.35)	Ф	5.22		
Basic		26,408		25,828		25,542		
Diluted		26,690		25,828		28,281		
	=		_					

Atlas Air Worldwide Holdings, Inc. Consolidated Statements of Comprehensive Income (Loss) (in thousands)

	For the Years Ended December 31,						
		2020		2019		2018	
Net Income (Loss)	\$	360,286	\$	(293,113)	\$	270,567	
Other comprehensive income:							
Reclassification to interest expense		1,178		1,336		1,485	
Income tax benefit		(264)		(322)		(354)	
Other comprehensive income		914		1,014		1,131	
Comprehensive Income (Loss)	\$	361,200	\$	(292,099)	\$	271,698	

Atlas Air Worldwide Holdings, Inc. Consolidated Statements of Cash Flows

(in thousands)

	For the Y	mbe	ber 31,		
	2020		2019		2018
Operating Activities:	0.0000	Φ.	(202.112)		250 645
Income (loss) from continuing operations, net of taxes	\$ 360,286	\$	(293,113)	\$	270,647
Less: Loss from discontinued operations, net of taxes	260 206		(202 112)		(80)
Net Income (Loss)	360,286		(293,113)		270,567
Adjustments to reconcile Net Income (Loss) to net cash provided by operating activities:					
Depreciation and amortization	328,101		316,821		265,553
Accretion of debt securities discount	(2)		(244)		(888)
Provision for expected credit losses	463		41		12
Loss on early extinguishment of debt	81		804		-
Special charge, net of cash payments	16,265		638,373		9,374
Unrealized loss (gain) on financial instruments	71,053		(75,109)		(123,114)
Loss (gain) on disposal of aircraft	(7,248)		5,309		-
Deferred taxes	133,598		(180,553)		42,580
Stock-based compensation	21,997		25,189		20,305
Changes in:					
Accounts receivable	26,132		(22,524)		(74,038)
Prepaid expenses, current assets and other assets	(56,716)		(66,843)		(57,081)
Accounts payable, accrued liabilities and other liabilities	115,532		(47,807)		72,310
Net cash provided by operating activities	1,009,542		300,344		425,580
Investing Activities:					
Capital expenditures	(78,933)		(133,554)		(114,415)
Payments for flight equipment and modifications	(184,273)		(214,236)		(599,401)
Investment in joint ventures	(9,298)		(2,028)		(1,050)
Proceeds from insurance	-		38,133		-
Proceeds from investments	881		15,624		13,604
Proceeds from disposal of aircraft	126,335		10,300		
Net cash used for investing activities	(145,288)		(285,761)		(701,262)
Financing Activities:					
Proceeds from debt issuance	417,733		115,992		471,625
Payment of debt issuance costs	(6,100)		(2,404)		(9,622)
Payments of debt and finance lease obligations	(429,749)		(344,674)		(250,015)
Proceeds from revolving credit facility	75,000		100,000		135,000
Payment of revolving credit facility	(175,000)		-		(135,000)
Customer maintenance reserves and deposits received	15,168		14,736		15,590
Customer maintenance reserves paid	(14,437)		(8,174)		(250)
Treasury shares withheld for payment of taxes			(9,370)		(10,769)
Net cash provided by (used for) financing activities	(121,403)		(133,894)		216,559
Net increase (decrease) in cash, cash equivalents and restricted cash	742,851		(119,311)		(59,123)
Cash, cash equivalents and restricted cash at the beginning of period	113,430		232,741		291,864
Cash, cash equivalents and restricted cash at the end of period	\$ 856,281	\$	113,430	\$	232,741
Noncash Investing and Financing Activities:					
Acquisition of property and equipment included in Accounts payable and accrued liabilities	\$ 36,619	\$	37,390	\$	23,498
Acquisition of property and equipment acquired under operating leases		\$	28,827	\$	_
Acquisition of flight equipment under finance lease		_		<u> </u>	
		\$	10,825	\$	
Customer maintenance reserves settled with sale of aircraft		\$		\$	
Issuance of shares related to settlement of warrant liability	\$ 49,545	\$		\$	

Atlas Air Worldwide Holdings, Inc. Consolidated Statements of Stockholders' Equity (in thousands, except share data)

	Common Stock	Treasury Stock	Additional Paid-In Capital	Accumulated Other Comprehensive Loss	Retained Earnings	Total Equity
Balance at December 31, 2017	\$ 301	\$ (193,732)	\$ 715,735	\$ (3,993)	\$1,271,545	\$1,789,856
Net Income	_	-	-	-	270,567	270,567
Other comprehensive income	_	_	_	1,131	-	1,131
Cumulative effect of change in accounting principle		_	_	-	(3,126)	(3,126)
Stock-based compensation		_	20,305	_	-	20,305
Treasury shares 180,084 withheld for payment of			,			,
taxes	-	(10,769)	-	-	-	(10,769)
Issuance of 477,923 shares of restricted stock	5	-	(5)	-	-	-
Reclassification of tax effect on other comprehensive						
loss	-	-	-	(970)	970	-
Balance at December 31, 2018	\$ 306	\$ (204,501)	\$ 736,035	\$ (3,832)	\$1,539,956	\$2,067,964
Net Loss	-	-	-	-	(293,113)	(293,113)
Other comprehensive income	-	-	-	1,014	-	1,014
Stock-based compensation	-	-	25,189	-	-	25,189
Issuance of warrants	-	-	495	-	-	495
Treasury shares of 185,688 withheld for payment of						
taxes	-	(9,370)	-	-	-	(9,370)
Issuance of 466,271 shares of restricted stock	4		(4)			
Balance at December 31, 2019	\$ 310	\$ (213,871)	\$ 761,715	\$ (2,818)	\$1,246,843	\$1,792,179
Net Income	-	-	-	-	360,286	360,286
Other comprehensive income	-	-	-	914	-	914
Stock-based compensation	-	-	21,997	-	-	21,997
Issuance of warrants	-	-	40,636	-	-	40,636
Treasury shares of 182,270 withheld for payment of						
taxes	-	(4,018)	-	-	-	(4,018)
Issuance of 1,375,421 shares related to settlement of						
warrant	14	-	49,531	-	-	49,545
Issuance of 453,270 shares of restricted stock			(5)			
Balance at December 31, 2020	\$ 329	\$ (217,889)	\$ 873,874	\$ (1,904)	\$1,607,129	\$2,261,539

Atlas Air Worldwide Holdings, Inc. Notes to Consolidated Financial Statements December 31, 2020

1. Basis of Presentation

Our consolidated financial statements include the accounts of the holding company, Atlas Air Worldwide Holdings, Inc. ("AAWW"), and its consolidated subsidiaries. AAWW is the parent company of Atlas Air, Inc. ("Atlas") and Southern Air Holdings, Inc. ("Southern Air"). AAWW is also the parent company of several subsidiaries related to our dry leasing services (collectively referred to as "Titan"). AAWW has a 51% equity interest and 75% voting interest in Polar Air Cargo Worldwide, Inc. ("Polar"). We record our share of Polar's results under the equity method of accounting.

Intercompany accounts and transactions have been eliminated. We account for investments in entities under the equity method of accounting when we hold between 20% and 50% ownership in the entity and exercise significant influence or when we are not the primary beneficiary of a variable interest entity. The terms "we," "us," "our," and the "Company" mean AAWW and all entities included in its consolidated financial statements.

We provide outsourced aircraft and aviation operating services throughout the world, serving Africa, Asia, Australia, Europe, the Middle East, North America and South America through: (i) contractual service arrangements, including those through which we provide aircraft to customers and value-added services, including crew, maintenance and insurance ("ACMI"), as well as those through which we provide crew, maintenance and insurance, but not the aircraft ("CMI"); (ii) cargo and passenger charter services ("Charter"); and (iii) dry leasing aircraft and engines ("Dry Leasing" or "Dry Lease").

Except for per share data, all dollar amounts are in thousands unless otherwise noted.

2. Summary of Significant Accounting Policies

Use of Estimates

The preparation of financial statements in conformity with accounting principles generally accepted in the United States of America ("GAAP") requires us to make estimates and judgments that affect the amounts reported in these financial statements and the related disclosures. Actual results may differ from those estimates. Estimates are used in determining, among other items, asset lives and residual values, cash flows and fair values for impairments, operating lease right-of-use assets, heavy maintenance costs, income tax accounting, business combinations, intangible assets, warrants, contingent liabilities (including, but not limited to litigation accruals), valuation allowances (including, but not limited to, those related to receivables, expendable parts inventory and deferred taxes), revenue, long-term incentive compensation and self-insured employee benefit accruals.

Revenue Recognition

ACMI and CMI Services

Our performance obligations under ACMI contracts involve outsourced cargo and passenger aircraft operating services, including the provision of an aircraft, crew, maintenance and insurance. Our performance obligations under CMI contracts also involve outsourced aircraft operating services, generally including the provision of crew, line maintenance and insurance, but not the aircraft. ACMI and CMI contracts generally provide for the transfer of the benefits from these performance obligations on a combined basis through the operation of the aircraft over time. The time interval between when an aircraft departs the terminal until it arrives at the destination terminal is measured in hours and called "Block Hours." Customers assume fuel, demand and price risk. Generally, customers are also responsible for landing, navigation and most other operational fees and costs and, in the case of CMI customers, the provision of the aircraft and heavy and non-heavy maintenance. When we act as an agent for costs reimbursed by customers, such reimbursed amounts are recorded as Operating Revenue, net of the related costs, when the costs are incurred. When we are responsible for any of these costs, such reimbursed amounts are recorded as Operating Revenue and the costs are recorded as Operating Expenses as incurred.

Revenue from ACMI and CMI contracts is typically recognized over time as the services are performed based on Block Hours operated on behalf of a customer during a given month. Revenue for contracts with scheduled rate changes, excluding inflationary adjustments, is recognized over the term of the contract using an estimated average rate per Block Hour, which requires significant judgment to estimate the total number of Block Hours expected. Any revenue adjustments, including those related to minimum contracted Block Hour guarantees and on-time performance targets, are recognized over the applicable measurement period for the adjustment.

ACMI and CMI customers are generally billed monthly based on Block Hours operated on behalf of a customer during a given month, as defined contractually. Payment terms and conditions vary by contract, although terms generally require partial payment for minimum contracted Block Hour guarantees in advance of the services being provided. Since advance payments are typically made shortly before the services are performed, such payments are not considered significant financing components.

Charter Services

Our performance obligations under Charter contracts involve the provision of cargo and passenger aircraft charter services to customers, including the U.S. Military Air Mobility Command ("AMC"), brokers, freight forwarders, direct shippers, airlines, e-commerce retailers, manufacturers, sports teams and fans, and private charter customers. Our obligations are for one or more flights based on a specific origin and destination. We also provide limited airport-to-airport cargo services to select markets, including several cities in South America. The customer pays a fixed charter fee or a variable fee generally based on the weight of cargo flown and we typically bear all direct operating costs for both cargo and passenger charters, which include fuel, insurance, landing and navigation fees, and most other operational fees and costs. When we purchase cargo capacity from our ACMI customers for Charter flights, we are responsible for selling the capacity we purchase. We record revenue related to such purchased capacity as part of Charter revenue and record the related expenses in Navigation fees, landing fees and other rent.

Revenue from Charter contracts is typically recognized over time as the services are performed based on Block Hours operated on behalf of a customer. Any revenue adjustments related to on-time performance targets with the AMC are recognized over the applicable measurement period for the adjustment. We generally expense sales commissions when incurred because the amortization period is less than one year. Payment terms and conditions vary by charter contract, although many contracts require payment in advance of the services being provided. Since advance payments are typically made shortly before the services are performed, such payments are not considered significant financing components.

Dry Leasing

Our performance obligations under Dry Lease contracts involve the provision of aircraft and engines to customers for compensation that is typically based on a fixed monthly amount and all are accounted for as operating leases. We record Dry Lease rental income from fixed payments on a straight-line basis over the term of the operating lease. Dry Lease rental income subject to adjustment based on an index is recognized on a straight-line basis over each adjustment period. Our Dry Leases typically do not contain purchase options, renewal options or residual guarantees. In addition, our Dry Leases typically do not contain early termination options. If they do, there are typically substantial termination penalties. Rentals received but unearned under the lease agreements are recorded as deferred revenue and included in Accrued liabilities until earned.

To manage our residual value risk, we require lessees to perform maintenance on the Dry Leased assets and they may also be required to make maintenance payments to us during or at the end of the lease term. When an aircraft is returned at the end of lease, if we choose not to re-lease or sell the returned aircraft, we typically have the ability to operate the aircraft in our ACMI and Charter segments.

Customer maintenance reserves are amounts received during the lease term that are subject to reimbursement to the lessee upon the completion of qualifying maintenance work on the specific Dry Leased asset and are included in Accrued liabilities. We defer revenue recognition for customer maintenance reserves until we are able to finalize the amount, if any, to be reimbursed to the lessee, which is typically at the end of the lease.

End of lease maintenance payments are amounts received upon return of the Dry Leased asset based on the utilization of the asset during the lease term. Such payments made to us are recognized as revenue at the end of the lease.

Other Services

Other services primarily include administrative and management support services and flight simulator training. Revenue for these services is recognized when the services are provided.

Cash and Cash Equivalents

Cash and cash equivalents include cash on hand, demand deposits and other cash investments that are highly liquid in nature and have original maturities of three months or less at acquisition.

Restricted Cash

Cash that is restricted under secured aircraft debt agreements, whereby it can only be used to make principal and interest payments on the related debt secured by those aircraft, is classified as Restricted cash.

Accounts Receivable

We perform a monthly evaluation of our accounts receivable and establish an allowance for expected credit losses based on our best estimate, using a broad range of information including historical information, current conditions and forecasts. Account balances are written off against the allowance when we determine that the receivable will not be recovered (see Note 5).

Expendable Parts

Expendable parts, materials and supplies for flight equipment are carried at average acquisition costs and are included in Prepaid expenses, held for sale and other current assets. When used in operations, they are charged to maintenance expense. Allowances for excess and obsolescence for expendable parts expected to be on hand at the date aircraft are retired from service are provided over the estimated useful lives of the related airframes and engines. These allowances are based on management estimates, which are subject to change as conditions in the business evolve. The net book value of expendable parts inventory was \$52.5 million as of December 31, 2020 and \$48.3 million at December 31, 2019, net of allowances for obsolescence of \$34.9 million at December 31, 2020 and \$30.4 million at December 31, 2019.

Property and Equipment

We record property and equipment at cost and depreciate these assets to their estimated residual values on a straight-line basis over their estimated useful lives or average remaining fleet lives. We review these assumptions at least annually and adjust depreciation on a prospective basis. Expenditures for major additions, improvements and flight equipment modifications are generally capitalized and depreciated over the shorter of the estimated life of the improvement, the modified assets' remaining life or remaining lease term. Most of our flight equipment is specifically pledged as collateral for our indebtedness.

The estimated useful lives of our property and equipment are as follows:

	Range
Flight equipment	30 to 40 years
Computer software and equipment	3 to 5 years
Ground handling equipment and other	3 to 10 years

Depreciation expense related to property and equipment was \$205.1 million in 2020, \$220.2 million in 2019 and \$196.6 million in 2018.

The net book value of flight equipment on dry lease to customers was \$1,395.8 million as of December 31, 2020 and \$1,465.1 million as of December 31, 2019. The accumulated depreciation for flight equipment on dry lease to customers was \$334.0 million as of December 31, 2020 and \$260.4 million as of December 31, 2019.

Rotable parts are recorded in Property and equipment, net, and are depreciated over their average remaining fleet lives and written off when they are determined to be beyond economic repair. The net book value of rotable parts inventory was \$278.0 million as of December 31, 2020 and \$244.8 million as of December 31, 2019.

During the fourth quarter of 2019, we recorded an impairment charge of \$33.6 million to write down certain rotable parts related to our 747-400 freighter fleet. See Note 6 for further discussion.

Committed expenditures to acquire aircraft and spare engines are expected to be \$264.7 million in 2021 and \$458.3 million in 2022. These expenditures include our January 2021 agreement to purchase four 747-8F aircraft from Boeing that are expected to be delivered from May 2022 through October 2022, spare engines, and 747-400 passenger aircraft (to be used for both replacement of older passenger aircraft in service as well as spare engines and parts).

Capitalized Interest

Interest on funds used to finance the acquisition of flight equipment up to the date the asset is ready for its intended use is capitalized and included in the cost of the asset. Included in capitalized interest is the interest paid on the purchase deposit borrowings directly associated with the acquisition of flight equipment. The remainder of capitalized interest recorded on the acquisition of flight equipment is determined by taking the weighted average cost of funds associated with our other debt and applying it against the amounts paid for flight equipment modifications and purchase deposits.

Goodwill

Goodwill represents the excess of an acquisition's purchase price over the fair value of the identifiable net assets acquired and liabilities assumed. Goodwill is not amortized, but tested for impairment annually during the fourth quarter of each year, or more frequently if certain events or circumstances indicate that an impairment loss may have been incurred. Our goodwill is not deductible for tax purposes.

We may elect to perform a qualitative analysis on the reporting unit that has goodwill to determine whether it is more likely than not that fair value of the reporting unit is less than its carrying value. If the qualitative analysis indicates that it is more likely than not that the fair value of a reporting unit is less than its carrying amount, or if we elect not to perform a qualitative analysis, we perform a quantitative analysis to determine whether a goodwill impairment exists. If the fair value of the reporting unit is less than the carrying amount, the difference is written off as an impairment up to the carrying amount of goodwill.

Fair value is determined using a discounted cash flow analysis based on key assumptions including, but not limited to, (i) a projection of revenues, expenses and other cash flows; (ii) terminal period earnings; and (iii) an assumed discount rate.

The total amount of goodwill was \$40.4 million, which is included in Intangible assets, net and goodwill in the consolidated balance sheets as of December 31, 2020 and 2019 (see Note 7). During the fourth quarter of 2020, we performed a qualitative analysis and determined that goodwill was not impaired.

Impairment of Long-Lived Assets

We record impairment charges for long-lived assets when events and circumstances indicate that the assets may be impaired, the undiscounted cash flows estimated to be generated by those assets are less than the associated carrying amount and the net book value of the assets exceeds the associated estimated fair value.

For flight equipment, operating lease right-of-use assets and finite-lived intangibles used in our ACMI and Charter segments, assets are grouped at the operating fleet level for impairment testing. For flight equipment and

finite-lived intangibles used in our Dry Leasing segment, assets are assessed at the individual aircraft or engine level for impairment testing.

For assets classified as held for sale, an impairment charge is recognized when the estimated fair value less the cost to sell the asset is less than its carrying amount.

In developing estimates for flight equipment, operating lease right-of-use assets, cash flows and our incremental borrowing rate, we use external appraisals, adjusted for maintenance condition, as necessary; bids received from independent third parties; industry data; anticipated utilization of the assets; revenue generated; associated costs; length of service and estimated residual values. See Note 6 for a discussion of impairment charges.

Variable Interest Entities and Off-Balance Sheet Arrangements

Dry Leasing Joint Venture

We hold a 10% interest in a joint venture with an unrelated third party, which we entered into in December 2019, to develop a diversified freighter aircraft dry leasing portfolio. Through Titan, we provide aircraft- and lease-management services to the joint venture for fees based upon aircraft assets under management, among other things. Our investment in the joint venture is accounted for under the equity method of accounting. Under the joint venture, we have a commitment to provide of up to \$40.0 million of capital contributions before December 2022, of which \$4.7 million has been contributed as of December 31, 2020. Our maximum exposure to losses from the entity is limited to our investment. The joint venture has third-party debt obligations of \$50.4 million that are not guaranteed by us. In November 2020, we completed a sale-leaseback transaction under an eight-year operating lease for a 777-200LRF with the joint venture and received proceeds from the sale of \$80.7 million.

The following table summarizes our transactions with our dry leasing joint venture:

	For the Years Ended December 31,								
Revenue and Expenses:		2020		2019					
Revenue from dry leasing joint venture	\$	1,256	\$	-					
Aircraft rent to dry leasing joint venture		1,275		-					
Aggregate Carrying Value of Joint Venture as of:		December 31, 2020		December 31, 2019					
Aggregate Carrying Value of Dry Leasing Joint Venture	\$	4,438	\$	1,500					

Parts Joint Venture

We hold a 50% interest in a joint venture with an unrelated third party to purchase rotable parts and provide repair services for those parts, primarily for 747-8F aircraft. The joint venture is a variable interest entity and we have not consolidated the joint venture because we are not the primary beneficiary as we do not exercise financial control. Our investment in the joint venture is accounted for under the equity method of accounting and was \$21.0 million as of December 31, 2020 and \$20.0 million as of December 31, 2019. Our maximum exposure to losses from the entity is limited to our investment, which is composed primarily of rotable inventory parts. The joint venture does not have any third-party debt obligations. We had Accounts payable to the joint venture of \$0.9 million as of December 31, 2020 and \$0.5 million as of December 31, 2019.

EETCs

A portion of our operating aircraft are owned or effectively owned and leased through trusts established specifically to purchase, finance and lease aircraft to us. In three separate transactions, we issued enhanced equipment trust certificates ("EETCs") to finance the acquisition of five 747-400F aircraft. These leasing entities meet the criteria for variable interest entities. We have not consolidated any of the aircraft-leasing trusts because we are not the primary beneficiary. We account for these leases as operating leases, see Note 10 for further discussion.

Income Taxes

Deferred income taxes are recognized for the tax consequences of reporting items in our income tax returns at different times than the items are reflected in our financial statements. These temporary differences result in deferred tax assets and liabilities that are calculated by applying enacted statutory tax rates applicable to future years to differences between the financial statement carrying amounts and the tax bases of existing assets and liabilities. If necessary, deferred income tax assets are reduced by a valuation allowance to an amount that is determined to be more likely than not recoverable. We must make significant estimates and assumptions about future taxable income and future tax consequences when determining the amount, if any, of the valuation allowance.

We have recorded reserves for income taxes that may become payable in future years. Although management believes that its positions taken on income tax matters are reasonable, we have nevertheless established tax reserves in recognition that various taxing authorities may challenge certain of the positions taken by us, potentially resulting in additional liabilities for taxes.

Heavy Maintenance

Except as described in the paragraph below, we account for heavy maintenance costs for airframes and engines using the direct expense method. Under this method, heavy maintenance costs are charged to expense upon induction, based on our best estimate of the costs after considering multiple factors, including historical costs, experience and information provided by third-party maintenance providers. These estimates may be subsequently adjusted for changes and the final determination of actual costs incurred.

We account for heavy maintenance costs for airframes and engines used in our Dry Leasing segment and engines used on our 747-8F aircraft using the deferral method. Under this method, we defer the expense recognition of scheduled heavy maintenance events, which are amortized over the estimated period until the next scheduled heavy maintenance event is required. Amortization of deferred maintenance expense is included in Depreciation and amortization. The following table provides a summary of Deferred maintenance included within Deferred costs and other assets as of December 31:

	 2020	2019
Beginning balance, net	\$ 184,279 \$	103,647
Deferred maintenance costs	50,322	113,076
Disposals	-	(10,450)
Amortization of deferred maintenance.	(43,298)	(21,994)
Ending balance, net	\$ 191,303 \$	184,279

Foreign Currency

While most of our revenues are denominated in U.S. dollars, our results of operations may be exposed to the effect of fluctuations in the U.S. dollar value of foreign currency-denominated operating revenues and expenses. Gains or losses resulting from foreign currency transactions are included within Non-operating Expense (Income).

Long-term Incentive Compensation

We have various long-term incentive compensation plans, including stock-based plans for certain employees and outside directors, which are described more fully in Note 15. We recognize compensation expense, net of estimated forfeitures, on a straight-line basis over the vesting period for each award based on the fair value on grant date. We estimate restricted stock unit forfeitures at the time of grant and periodically revise those estimates in subsequent periods if actual forfeitures differ from those estimates. As a result, we record stock-based compensation expense only for those awards that are expected to vest.

Recent Accounting Pronouncements Adopted in 2020

In November 2019, the Financial Accounting Standards Board ("FASB") amended its accounting guidance for share-based payment awards issued to a customer. The amended guidance requires share-based payment awards

issued to a customer to be recorded as a reduction of the transaction price in revenue based on the fair value at grant date and to be classified on the balance sheet using accounting guidance for stock-based compensation. The amended guidance was effective for fiscal years beginning after December 15, 2019. Effective January 1, 2020, we adopted the amended guidance and applied the modified retrospective approach to the most current period presented. As a result, \$14.6 million, or approximately 60% of our customer warrant liability of \$24.3 million related to revenue contracts, which was included in Financial instruments and other liabilities as of December 31, 2019, was reclassified as Additional paid-in capital within Total stockholders' equity on January 1, 2020. As a result, these customer warrants are no longer marked-to-market at the end of each reporting period with changes in fair value recorded as an unrealized loss (gain) on financial instruments. The amended guidance did not impact the accounting for the remaining portion of our customer warrant liability related to Dry Lease contracts, which was approximately \$9.7 million or approximately 40% of the total customer warrant liability, as of December 31, 2019. The new guidance did not impact how we account for the amortization of the customer incentive asset (see Note 8 for further discussion).

In June 2016, the FASB amended its accounting guidance for the measurement of credit losses on financial instruments. The guidance requires entities to utilize an expected credit loss model for certain financial instruments, including most trade receivables, which replaces the incurred credit loss model previously used. Under this new model, we are required to recognize estimated credit losses expected to occur over time using a broad range of information including historical information, current conditions and reasonable and supportable forecasts. Receivables related to lease contracts are not within the scope of this amended guidance. Effective January 1, 2020, we adopted the amended guidance under the modified retrospective approach and it did not have a material impact on our consolidated financial statements and related disclosures (see Note 5).

Recent Accounting Pronouncements Adopted in 2019

In February 2016, the FASB amended its accounting guidance for leases. Subsequently, the FASB issued several clarifications and updates. The guidance requires a lessee to recognize assets and liabilities on the balance sheet arising from leases with terms greater than 12 months. While lessor accounting guidance is relatively unchanged, certain amendments were made to conform with changes made to lessee accounting and the amended revenue recognition guidance. The new guidance continues to classify leases as either finance or operating, with classification affecting the presentation and pattern of expense and income recognition, in the statement of operations. It also requires additional quantitative and qualitative disclosures about leasing arrangements. We adopted the new guidance on January 1, 2019 using the modified retrospective approach, which was applied beginning on the adoption date. The adoption did not have a material effect on our consolidated statements of operations or cash flows. We recognized operating lease right-of-use assets, net of pre-existing deferred rent and operating lease intangibles, and operating lease liabilities on our consolidated balance sheets of approximately \$596.9 million and \$650.0 million, respectively, on the adoption date (see Note 10).

Recent Accounting Pronouncements Not Yet Adopted

In August 2020, the FASB amended its accounting guidance for certain financial instruments with characteristics of liabilities and equity, including convertible debt instruments. For convertible debt with a cash conversion feature, the amended guidance removes the current accounting model to separately account for the liability and equity components, which currently results in the amortization of a debt discount to interest expense. Under this amended guidance, such convertible debt will be accounted for as a single debt instrument with no amortization of a debt discount, unless certain other conditions are met. The amended guidance also requires the use of the if-converted method when calculating the dilutive impact of convertible debt on earnings per share. The amended guidance is effective as of the beginning of 2022, with early adoption permitted no earlier than the beginning of 2021. The two permitted transition methods under the guidance are the full retrospective approach, under which the guidance is applied to all periods presented, or the modified retrospective approach, under which the guidance is applied only to the most current period presented. While we are still assessing the impact the amended guidance will have on our consolidated financial statements, we plan to adopt this amended guidance at the beginning of 2022 and expect it will result in a material reclassification from equity to debt and a reduction in interest expense. In addition, the amended guidance is expected to result in a material reduction of diluted earnings per share due to the use of the if-converted method rather than the treasury method currently used to calculate the dilutive impact of convertible debt.

3. COVID-19 Pandemic

COVID-19

In December 2019, COVID-19 was first reported in China and has since spread to most other regions of the world. In March 2020, COVID-19 was determined to be a global pandemic by the World Health Organization. During 2020, this public health crisis disrupted global manufacturing, supply chains, passenger travel and consumer spending, resulting in flight cancellations by certain of our ACMI customers and lower AMC passenger flying as the military took precautionary measures to limit the movement of personnel. A reduction of available cargo capacity provided by passenger airlines and increased demand for transporting goods due to the COVID-19 pandemic also resulted in increased commercial charter cargo yields, net of fuel, during 2020. We have incurred and expect to incur significant additional costs, including premium pay for pilots operating in certain areas significantly impacted by COVID-19; other operational costs, including costs for continuing to provide a safe working environment for our employees; and higher crew costs related to increased pay rates resulting from our interim agreement with our pilots beginning in May 2020. In addition, the availability of hotels and restaurants; evolving COVID-19-related travel restrictions and health screenings; and cancellations of passenger flights by other airlines globally or airport closures have impacted and could further impact our ability to position employees to operate our aircraft.

To mitigate the impact of any COVID-19 pandemic disruptions, we have:

- significantly reduced nonessential employee travel;
- reduced the use of contractors;
- limited ground staff hiring;
- secured vendor pricing discounts for engine overhauls and other maintenance;
- implemented a number of other cost reduction initiatives;
- taken other actions, such as the sale of certain nonessential assets;
- entered into a Payroll Support Program Agreement (the "PSP Agreement") with the U.S. Department of the Treasury (the "U.S. Treasury"), with respect to payroll support funding (the "Payroll Support Program") available to cargo air carriers under the Coronavirus Aid, Relief, and Economic Security Act (the "CARES Act") (see discussion below); and
- deferred payment of the employer portion of social security taxes as provided for under the CARES Act through the end of 2020.

Payroll Support Program under the CARES Act

As of May 29, 2020 (the "PSP Closing Date"), Atlas and Southern Air (the "PSP Recipients") entered into a PSP Agreement with the U.S. Treasury. As of the PSP Closing Date, AAWW also entered into a Warrant Agreement (the "Warrant Agreement") with the U.S. Treasury, and AAWW issued a senior unsecured promissory note to the U.S. Treasury (the "Promissory Note"), with Atlas and Southern Air as guarantors.

In connection with the Payroll Support Program, we are required to comply with the relevant provisions of the CARES Act, including the requirement that funds provided pursuant to the PSP Agreement be used exclusively for the payment of certain employee wages, salaries and benefits of the PSP Recipients. The Payroll Support Program subjects the PSP Recipients and certain of their affiliates to a number of restrictions, including prohibitions against repurchasing shares in the open market of, or making dividend payments with respect to, our common stock through September 30, 2021, as well as certain limitations on executive compensation until March 24, 2022. Under the PSP Agreement, we must also maintain certain internal controls and records relating to the payroll support funding and we are subject to additional reporting obligations.

Pursuant to the PSP Agreement, the U.S. Treasury provided us with payroll support funding in three installments totaling \$406.8 million. The first installment of \$203.4 million was received on June 1, 2020, the second installment of \$101.7 million was received on June 29, 2020 and the third installment of \$101.7 million was received on July 30, 2020.

As compensation for payroll support funding under the PSP Agreement, we issued the Promissory Note to the U.S. Treasury, which provides for our unconditional promise to pay to the U.S. Treasury \$199.8 million.

The Promissory Note bears interest on the outstanding principal amount at a rate of 1.00% per annum until the fifth anniversary of the PSP Closing Date and the applicable Secured Overnight Financing Rate ("SOFR") plus 2.00% per annum thereafter, and interest accrued thereon is payable in arrears on the last business day of March and September of each year. The aggregate principal amount outstanding under the Promissory Note, together with all accrued and unpaid interest thereon and all other amounts payable under the Promissory Note, will be due and payable in May 2030. The Promissory Note contains customary representations and warranties, covenants and events of default provisions. Interest expense is recognized using the effective interest method over the term of the Promissory Note.

We may, at any time and from time to time, voluntarily prepay amounts outstanding under the Promissory Note, in whole or in part, without penalty or premium. If certain change of control triggering events occur, we would be required to prepay the aggregate outstanding principal amount of the Promissory Note within 30 days, together with any accrued interest or other amounts owing under the Promissory Note.

As compensation for payroll support funding under the PSP Agreement, we also entered into a Warrant Agreement pursuant to which we granted the U.S. Treasury warrants to acquire shares of our common stock. In connection with the three payroll support funding installments from the U.S. Treasury, we issued warrants to acquire up to 625,452 shares of our common stock.

The Warrant Agreement provides the U.S. Treasury certain registration rights with respect to each warrant and the underlying common stock. Each warrant is exercisable at an exercise price of \$31.95 per share of common stock (which was the closing price of our common stock on the Nasdaq Global Select Market on May 1, 2020) and will expire on the fifth anniversary of the issue date of such warrant. Each warrant may be settled through net share settlement or net cash settlement, at our option. Each warrant includes customary antidilution provisions and is freely transferable with registration rights. The U.S. Treasury is not permitted to vote any shares it acquires upon exercise of each warrant. The grant date fair value, as determined using the Black-Scholes model, of each warrant was recognized as Additional paid-in capital and totaled \$14.4 million. Each warrant will not be remeasured as long as it continues to meet the conditions for equity classification. As of December 31, 2020, no portion of the warrants have been exercised.

We recognized deferred grant income within Accrued liabilities for the difference between the PSP proceeds received and the amounts recognized for the Promissory Note and the Warrant Agreement for each installment. Grant income is subsequently recognized within Other income, net in the consolidated statement of operations on a pro-rata basis over the periods that the qualifying employee wages, salaries and benefits are paid. For 2020, we recognized grant income of \$151.6 million. We expect to recognize the remainder of the grant income through the first quarter of 2021.

4. DHL Investment and Polar

DHL Network Operations (USA), Inc. ("DHL"), a subsidiary of Deutsche Post AG ("DP"), holds a 49% equity interest and a 25% voting interest in Polar. Polar is a variable interest entity and we do not consolidate Polar because we are not the primary beneficiary as the risks associated with the direct costs of operation are with DHL. Under a 20-year blocked space agreement, which began in 2008 (the "BSA"), Polar provides air cargo capacity to DHL. Atlas and Polar also have a flight services agreement, whereby Atlas is compensated by Polar on a per Block Hour basis, subject to a monthly minimum Block Hour guarantee, at a predetermined rate with the opportunity for performance premiums that escalate annually. Under the flight services agreement, Atlas provides Polar with crew, maintenance and insurance for the aircraft. Under other separate agreements, we provide aircraft to Polar, and Atlas and Polar supply administrative, sales and ground support services to one another. DP has guaranteed DHL's (and Polar's) obligations under the various transaction agreements described above. AAWW has agreed to indemnify DHL for and against various obligations of Polar and its affiliates. Collectively, these agreements are referred to herein as the "DHL Agreements". The DHL Agreements provide us with a minimum guaranteed revenue stream from aircraft that have been dedicated to Polar for DHL and other customers' freight over the life of the agreements. DHL provides financial support and also assumes the risks and rewards of the operations of Polar.

In accordance with the DHL Agreements, Polar flies for DHL's transpacific express network and DHL provides financial support and assumes the risks and rewards of the operations of Polar. In addition to transpacific

routes, Polar also flies between the Asia Pacific region, the Middle East and Europe on behalf of DHL and other customers.

The BSA established DHL's capacity purchase commitments on Polar flights. The BSA gives DHL the option to terminate the agreements for convenience by giving us a one-year notice on or before October 27, 2022, which would be effective on October 27, 2023. Either party may terminate for cause (as defined) at any time. With respect to DHL, "cause" includes Polar's inability to meet certain departure and arrival criteria for an extended period of time and upon certain change-of-control events, in which case DHL may be entitled to liquidated damages from Polar. Except for any liquidated damages that we could incur as described above, we do not have any continuing financial exposure to fund debt obligations or operating losses of Polar.

Combined with Polar, we provide ACMI, CMI, Charter and Dry Leasing services to support DHL's transpacific express, North American, intra-Asian, and global networks. In addition, we fly between the Asia Pacific region, the Middle East and Europe on behalf of DHL and other customers. Atlas also provides incremental charter capacity to Polar and DHL from time to time.

The following table summarizes the aircraft types, services and number of aircraft provided to Polar and DHL as of December 31, 2020:

Aircraft	Service	Total
747-8F	ACMI	6
747-400F	ACMI	3
777-200LRF	CMI	6
777-200LRF	CMI and Dry Leasing	2
777-200LRF	Dry Leasing	2
767-300	CMI and Dry Leasing	2
767-300	CMI	2
767-200	CMI	7
Total		30

The following table summarizes our transactions with Polar:

		For t	he Years	Ended Decemb	er 31,		
Revenue and Expenses:	20	020		2019	2018		
Revenue from Polar	\$	323,907	\$	374,236	\$	412,793	
Ground handling and airport fees to Polar		3,302		2,202		2,301	
Accounts receivable/payable as of:	Decembe	er 31, 2020	Decem	nber 31, 2019			
Receivables from Polar	\$	31,079	\$	10,855			
Payables to Polar		3,477		2,161			
Aggregate Carrying Value of Polar							
Investment as of:	Decembe	er 31, 2020	Decem	ber 31, 2019			
Aggregate Carrying Value of Polar							
Investment	\$	4,870	\$	4,870			

In addition to the amounts in the table above, Atlas recognized revenue of \$226.8 million in 2020, \$101.3 million in 2019, and \$106.9 million in 2018 from flying on behalf of Polar.

5. Supplemental Balance Sheet and Cash Flow Information

Accounts Receivable

Accounts receivable, net of allowances related to customer contracts, excluding Dry Leasing contracts, was \$195.6 million as of December 31, 2020 and \$247.5 million as of December 31, 2019.

Allowance for expected credit losses, included within Accounts receivable, is as follows:

	2020		2019		2018
Beginning balance	\$	1,822	\$ 1,563	\$	1,494
Bad debt expense		463	41		12
Amounts written off, net of recoveries		(1,052)	218		57
Ending balance	\$	1,233	\$ 1,822	\$	1,563

Accrued Liabilities

Accrued liabilities consisted of the following as of December 31:

	2020	2019
Maintenance	\$ 142,374	\$ 136,315
Salaries, wages and benefits	136,753	75,719
Customer maintenance reserves	93,092	110,355
Deferred revenue	41,665	26,357
Deferred grant income	40,944	-
Aircraft fuel	24,578	28,821
Other	 103,754	 104,158
Accrued liabilities	\$ 583,160	\$ 481,725

Revenue Contract Liability

Deferred revenue for customer contracts, excluding Dry Leasing contracts, represents amounts collected from, or invoiced to, customers in advance of revenue recognition. The balance of Deferred revenue will increase or decrease based on the timing of invoices and recognition of revenue.

Significant changes in our Deferred Revenue liability balances during the year ended December 31, 2020 were as follows:

	Deferred Revenue
Balance as of December 31, 2019	\$ 19,234
Revenue recognized	(228, 365)
Amounts collected or invoiced	239,422
Balance as of December 31, 2020	\$ 30,291

Supplemental Cash Flow Information

Cash interest paid to lenders is calculated on the face amount of our various debt instruments based on the contractual interest rates in effect during each payment period.

The following table summarizes interest and income taxes paid:

	2020	2019	2018
Interest paid	\$ 76,310	\$ 88,788	\$ 86,168
Income taxes paid, net of refunds	\$ 1,170	\$ (1,715)	\$ 695

The following table provides a reconciliation of cash, cash equivalents and restricted cash reported within the consolidated balance sheets that sum to the total shown in the consolidated statements of cash flows:

	Decemb	oer 31, 2020	Decen	1ber 31, 2019
Cash and cash equivalents	\$	845,589	\$	103,029
Restricted cash		10,692		10,401
Total Cash, cash equivalents and restricted cash shown in				
Consolidated Statements of Cash Flows	\$	856,281	\$	113,430

6. Special Charge and Other Income

2020 Special Charge

As described further in the 2019 Special Charge below, we had two 737-400 passenger aircraft that were previously used for training purposes, certain spare CF6-80 engines and three aircraft in our Dry Leasing portfolio classified as held for sale as of December 31, 2019. During 2020, we received net proceeds of \$126.3 million from the completion of the sales of some of the spare CF6-80 engines and three aircraft in our Dry Leasing portfolio, and recognized a net gain of \$7.2 million. During 2020, we recognized an impairment loss of \$16.3 million related to fair value adjustments for assets held for sale, within Special charge in the consolidated statements of operations. We estimated the fair value of these assets, less costs to sell, based on bids received from independent third parties or recently completed sales. The carrying value of the assets held for sale as of December 31, 2020 was \$14.1 million, which was included within Prepaid expense, held for sale and other current assets in the consolidated balance sheets. These assets are classified as Level 3 under the fair value hierarchy as of December 31, 2020 (see Note 12). Sales of the remaining aircraft and engines held for sale are expected to be completed during 2021.

2019 Special Charge

The impact of the global airfreight environment and macroeconomic conditions, including tariffs, global trade tensions and geopolitical unrest in certain countries in South America, especially during the fourth quarter of 2019, resulted in lower 747-400 commercial cargo yields and aircraft utilization. As a result, we concluded in November 2019 that the 747-400 freighter fleet may be impaired and performed an impairment test.

Our reviews in 2019 of all other asset groups, which included the remainder of our flight equipment, did not identify any indicators of impairment. Despite the conditions described above that impacted our 747-400 freighter fleet used in our ACMI and Charter segments, demand remained strong and often increased for our other freighter fleet types used in those segments. These include 747-8F, 777-200LRF and 767-300 freighter aircraft, which are used primarily to provide ACMI and CMI services for express and e-commerce customers.

For impairment testing, we view the 747-400 freighter fleet, as well as the related engines, operating lease right-of-use assets, rotable parts, and other related equipment as one asset group. The undiscounted cash flows estimated to be generated by those assets were less than the aggregate carrying value. Therefore, we concluded that the carrying amount was no longer recoverable. Consequently, during the fourth quarter of 2019, we recorded an impairment charge of \$580.3 million to write down the 747-400 freighter asset group to its estimated fair value, which is included in Special charge included in Total operating expenses in the consolidated statements of operations.

In determining fair value, we obtained appraisals or bids from independent third parties for these assets, which considered the effects of the current market environment, age of the assets, and marketability. For rotable parts, the appraisals considered the maintenance condition of the parts. For our owned 747-400 freighter aircraft and spare engines, we made adjustments to the appraisals to reflect the impact of their current maintenance condition to determine fair value. Our estimate of fair value was not based on distressed sales or forced liquidations. The fair value for operating lease right-of-use assets was based on the present value of current market fixed lease rates utilizing our incremental borrowing rate for the remaining term of each lease. Since the fair value was determined using unobservable inputs, the asset group was classified as Level 3 under the fair value hierarchy in November 2019 (see Note 12).

During 2019, we also incurred impairment charges related to the write-down of certain CF6-80 engines in our Dry Leasing portfolio that were sold. In addition, we incurred impairment charges related to two 737-400 passenger aircraft that were previously used for training purposes, certain spare CF6-80 engines that were written down as part of the 747-400 freighter fleet discussed above and three aircraft in our Dry Leasing portfolio, which are all classified as held for sale as of December 31, 2019. Depreciation ceased on the assets when they were classified as held for sale. We estimated the fair value of these assets, less costs to sell, based on bids received from independent third parties. The carrying value of the assets held for sale as of December 31, 2019 was \$155.9 million which was included within Prepaid expense, held for sale and other current assets in the consolidated balance sheets. These assets are classified as Level 3 under the fair value hierarchy as of December 31, 2019.

The following table summarizes the Special charge in the consolidated statements of operations for the year ended December 31, 2019:

Impairment of 747-400 freighter aircraft and related assets	\$ 580,279
Impairment of assets sold, held for sale and other	58,094
Special charge	\$ 638,373

2018 Special Charge

During 2018, we recognized \$9.4 million of impairment within Special charge in the consolidated statements of operations for the write down of CF6-80 engines that were traded in as part of our engine acquisition program and had been classified as held for sale. Depreciation ceased on the engines when they were classified as held for sale. All of the engines were traded in as of December 31, 2018.

Other Income

During 2020, 2019 and 2018, we recognized refunds of \$39.5 million, \$27.6 million and \$12.4 million, respectively, related to aircraft rent paid in previous years within Other income, net in the consolidated statements of operations.

7. Intangible Assets, Net and Goodwill

The following table presents our Intangible assets, net and goodwill as of December 31:

	2020	2019
Lease intangible	\$ 54,891	\$ 54,891
Goodwill	40,361	40,361
Customer relationship	26,280	26,280
Less: accumulated amortization	(50,706)	(44,676)
	\$ 70,826	\$ 76,856

Lease intangibles resulted from the acquisition of various aircraft with in-place Dry Leases to customers on a long-term basis and are amortized on a straight-line basis over the life of the leases. Goodwill is primarily attributable to our acquisition of Southern Air in 2016 and is related to our ACMI segment. Customer relationship represents Southern Air's underlying relationship and agreements with DHL.

Amortization expense related to intangible assets was \$6.0 million in 2020, \$6.2 million in 2019 and \$8.8 million in 2018.

The estimated future amortization expense of intangible assets as of December 31, 2020 is as follows:

2021	\$ 6,030
2022	6,030
2023	4,853
2024	1,643
2025	1,643
Thereafter	10,266
Total	\$ 30,465

8. Amazon

In May 2016, we entered into certain agreements with Amazon.com, Inc. and its subsidiary, Amazon Fulfillment Services, Inc., (collectively "Amazon"), which involve, among other things, CMI operation of up to 20 Boeing 767-300 freighter aircraft for Amazon by Atlas, as well as Dry Leasing by Titan. The Dry Leases have a term of ten years from the commencement of each agreement, while the CMI operations are for seven years from the commencement of each agreement (with an option for Amazon to extend the term to ten years). Between August 2016 and November 2018, we placed all 20 767-300 freighter aircraft into service for Amazon. In February 2019, the number of 767-300 freighters in CMI and Dry Lease service for Amazon was reduced to 19 with the loss of an aircraft. In September 2019, the number of 767-300 freighters in CMI service for Amazon was reduced to 17 with the early termination of CMI services for two aircraft, which remain under dry lease.

In conjunction with the agreements entered into in May 2016, we granted Amazon a warrant providing the right to acquire up to 20% of our outstanding common shares, as of the date of the agreements, after giving effect to the issuance of shares pursuant to the warrants, at an exercise price of \$37.34 per share, as adjusted ("Warrant A"). As of December 31, 2018, this warrant to purchase 7.5 million shares, as adjusted, had vested in full. Warrant A is exercisable in accordance with its terms through May 2021. In October 2020, Amazon exercised 3,607,477 shares of Warrant A through a cashless exercise resulting in the issuance of 1,375,421 shares of our common stock. In January 2021, Amazon exercised the remaining 3,924,569 shares of Warrant A through a cashless exercise resulting in the issuance of 1,210,741 shares of our common stock.

The agreements entered into in May 2016 also provided incentives for future growth of the relationship as Amazon may increase its business with us. In that regard, we granted Amazon a warrant to acquire up to an additional 10% of our outstanding common shares, as of the date of the agreements, after giving effect to the issuance of shares pursuant to the warrants, for an exercise price of \$37.34 per share, as adjusted ("Warrant B"). This warrant to purchase 3.77 million shares, as adjusted, will vest in increments of 37,660 shares, as adjusted, each time Amazon has paid \$4.2 million of revenue to us, up to a total of \$420.0 million, for incremental business beyond the original 20 767-300 freighters. As of December 31, 2020, 451,920 shares, as adjusted, of Warrant B have vested. Upon vesting, Warrant B becomes exercisable in accordance with its terms through May 2023. As of December 31, 2020, no portion of Warrant B has been exercised. In January 2021, Amazon exercised 225,960 shares of Warrant B through a cashless exercise resulting in the issuance of 69,709 shares of our common stock.

In March 2019, we amended the agreements entered into in 2016 with Amazon, pursuant to which we began providing CMI services using Boeing 737-800 freighter aircraft provided by Amazon. The 737-800 CMI operations are for a term of seven years from the commencement of each agreement (with an option for Amazon to extend the term to ten years). As of December 31, 2020, eight 737-800 freighter aircraft were operating in CMI service. Amazon may, in its sole discretion, place up to 12 additional 737-800 freighter aircraft into service with us by May 31, 2021.

In connection with the amended agreements, we granted Amazon a warrant to acquire up to an additional 9.9% of our outstanding common shares, as of the date of the agreements, after giving effect to the issuance of shares pursuant to the warrants, for an exercise price of \$52.67 per share, as adjusted ("Warrant C"). When combined with Warrant A and Warrant B, this provided Amazon with warrants to acquire up to a total of 39.9% of our outstanding common shares, as of the date of the agreements. While Amazon would be entitled to vote the shares it owns up to 14.9% of our outstanding common shares, in its discretion, it would be required to vote any shares it owns in excess of 14.9% of our outstanding common shares in accordance with the recommendation of our

board of directors. After Warrant B has vested in full, this warrant to purchase 6.66 million shares, as adjusted, would vest in increments of 45,623 shares, as adjusted, each time Amazon has paid \$6.9 million of revenue to us, up to a total of \$1.0 billion, for incremental business beyond Warrant A and Warrant B. As of December 31, 2020, no portion of Warrant C has vested. Upon vesting, Warrant C would become exercisable in accordance with its terms through March 2026.

In May 2020, the warrants issued to the U.S. Treasury (see Note 3 for further discussion) triggered an antidilution adjustment to certain terms of the Amazon warrants as reflected above.

Upon the vesting of Warrant A in previous years, the fair value of the warrant was recognized as a customer incentive asset within Deferred costs and other assets, net and is amortized as a reduction of Operating Revenue in proportion to the amount of revenue recognized over the terms of the Dry Leases and CMI agreements. Determining the amount of amortization related to the CMI agreements requires judgment to estimate the total number of Block Hours expected over the terms of those agreements. The fair value of Warrant A was also initially recorded as a warrant liability within Financial instruments and other liabilities (the "Amazon Warrant"). The Amazon Warrant liability is marked-to-market at the end of each reporting period with changes in fair value recorded in Unrealized loss (gain) on financial instruments. See Note 12 for determination of fair value.

As described in Note 2, we adopted the new accounting guidance for share-based payment awards issued to a customer as of January 1, 2020. Under the amended guidance, approximately 60% of the Amazon Warrant liability related to the CMI agreements as of January 1, 2020 was reclassified to Additional paid-in capital and will no longer be marked-to-market at the end of each reporting period. The amended guidance does not impact the accounting for the remaining portion of the Amazon Warrant liability related to Dry Lease contracts. We recognized a net unrealized loss of \$71.1 million in 2020 and net unrealized gains of \$75.1 million in 2019 and \$123.1 million in 2018 on the Amazon Warrant. The fair value of the Amazon Warrant liability was \$31.5 million as of December 31, 2020 and \$24.3 million as of December 31, 2019. In January 2021, the Amazon Warrant liability was fully settled due to the cashless exercise of the remaining shares of Warrant A described above.

When it becomes probable that an increment of either Warrant B or C will vest and the related revenue begins to be recognized, the grant date fair value of such portion is recognized as a customer incentive asset within Deferred costs and other assets, net and is amortized as a reduction of Operating Revenue in proportion to the amount of related revenue recognized. The grant date fair value of such increment is also recorded as Additional paid-in capital. At the time of vesting, any amounts recorded in Additional paid-in capital related to Dry Lease contracts would be reclassified to the Amazon Warrant liability.

We amortized \$39.1 million, \$33.1 million and \$16.2 million of the customer incentive asset as a reduction of Operating Revenue for 2020, 2019 and 2018 respectively. Amortization of the customer incentive asset in 2019 included \$6.4 million of accelerated amortization related to a 767-300 aircraft that is no longer in CMI service.

Customer incentive asset included within Deferred costs and other assets is as follows:

	2020		2020 2019	
Beginning balance	\$	152,534	\$	184,720
Initial value for vested portion of warrant		11,832		949
Amortization of customer incentive asset		(39,090)		(33,135)
Ending balance	\$	125,276	\$	152,534

9. Debt

Our debt obligations, as of December 31:

			2020	2019			
	Range of Maturity Dates	Interest Rates (1)	Balance	Interest Rates (1)	Balance		
Ex-Im Guaranteed Notes	2024 to 2025	1.90%	\$ 307,223	1.90%	\$ 396,632		
Term loans	2021 to 2030	3.94%	1,229,739	4.13%	1,319,754		
Private Placement Facility	2025 to 2026	3.33%	98,070	3.26%	113,997		
Convertible Notes	2022 to 2024	2.04%	513,500	2.04%	513,500		
Revolving Credit Facility	2022	-	-	3.54%	100,000		
Promissory Note	2030	1.00%	199,832	-			
Total principal amount of debt			2,348,364		2,443,883		
Less: unamortized debt discount and issuance costs			(79,905)		(103,711)		
Total debt			2,268,459		2,340,172		
Less current portion of debt			(276,990)		(384,895)		
Long-term debt			\$ 1,991,469		\$ 1,955,277		

2020

2010

(1) Interest rates reflect weighted-average rates as of year-end.

Many of our financing instruments have cross-default provisions and contain limitations on our ability to, among other things, consummate certain asset sales, merge or consolidate with any other person or sell, assign, transfer, lease, convey or otherwise dispose of all or substantially all of our assets.

Description of our Debt Obligations

Ex-Im Guaranteed Notes

We have issued various notes guaranteed by the Export-Import Bank of the United States ("Ex-Im Bank"), each secured by a mortgage on a 747-8F or 777-200LRF aircraft (the "Ex-Im Guaranteed Notes"). In connection with the issuance of Ex-Im Guaranteed Notes, we paid usual and customary commitment and other fees associated with this type of financing. In addition, there are customary covenants, events of default and certain operating conditions that we must meet for the Ex-Im Guaranteed Notes. These notes accrue interest at a fixed rate with principal and interest payable quarterly.

Term Loans

We have entered into various term loans to finance the purchase of aircraft, passenger-to-freighter conversion of aircraft, and for GEnx engine performance upgrade kits and overhauls. Each term loan requires payment of principal and interest quarterly in arrears, and certain term loans require lump-sum principal payments at maturity. Funds drawn under each term loan are subject to usual and customary fees, and funds drawn typically bear interest at a fixed rate. Each facility is guaranteed by us and subject to customary covenants and events of default.

The following table summarizes the terms for each term loan entered into during 2020 (in millions):

	Issue Date	Face Value	Collateral Type	Original Term	Fixed Interest Rate
First 2020 Term Loan	February 2020	\$ 82.0	777-200	126 months	3.27%
Second 2020 Term Loan	February 2020	82.0	777-200	130 months	3.28%
Third 2020 Term Loan	April 2020	14.6	None	60 months	1.15%
Fourth 2020 Term Loan	August 2020	22.9	None	60 months	0.95%
Fifth 2020 Term Loan	October 2020	16.3	None	60 months	0.90%
Total		\$ 217.8			

Promissory Note

See Note 3 for a discussion of the Promissory Note we issued to the U.S. Treasury during 2020.

Private Placement Facility

In September 2017, we entered into a debt facility for a total of \$145.8 million through private placement to finance the purchase and passenger-to-freighter conversion of six 767-300 freighter aircraft dry leased to a customer (the "Private Placement Facility"). The Private Placement Facility consists of six separate loans (the "Private Placement Loans"). Each Private Placement Loan is comprised of an equipment note and an equipment term loan, both secured by the cash flows from a 767-300 freighter aircraft dry lease and the underlying aircraft. The equipment notes require payment of principal and interest at a fixed interest rate. The equipment term loans accrue interest, at a fixed rate, which is added to the principal balance outstanding until each equipment note is paid in full. Subsequently, the equipment term loans require payment of principal and interest over the remaining term of the loans. The Private Placement Loans are cross-collateralized, but not cross-defaulted, with each other and, except for certain specified events, are not cross-defaulted with other debt facilities of the Company.

In connection with entry into the Private Placement Facility, we paid usual and customary commitment and other fees associated with this type of financing. The Private Placement Facility is guaranteed by us and subject to customary covenants and events of default.

Convertible Notes

In May 2017, we issued \$289.0 million aggregate principal amount of convertible senior notes that mature on June 1, 2024 (the "2017 Convertible Notes") in an underwritten public offering. In June 2015, we issued \$224.5 million aggregate principal amount of convertible senior notes that mature on June 1, 2022 (the "2015 Convertible Notes") in an underwritten public offering. The 2017 Convertible Notes and the 2015 Convertible Notes (collectively, the "Convertible Notes") are senior unsecured obligations and accrue interest payable semiannually on June 1 and December 1 of each year. The Convertible Notes are due on their respective maturity dates, unless earlier converted or repurchased pursuant to their respective terms.

The following table lists certain key terms for the Convertible Notes:

	2015		2017
	 Convertible Note		Convertible Note
Fixed interest rate	2.25%	ó	1.88%
Earliest conversion date	September 1, 2021		September 1, 2023
Initial conversion price per share	\$ 74.05	\$	61.08
Conversion rate (shares for each \$1,000 of principal)	13.5036		16.3713

During 2017, we used the majority of the net proceeds from the 2017 Convertible Notes to repay \$150.0 million then outstanding under our revolving credit facility and to fund the cost of the convertible note hedges described below.

During 2015, we used the majority of the proceeds from the 2015 Convertible Notes to refinance higher-rate equipment notes funded by EETCs related to five 747-400 freighter aircraft owned by us in the aggregate amount of \$187.8 million. The EETCs had an average cash coupon of 8.1%.

The Convertible Notes will initially be convertible into shares of our common stock based on the respective conversion rates, which are equal to the respective initial conversion prices per share. The conversion rates will be subject to adjustment upon the occurrence of certain specified events but will not be adjusted for accrued and unpaid interest, except in certain limited circumstances. Upon the occurrence of a "make-whole fundamental change," we will, in certain circumstances, increase the conversion rates by a number of additional shares of our common stock for the Convertible Notes converted in connection with such "make-whole fundamental change". Additionally, if we undergo a "fundamental change," holders will have the option to require us to repurchase all or a portion of their Convertible Notes for cash at a price equal to 100% of the principal amount of the Convertible Notes being repurchased plus any accrued and unpaid interest through, but excluding, the fundamental change repurchase date.

In connection with the offerings of the Convertible Notes, we entered into convertible note hedge transactions whereby we have the option to purchase a certain number of shares of our common stock at a fixed price per share. In addition, we sold warrants to the option counterparties whereby the holders of the warrants have the option to purchase a certain number of shares of our common stock at a fixed price per share.

The following table summarizes the convertible note hedges and related warrants:

	2015	2017			
	 Convertible Note		Convertible Note		
Convertible Note Hedges:					
Number of shares (1)	3,031,558		4,731,306		
Initial price per share	\$ 74.05	\$	61.08		
Cost of hedge	\$ 52,903	\$	70,140		
Convertible Note Warrants:					
Number of shares (1)	3,031,558		4,731,306		
Initial price per share	\$ 95.01	\$	92.20		
Proceeds from sale of warrants	\$ 36,290	\$	38,148		
(1) Subject to adjustment for certain specified events					

(1) Subject to adjustment for certain specified events

Taken together, the purchases of the convertible note hedges and the sales of the warrants are intended to offset any economic dilution from the conversion of each of the Convertible Notes when the stock price is below the exercise price of the respective warrants and to effectively increase the overall conversion prices from \$61.08 to \$92.20 per share for the 2017 Convertible Notes and from \$74.05 to \$95.01 per share for the 2015 Convertible Notes. However, for purposes of the computation of diluted earnings per share in accordance with GAAP, dilution typically occurs when the average share price of our common stock for a given period exceeds the conversion price. The net cost incurred in connection with the convertible note hedges and warrants was recorded as a reduction to additional paid-in capital, net of tax, in the consolidated balance sheets.

On or after the earliest conversion date until the close of business on the second scheduled trading day immediately preceding the maturity date, a holder may convert all or a portion of its Convertible Notes. Upon conversion, each of the Convertible Notes will be settled, at our election, in cash, shares of our common stock, or a combination of cash and shares of our common stock. Our current intent and policy is to settle conversions with a combination of cash and shares of common stock with the principal amounts of the Convertible Notes paid in cash.

Holders may only convert their Convertible Notes at their option at any time prior to the earliest conversion dates, under the following circumstances:

- during any calendar quarter (and only during such calendar quarter) if, for each of at least 20 trading days (whether or not consecutive) during the 30 consecutive trading day period ending on, and including, the last trading day of the immediately preceding calendar quarter, the last reported sale price of our common stock for such trading day is equal to or greater than 130% of the conversion price on such trading day;
- during the five consecutive business day period immediately following any five consecutive trading day period (the "measurement period") in which, for each trading day of the measurement period, the trading price per \$1,000 principal amount of the convertible notes for such trading day was less than 98% of the product of the last reported sale price of our common stock for such trading day and the conversion rate on such trading day; or
- upon the occurrence of specified corporate events.

We separately account for the liability and equity components of convertible notes. The carrying amount of the liability component is determined by measuring the fair value of a similar liability that does not have an associated conversion feature, assuming our nonconvertible unsecured debt borrowing rate. The carrying value of the equity component, the conversion option, which is recognized as additional paid-in capital, net of tax, creates a debt discount on the convertible notes. The debt discount is determined by deducting the relative fair value of the

liability component from the proceeds of the convertible notes and is amortized to interest expense using an effective interest rate of 6.14% and 6.44% over the term of the 2017 Convertible Notes and the 2015 Convertible Notes, respectively. The equity components will not be remeasured as long as they continue to meet the conditions for equity classification.

The debt issuance costs related to the issuance of the Convertible Notes were allocated to the liability and equity components based on their relative values, as determined above. Total debt issuance costs for the 2017 Convertible Notes were \$7.5 million, of which \$5.7 million was allocated to the liability component and \$1.8 million was allocated to the equity component. Total debt issuance costs for the 2015 Convertible Notes were \$6.8 million, of which \$5.2 million was allocated to the liability component and \$1.6 million was allocated to the equity component. The debt issuance costs allocated to the liability components are amortized to interest expense using the effective interest method over the term of each of the Convertible Notes.

The Convertible Notes consisted of the following as of December 31:

	2020				2019				
	Co	2015 onvertible Notes	C	2017 onvertible Notes	Co	2015 onvertible Notes	Co	2017 onvertible Notes	
Remaining life in months		17		41		29		53	
Gross proceeds	\$	224,500 (12,716)	\$	289,000 (37,886)	\$	224,500 (21,019)	\$	289,000 (47,556)	
Less: debt issuance cost, net of amortization Net carrying amount	<u> </u>	(1,172) 210,612	\$	(2,923) 248,191	\$	(1,959) 201,522	\$	(3,705)	
Equity component (1)		52,903	\$	70,140	\$	52,903	\$	70,140	

(1) Included in Additional paid-in capital on the consolidated balance sheets.

The following table presents the amount of interest expense recognized related to the Convertible Notes:

	 2020	2019	 2018	
Contractual interest coupon	\$ 10,470	\$ 10,470	\$ 10,470	
Amortization of debt discount	17,971	16,880	15,855	
Amortization of debt issuance costs	 1,569	1,509	1,487	
Total interest expense recognized	\$ 30,010	\$ 28,859	\$ 27,812	

Revolving Credit Facility

In December 2018, we amended and extended our previous three-year \$150.0 million secured revolving credit facility into a new four-year \$200.0 million secured revolving credit facility (the "Revolver"). The Revolver is for general corporate purposes and is currently secured by mortgages against several 747-400 and 767-300 aircraft, and related engines. Amounts outstanding under the Revolver are subject to borrowing base calculations, collateral coverage and fixed charge ratios. The Revolver accrues interest monthly at either LIBOR or an agreed upon rate plus a margin of 1.75% per annum for the first \$100.0 million and 2.00% per annum when utilization exceeds \$100.0 million. The Revolver includes a facility fee of 0.35% on the undrawn portion. In connection with entry into the Revolver, we paid usual and customary fees. As of December 31, 2020, there were no amounts outstanding and we had \$200.0 million of unused availability under the Revolver, based on the collateral borrowing base.

Future Cash Payments for Debt

The following table summarizes the cash required to be paid by year and the carrying value of our debt reflecting the terms that were in effect as of December 31, 2020:

2021	\$ 288,639
2022	514,737
2023	470,247
2024	505,408
2025	102,834
Thereafter	466,499
Total debt cash payments	2,348,364
Less: unamortized debt discount and issuance costs	(79,905)
Debt	\$ 2,268,459

10. Leases and Guarantees

Lessee

The following table summarizes rental expenses in:

	2020	2019	2018			
Aircraft and engines	\$ 96,865	\$ 155,639	\$	162,444		
Purchased capacity, office, vehicles and other	18,708	\$ 34,572	\$	63,650		

As of December 31, 2020, we lease 20 aircraft, of which 18 are operating leases. Lease expirations for our leased aircraft range from May 2021 to June 2032. In addition, we lease a variety of office space, airport station locations, warehouse space, vehicles and equipment, with lease expirations ranging from February 2021 to March 2036. We also incur variable rental costs for aircraft, engines, ground equipment and storage space based on usage of the underlying equipment or property. For leases with terms greater than 12 months, including renewal options when appropriate, we record the related right-of-use asset and lease liability as the present value of fixed lease payments over the lease term. Since our leases do not typically provide a readily determinable discount rate, we use our incremental borrowing rate to discount lease payments to present value.

During the fourth quarter of 2019, we recorded an impairment charge of \$272.5 million to write down our operating lease right-of-use assets and finance lease assets related to our 747-400 freighter fleet. See Note 6 for further discussion.

The following table presents the lease-related assets and liabilities recorded on the consolidated balance sheets as of December 31:

	Classification on the Consolidated Balance Sheets				2019
Assets					
Operating lease right-of-use assets	Operating lease right-of-use assets	\$	255,805	\$	231,133
Finance lease assets	Property and equipment, net		46,024		38,373
Less: Accumulated amortization on	Property and equipment, net		·=		45.000
finance lease assets		-	(7,607)		(6,038)
Total lease assets		\$	294,222	\$	263,468
Liabilities					
Current					
Operating lease liabilities	Current portion of long-term operating				
	leases	\$	157,732	\$	141,973
Finance lease liabilities	Current portion of long-term debt and		21 700		10.006
N	finance leases		21,700		10,886
Noncurrent	T 4 1		210.050		202.022
Operating lease liabilities	Long-term operating leases Long-term debt and finance leases		318,850		392,832
Total lease liabilities	Long-term debt and imance leases	<u>e</u>	28,982	Φ.	29,625
Total lease flabilities		\$	527,264	\$	575,316
Weighted Average Remaining Lease	Term in years				
Operating Leases			4.34		3.94
Finance Leases			6.88		9.51
Weighted Average Discount Rate					
Operating Leases			4.22%		4.52%
Finance Leases			13.84%		15.77%
The following table presents inform	nation related to lease costs for finan	ce an	d operating le	eases	:
		2	2020	20	019
Fixed operating lease costs (1)		\$	86,013 \$		148,812
Variable operating lease costs (1)			28,492		22,089
Finance lease costs:					
Amortization of leased assets (2)			3,224		2,508
Interest on lease liabilities (3)			5,640		5,492

⁽¹⁾ Expenses are classified within Aircraft rent and Navigation fees, landing fees and other rent on the consolidated statement of operations. Short-term lease contracts are not material.

123,369

178,901

Total lease cost.....

⁽²⁾ Expense is classified within Depreciation and amortization on the consolidated statement of operations.

⁽³⁾ Expense is classified within Interest expense on the consolidated statement of operations.

The table below presents supplemental cash flow information related to leases as follows:

	2020	2019	
Cash paid for amounts included in the measurement of lease liabilities:			
Operating cash flows for operating leases	\$ 161,645	\$ 168,338	
Operating cash flows for finance leases	5,619	5,492	
Financing cash flows for finance leases	6,502	1,184	

As of December 31, 2020, maturities of lease liabilities for the periods indicated were as follows:

	(Operating	Finance	
		Leases	 Leases	Total
2021	\$	174,146	\$ 26,922	\$ 201,068
2022		130,865	6,166	137,031
2023		78,308	6,087	84,395
2024		65,296	6,008	71,304
2025		20,280	6,007	26,287
Thereafter		49,812	 38,500	88,312
Total minimum rental payments		518,707	89,690	608,397
Less: imputed interest		42,125	 39,008	81,133
Total lease liabilities	\$	476,582	\$ 50,682	\$ 527,264

Subsequent to December 31, 2020, we entered into a lease extension on an aircraft that resulted in additional commitments of \$33.1 million. The lease extension will commence in 2021 for an additional term of 8.2 years and will be classified as a finance lease.

Lessor

As of December 31, 2020, our contractual amount of minimum receipts, excluding taxes, for the periods indicated under Dry Leases reflecting the terms that were in effect were as follows:

2021	\$ 161,297
2022	156,437
2023	123,698
2024	81,676
2025	81,119
Thereafter	214,877
Total minimum lease receipts	\$ 819,104

Guarantees and Indemnifications

In the ordinary course of business, we enter into numerous leasing and financing arrangements for real estate, equipment, aircraft and engines that have various guarantees included in the contracts. These guarantees are primarily in the form of indemnities. In both leasing and financing transactions, we typically indemnify the lessors and any financing parties against tort liabilities that arise out of the use, occupancy, manufacture, design, operation or maintenance of the leased premises or financed aircraft, regardless of whether these liabilities relate to the negligence of the indemnified parties. Currently, we believe that any future payments required under many of these guarantees or indemnities would be immaterial, as most tort liabilities and related indemnities are covered by insurance (subject to deductibles). However, payments under certain tax indemnities related to certain of our financing arrangements, if applicable, could be material, and would not be covered by insurance, although we believe that these payments are not probable. Certain leased premises, such as maintenance and storage facilities, typically include indemnities of such parties for any environmental liability that may arise out of or relate to the use of the leased premises. We also provide standard indemnification agreements to officers and directors in the ordinary course of business.

Financings and Guarantees

Our financing arrangements typically contain a withholding tax provision that requires us to pay additional amounts to the applicable lender or other financing party, if withholding taxes are imposed on such lender or other financing party as a result of a change in the applicable tax law. These increased costs and withholding tax provisions continue for the entire term of the applicable transaction and there is no limitation on the maximum additional amount we could be required to pay under such provisions. Any failure to pay amounts due under such provisions generally would trigger an event of default and, in a secured financing transaction, would entitle the lender to foreclose upon the collateral to realize the amount due.

11. Income Taxes

The significant components of the provision for (benefit from) income taxes are as follows:

	 2020	 2019	 2018
Current:			
Federal	\$ (71)	\$ -	\$ (4,518)
State and local	680	22	68
Foreign	 2,249	 886	 597
Total current expense (benefit)	 2,858	 908	 (3,853)
Deferred:			
Federal	116,263	(172,038)	43,167
State and local	8,346	(8,908)	1,780
Foreign	 8,989	 393	 (2,367)
Total deferred expense (benefit)	133,598	(180,553)	42,580
Total income tax expense (benefit)	\$ 136,456	\$ (179,645)	\$ 38,727

The domestic and foreign earnings (loss) before income taxes are as follows:

	2020	2019	 2018
Domestic	\$ 443,087	\$ (510,739)	\$ 257,726
Foreign	53,655	37,981	 51,648
Income (Loss) before income taxes	\$ 496,742	\$ (472,758)	\$ 309,374

A reconciliation of the provision (benefit) for income taxes applying the statutory federal income tax rate of 21.0% for the years ended December 31, 2020, 2019 and 2018, respectively, is as follows:

	2020	2019	2018
U.S. federal statutory income tax rate	21.0%	(21.0%)	21.0%
State and local taxes based on income, net of federal			
benefit	0.8%	(1.0%)	0.8%
Change in deferred foreign and state tax rates	0.6%	(0.2%)	(3.0%)
Customer incentive	3.4%	(3.3%)	(5.1%)
Nondeductible compensation	1.2%	1.1%	1.0%
Other nondeductible expenses	0.8%	0.3%	0.2%
Favorable resolution of income tax examinations	_	(12.6%)	_
Tax effect of foreign operations	(1.2%)	(1.8%)	(2.2%)
Other	0.9%	0.5%	(0.2%)
Effective income tax expense (benefit) rate	27.5%	(38.0%)	12.5%

The effective income tax expense rate for the year ended December 31, 2020 differed from the U.S. statutory rate primarily due to nondeductible changes in the fair value of a customer warrant liability (see Note 8 for further discussion).

The effective income tax benefit rate for 2019 differed from tax at the U.S. statutory rate primarily due to a tax benefit related to the favorable completion of an IRS examination of our 2015 income tax return, and to a lesser extent, a tax benefit due to nontaxable changes in the fair value of a customer warrant liability.

The effective income tax expense rate for 2018 differed from tax at the U.S. statutory rate primarily due to nondeductible and nontaxable changes in the fair value of a customer warrant liability, and to a benefit on the remeasurement of our deferred income tax liability for Singapore.

We repatriated a portion of the earnings of our overseas Dry Leasing subsidiaries in 2020 and recorded an immaterial amount of state income tax expense for the year.

Deferred tax assets and liabilities represent the expected future tax consequences of temporary differences between the carrying amounts and the tax bases of assets and liabilities.

The net noncurrent deferred tax asset (liability) was comprised of the following as of December 31:

	Assets (Liabilities)			
		2020		2019
Deferred tax assets:				
Net operating loss carryforwards and credits	\$	468,585	\$	556,051
Accrued compensation		24,880		12,695
Aircraft and other leases		111,819		120,122
Deferred grant income		9,019		-
Interest rate derivatives		593		857
Long-term debt		926		1,253
Obsolescence reserve		7,531		6,152
Stock-based compensation		1,814		3,123
Other		739		3,668
Total deferred tax assets		625,906		703,921
Valuation allowance		(24,070)		(24,513)
Net deferred tax assets	\$	601,836	\$	679,408
Deferred tax liabilities:				
Fixed assets	\$	(691,015)	\$	(650,595)
Customer incentive		(8,888)		(12,518)
Deferred maintenance		(42,005)		(40,227)
Goodwill and other intangibles		(6,235)		(1,714)
Operating lease right-of-use assets		(56,346)		(46,929)
Total deferred tax liabilities	\$	(804,489)	\$	(751,983)
Deferred taxes included within following balance sheet line items:				
Deferred taxes	¢.	(202 596)	¢.	(74.040)
	\$	(203,586)	Ф	(74,040)
Deferred costs and other assets	Φ.	933	Φ.	1,465
Net deferred tax assets (liabilities)	\$	(202,653)	\$	(72,575)

As of December 31, 2020 and 2019, we had U.S. net operating losses ("NOLs"), net of unrecognized tax benefits and valuation allowances, of approximately \$1.8 billion and \$2.2 billion, respectively, most of which will expire through 2037, if not utilized. In 2020, we received a \$2.3 million refund of alternative minimum tax credits we had as of December 31, 2019. Additionally, we had foreign NOLs for Hong Kong and Singapore, net of unrecognized tax benefits, of approximately \$622.1 million and \$636.3 million as of December 31, 2020 and 2019, respectively, with no expiration date.

Certain of our subsidiaries participate in an aircraft leasing incentive program in Singapore, which entitles us to a reduced income tax rate on our Singapore Dry Leasing income through July 31, 2023. If any of those subsidiaries are unable to remain in the program or the concessionary rate increases in the future, we could be subject to additional income taxes in Singapore, which could have a material effect on the results of our operations.

Section 382 of the Internal Revenue Code ("Section 382") imposes an annual limitation on the amount of a corporation's U.S. federal taxable income that can be offset by NOLs if it experiences an "ownership change", as defined. We experienced an ownership change in the past that limits the use of prior NOLs to offset taxable income. If certain changes in our ownership occur prospectively, there could be an additional limitation on the amount of utilizable NOLs.

On each reporting date, management assesses whether we are more likely than not to realize some or all of our deferred tax assets. After our assessment, we maintained a valuation allowance of \$24.1 million and \$24.5 million against our deferred tax assets as of December 31, 2020 and 2019, respectively. The valuation allowance decreased by \$0.4 million during the year ended December 31, 2020. The valuation allowance decreased by \$5.4 million during the year ended December 31, 2019 primarily due to the favorable completion of an IRS examination of our 2015 income tax return. The valuation allowance was \$29.9 million at December 31, 2018 and decreased by \$1.0 million during the year ended December 31, 2018. The valuation allowance is attributable to a limitation on NOL utilization resulting from the ownership change under Section 382. Due to this limitation, we expect a portion of our NOLs generated in 2004 and prior years to eventually expire unused.

A reconciliation of the beginning and ending unrecognized income tax benefits is as follows:

	 2020	2019	2018
Beginning balance	\$ 22,383	\$ 74,275	\$ 71,717
Additions for tax positions related to the current year	4,971	1,414	2,061
Additions for tax positions related to prior years	127	-	657
Reductions for tax positions related to prior years	 (41)	 (53,306)	 (160)
Ending balance	\$ 27,440	\$ 22,383	\$ 74,275

The decrease in unrecognized income tax benefits during 2019 for tax positions related to prior years was primarily due to the favorable completion of an IRS examination of our 2015 income tax return.

If recognized, all of the unrecognized income tax benefits would favorably impact the effective income tax rate. We will maintain a liability for unrecognized income tax benefits until these uncertain positions are resolved or until the expiration of the applicable statute of limitations, if earlier.

Our policy is to record tax-related interest expense and penalties, if applicable, as a component of income tax expense. We recorded a \$0.1 million interest benefit as of December 31, 2020, and no benefit as of December 31, 2019 and 2018. There was no cumulative liability for tax-related interest as of December 31, 2020 and \$0.1 million as of December 31, 2019. We have not recorded any liability for income tax-related penalties, and the tax authorities historically have not assessed any.

For U.S. federal income tax purposes, the 2016 through 2020 income tax years remain subject to examination. There are no U.S. federal income tax examinations in progress. The Company files income tax returns in multiple states and foreign jurisdictions, primarily in Singapore and Hong Kong. The Company is currently undergoing income tax examinations in New York and Singapore. The 2014 through 2020 Singapore and Hong Kong income tax years are subject to examination.

12. Financial Instruments

Fair value is the price that would be received to sell an asset or paid to transfer a liability in an orderly transaction between market participants at the measurement date (exit price). Inputs used to measure fair value are classified in the following hierarchy:

- Level 1 Unadjusted quoted prices in active markets for identical assets or liabilities;
- Level 2 Other inputs that are observable directly or indirectly, such as quoted prices in active markets for similar assets or liabilities, or inactive quoted prices for identical assets or liabilities in inactive markets;
- Level 3 Unobservable inputs reflecting assumptions about the inputs used in pricing the asset or liability.

We endeavor to utilize the best available information to measure fair value.

The carrying value of Cash and cash equivalents, Short-term investments and Restricted cash is based on cost, which approximates fair value.

Term loans and notes consist of term loans, the Ex-Im Guaranteed Notes, the Private Placement Facility and the Promissory Note. The fair values of these debt instruments and the Revolver are based on a discounted cash flow analysis using current borrowing rates for instruments with similar terms.

The fair value of our Convertible Notes is based on unadjusted quoted market prices for these securities.

The fair value of a customer warrant liability is based on a Monte Carlo simulation which requires inputs such as our common stock price, the warrant strike price, estimated common stock price volatility, and risk-free interest rate, among others.

The following table summarizes the carrying value, estimated fair value and classification of our financial instruments as of:

		Decen	nber 31, 202	0	
	Carrying Value	Fair Value	Level 1	Level 2	Level 3
Assets					
Cash and cash equivalents	\$ 845,589	\$ 845,589	\$ 845,589	\$ -	\$ -
Restricted cash	10,692	10,692	10,692		
	\$ 856,281	\$ 856,281	\$ 856,281	\$ -	<u>\$ -</u>
Liabilities					
Term loans and notes	\$ 1,809,656	\$1,909,942	\$ -	\$ -	\$1,909,942
Convertible notes (1)	458,803	560,975	560,975	-	-
Customer warrant	31,470	31,470		31,470	
	\$ 2,299,929	\$2,502,387	\$ 560,975	\$ 31,470	\$1,909,942
	Carrying Value		nber 31, 201	9 Level 2	Level 3
	Carryino vaine	rair value	Level 1	Level 2	Level 5
A	currying varue				
Assets Cook and cook conjuntants			£ 102.020	•	•
Cash and cash equivalents	\$ 103,029	\$ 103,029	\$ 103,029	\$ -	\$ -
Cash and cash equivalents	\$ 103,029 879	\$ 103,029 879	-	\$ -	\$ - 879
Cash and cash equivalents	\$ 103,029 879 10,401	\$ 103,029 879 10,401	10,401	<u>-</u>	879
Cash and cash equivalents	\$ 103,029 879	\$ 103,029 879	-	<u>-</u>	-
Cash and cash equivalents	\$ 103,029 879 10,401	\$ 103,029 879 10,401	10,401	<u>-</u>	879
Cash and cash equivalents	\$ 103,029 879 10,401 \$ 114,309	\$ 103,029 879 10,401	10,401 \$ 113,430	<u>-</u>	879
Cash and cash equivalents Short-term investments Restricted cash Liabilities	\$ 103,029 879 10,401 \$ 114,309 \$ 1,800,911	\$ 103,029 879 10,401 \$ 114,309	10,401 \$ 113,430	<u>-</u> <u>\$</u> -	879 - \$ 879
Cash and cash equivalents Short-term investments Restricted cash Liabilities Term loans and notes	\$ 103,029 879 10,401 \$ 114,309 \$ 1,800,911 100,000	\$ 103,029 879 10,401 \$ 114,309 \$1,885,750	10,401 \$ 113,430	<u>-</u> <u>\$</u> -	879 <u>\$ 879</u> \$1,885,750
Cash and cash equivalents Short-term investments Restricted cash Liabilities Term loans and notes Revolver	\$ 103,029 879 10,401 \$ 114,309 \$ 1,800,911 100,000 439,261	\$ 103,029 879 10,401 <u>\$ 114,309</u> \$1,885,750 103,575	10,401 \$ 113,430 \$ -	<u>-</u> <u>\$</u> -	879 <u>\$ 879</u> \$1,885,750
Cash and cash equivalents Short-term investments Restricted cash Liabilities Term loans and notes Revolver Convertible notes (1)	\$ 103,029 879 10,401 \$ 114,309 \$ 1,800,911 100,000 439,261	\$ 103,029 879 10,401 <u>\$ 114,309</u> \$1,885,750 103,575 450,668	10,401 \$ 113,430 \$ -	\$ - \$ -	879 <u>\$ 879</u> \$1,885,750

- (1) Carrying value is net of debt discounts and debt issuance costs. Hedge transactions associated with the Convertible Notes are reflected in additional paid-in capital (see Note 8).
- (2) Includes \$14.6 million that was reclassified to Additional paid-in capital on January 1, 2020 (see Note 2).

13. Segment Reporting

Our business is organized into three operating segments based on our service offerings: ACMI, Charter and Dry Leasing. All segments are directly or indirectly engaged in the business of air transportation services but have different commercial and economic characteristics. Each operating segment is separately reviewed by our chief operating decision maker to assess operating results and make resource allocation decisions. We do not aggregate our operating segments and, therefore, our operating segments are our reportable segments.

We use an economic performance metric called Direct Contribution, which shows the profitability of each segment after allocation of direct operating and ownership costs. Direct Contribution includes Income (loss) from continuing operations before income taxes and excludes the following: Special charges, Transaction-related expenses, nonrecurring items, Gain (losses) on the disposal of aircraft, Losses on early extinguishment of debt, Unrealized losses (gains) on financial instruments and Unallocated income and expenses, net. Direct operating and ownership costs include crew costs, maintenance, fuel, ground operations, sales costs, aircraft rent, interest expense on the portion of debt used for financing aircraft, interest income on debt securities and aircraft depreciation. Unallocated income and expenses, net include corporate overhead, nonaircraft depreciation, noncash expenses and income, customer incentive asset amortization, interest expense on the portion of debt used for general corporate purposes, interest income on nondebt securities, capitalized interest, foreign exchange gains and losses, other revenue, other non-operating costs and CARES Act grant income.

Management allocates the costs attributable to aircraft operation and ownership for our operating fleet among the various segments based on the aircraft type and activity levels in each segment. Depreciation and amortization expense, aircraft rent, maintenance expense, and other aircraft-related expenses are allocated to segments based upon aircraft utilization because certain individual aircraft are utilized across segments interchangeably. Other allocation methods are standard activity-based methods that are commonly used in the industry.

The ACMI segment provides aircraft, crew, maintenance and insurance services to customers. Also included in the ACMI segment is CMI, whereby we provide crew, maintenance and insurance services but not the aircraft. Under ACMI and CMI contracts, customers generally guarantee a monthly level of operation at a predetermined rate for a defined period of time. The customer bears the commercial revenue risk and the obligation for other direct operating costs, including fuel.

The Charter segment provides full-planeload air cargo and passenger aircraft charters to customers, including the AMC, brokers, freight forwarders, direct shippers, airlines, e-commerce retailers, manufacturers, sports teams and fans, and private charter customers. We also provide limited airport-to-airport cargo services to select markets, including several cities in South America. Charter customers generally pay a fixed charter fee or a variable fee generally based on the weight of cargo flown and we bear the direct operating costs.

The Dry Leasing segment provides for the leasing of aircraft and engines to customers, and aircraft- and lease-management services.

Other represents revenue for services that are not allocated to any segment, including administrative and management support services and flight simulator training.

The following table sets forth Operating Revenue and Direct Contribution for our reportable segments reconciled to Operating Income (loss) and Income (loss) from continuing operations before income taxes:

	2020			2019	2018
Operating Revenue:					
ACMI	\$	1,211,169	\$	1,247,770	\$ 1,192,704
Charter		1,855,230		1,305,860	1,313,484
Dry Leasing		165,181		200,781	168,470
Customer incentive asset amortization		(39,090)		(33,135)	(16,176)
Other		18,626		17,913	19,242
Total Operating Revenue	\$	3,211,116	\$	2,739,189	\$ 2,677,724
Direct Contribution:					
ACMI	\$	179,946	\$	218,459	\$ 235,706
Charter		559,673		149,372	211,661
Dry Leasing		41,070		70,386	48,904
Total Direct Contribution for Reportable Segments	_	780,689		438,217	 496,271
Unallocated expenses and (income), net		(201,016)		(337,434)	(298,526)
Loss on early extinguishment of debt		(81)		(804)	-
Unrealized gain (loss) on financial instruments		(71,053)		75,109	123,114
Special charge		(16,265)		(638,373)	(9,374)
Transaction-related expenses		(2,780)		(4,164)	(2,111)
Gain (loss) on disposal of aircraft		7,248		(5,309)	
Income (loss) from continuing operations before income					
taxes	_	496,742	_	(472,758)	 309,374
Add back (subtract):					
Interest income		(1,076)		(4,296)	(6,710)
Interest expense		114,635		120,330	119,378
Capitalized interest		(925)		(2,274)	(4,727)
Loss on early extinguishment of debt		81		804	-
Unrealized (gain) loss on financial instruments		71,053		(75,109)	(123,114)
Other income, net		(185,742)		(27,668)	 (10,659)
Operating Income (Loss)	\$	494,768	\$	(460,971)	\$ 283,542

The following table disaggregates our Charter segment revenue by customer and service type:

				For	the Year En	ded			
					2019		2018		
	Cargo	Passenger	Total	Cargo	Passenger	Total	Cargo	Passenger	Total
Commercial customers	\$1,328,332	\$ 16,531	\$1,344,863	\$579,001	\$ 51,729	\$ 630,730	\$644,344	\$ 33,785 \$	678,129
AMC	217,522	292,845	510,367	313,236	361,894	675,130	327,751	307,604	635,355
Total Charter Revenue	\$1,545,854	\$ 309,376	\$1,855,230	\$892,237	\$ 413,623	\$1,305,860	\$972,095	\$ 341,389 \$	1,313,484

Given the nature of our business and international flying, geographic information for revenue, long-lived assets and total assets is not presented because it is impracticable to do so.

We are exposed to a concentration of revenue from the AMC, Polar and DHL (see Note 3 for further discussion regarding Polar). No other customer accounted for more than 10.0% of our Total Operating Revenue. Revenue from the AMC was \$510.4 million for 2020, \$675.1 million for 2019 and \$635.4 million for 2018. Revenue from DHL was \$563.6 million for 2020, \$359.5 million for 2019 and \$348.3 million for 2018. We have not experienced any credit issues with either of these customers.

	2020		2019		2018
Depreciation and amortization expense:					
ACMI	\$	109,686	\$	101,756	\$ 93,706
Charter		56,083		50,705	38,531
Dry Leasing		78,241		81,384	73,868
Unallocated		13,662		17,252	 11,235
Total Depreciation and Amortization	\$	257,672	\$	251,097	\$ 217,340

14. Labor and Legal Proceedings

Labor

Pilots of Atlas and Southern Air, and flight dispatchers of Atlas and Polar are represented by the International Brotherhood of Teamsters (the "IBT"). We have a five-year collective bargaining agreement ("CBA") with our Atlas pilots, which became amendable in September 2016, and a four-year CBA with the Southern Air pilots, which became amendable in November 2016. We also have a five-year CBA with our Atlas and Polar dispatchers, which was extended in April 2017 for an additional four years, making the CBA amendable in November 2021.

After we completed the acquisition of Southern Air in April 2016, we informed the IBT of our intention to pursue (and we have been pursuing) a complete operational merger of Atlas and Southern Air. The Atlas and Southern Air CBAs both have a defined and streamlined process for negotiating a joint CBA ("JCBA") when a merger occurs, as in the case with the Atlas and Southern Air merger. Pursuant to the merger provisions in both CBAs, joint negotiations for a single CBA for Atlas and Southern Air should have commenced promptly. As provided in the CBAs, once an integrated seniority list ("ISL") of Atlas and Southern Air pilots is presented to the Company by the IBT, it triggers a nine-month agreed-upon timeframe to negotiate a new JCBA with any unresolved issues promptly submitted to binding arbitration.

The IBT, however, refused to follow the merger provisions in the Atlas and Southern Air CBAs, which resulted in significant litigation, arbitrations and delay. The Company has prevailed in all of the prior merger-related proceedings. The IBT was ordered by two arbitrators and two federal district courts to comply with the merger provisions of the Atlas and Southern Air CBAs, which included providing the Company with the ISL by May 15, 2020.

The IBT subsequently requested additional time from the Company to complete the ISL and the parties agreed to a joint stipulation. As a result, on April 24, 2020, the U.S. District Court for the District of Columbia ("DC District Court") issued a modified order, providing that the nine-month timeframe to bargain for a new JCBA was triggered on May 15, 2020 and that the IBT must produce the ISL by March 31, 2021. Any remaining open issues as of February 15, 2021 are to be determined by binding interest arbitration pursuant to the merger provisions in the CBAs.

On April 28, 2020, the IBT and Local 2750, representing the Atlas crewmembers, filed a Notice of Appeal of the DC District Court's order (the "March 31st Appeal"). In connection with its opposition to application of the merger provisions, the IBT commenced lawsuits in the DC District Court seeking to vacate the Atlas and Southern management grievance arbitration awards. On January 28, 2020, the DC District Court ruled in the Company's favor, granting its motions to dismiss both of the IBT's lawsuits. On April 28, 2020, the IBT and Local 2750 filed a Notice of Appeal of the DC District Court's January 28th orders (the "January 28th Appeal").

On June 8, 2020, the U.S. Court of Appeals for the District of Columbia Circuit ("DC Court of Appeals") consolidated the January 28th Appeal and March 31st Appeal (collectively referred to as the "Consolidated Appeals"). On August 12, 2020, the IBT filed a motion, which the Company agreed not to oppose, to hold the briefing schedule in abeyance in the Consolidated Appeals, stating the IBT had reached an agreement in principle for an ISL with the Atlas and Southern Air pilots, and that it expects to file a motion to dismiss the March 31st Appeal once the IBT has formalized the agreement for the ISL. On August 14, 2020, the DC Court of Appeals granted the IBT's unopposed motion and ordered the Consolidated Appeals be held in abeyance pending further

order from the DC Court of Appeals. On January 28, 2021, the IBT voluntarily dismissed its pending Consolidated Appeals in Atlas' favor.

The Company and the IBT have continued to meet virtually since March 2020 to move the process forward and bargain in good faith for a new JCBA. Substantive progress has been made with tentative agreements for more than half of the articles in a new JCBA. On February 15, 2021, the Company and IBT completed the contractually-mandated nine-month period for negotiations for a JCBA. All remaining open issues not resolved in negotiations are to be determined in binding interest arbitration scheduled to begin in mid-March 2021. A new JCBA could be completed during 2021 and we expect that the labor costs arising from the new JCBA will be materially greater than the costs under our current CBAs with Atlas pilots and Southern Air pilots.

On May 7, 2020, the Company announced that Atlas and Southern Air reached an agreement with IBT Locals 2750 and 1224, which provides for a ten percent pay increase for all pilots, effective as of May 1, 2020. This pay increase provides interim additional compensation to our pilots until a new JCBA is reached.

In late November 2017, the DC District Court granted the Company's request to issue a preliminary injunction to stop an illegal work slowdown and require the IBT to meet its obligations under the Railway Labor Act. Specifically, the DC District Court ordered the IBT to stop "authorizing, encouraging, permitting, calling, engaging in, or continuing" any illegal pilot slowdown activities, which were intended to gain leverage in pilot contract negotiations with the Company. In addition, the Court ordered the IBT to take affirmative action to prevent and to refrain from continuing any form of interference with the Company's operations or any other concerted refusal to perform normal pilot operations consistent with its status quo obligations under the Railway Labor Act. The IBT appealed the DC District Court's decision to the DC Court of Appeals, which, in a unanimous three-judge panel, affirmed the DC District Court's ruling and denied the IBT's appeal.

On May 22, 2020, the IBT filed a motion to dismiss the Company's action for a preliminary injunction, asserting the Company's claim for injunctive relief was mooted by the DC District Court's March 31, 2020 decision in a separate case enforcing the management grievance arbitration awards in the Company's favor. The Company filed an opposition to the IBT's motion on June 22, 2020, and the IBT's reply was filed on July 3, 2020. The preliminary injunction remains in full force and effect pending the court's decision.

In April 2020, the Company entered into Coronavirus Memorandum of Understandings ("MOU") with both Local 2750 and Local 1224, providing for premium pay and enhanced benefits for pilots flying into covered areas designated by the Centers for Disease Control and Prevention ("CDC") as Red Level 3 Travel Health Notices on its website at the time, as well as providing for an increased per diem and other additional safety measures related to COVID-19. In August 2020, the CDC updated its Travel Health Notices, which affected covered areas eligible for premium pay and certain benefits under the MOU. In late November 2020, the CDC further updated its Travel Health Notices, which expanded the scope of covered areas under the MOU. This CDC change resulted in China, however, no longer being a covered area under the MOU. The Company voluntarily offered and the Union agreed to continue to provide premium pay and certain other benefits under the MOU for eligible areas through December 31, 2020. The MOU has continued in effect since December 31, 2020.

We are subject to risks of work interruption or stoppage as permitted by the Railway Labor Act and may incur additional administrative expenses associated with union representation of our employees.

Matters Related to Alleged Pricing Practices

In the Netherlands, Stichting Cartel Compensation, successor in interest to claims of various shippers, has filed suit in the district court in Amsterdam against British Airways, KLM, Martinair, Air France, Lufthansa and Singapore Airlines seeking recovery for damages purportedly arising from allegedly unlawful pricing practices of such defendants. In response, British Airways, KLM, Martinair, Air France and Lufthansa filed third-party indemnification lawsuits against Polar Air Cargo, LLC ("Old Polar"), a consolidated subsidiary of the Company, and Polar, seeking indemnification in the event the defendants are found to be liable in the main proceedings. Another defendant, Thai Airways, filed a similar indemnification claim. Activities in the case have focused on various procedural issues and rulings, some of which are awaiting court decisions on appeal. The ultimate outcome of the lawsuit is likely to be affected by a decision readopted by the European Commission in March 2017, finding EU competition law violations by British Airways, KLM, Martinair, Air France and Lufthansa, among others, but

not Old Polar or Polar. If the Company, Old Polar or Polar were to incur an unfavorable outcome, such outcome may have a material adverse impact on our business, financial condition, results of operations or cash flows. We are unable to reasonably estimate a range of possible loss for this matter at this time.

Brazilian Customs Claim

Old Polar was cited for two alleged customs violations in Sao Paulo, Brazil, relating to shipments of goods dating back to 1999 and 2000. Each claim asserts that goods listed on the flight manifest of two separate Old Polar scheduled service flights were not properly presented to customs upon arrival and therefore were improperly brought into Brazil. The two claims, which also seek unpaid customs duties, taxes and penalties from the date of the alleged infraction, are approximately \$4.0 million in aggregate based on December 31, 2020 exchange rates.

Old Polar has presented evidence that certain of the alleged missing goods were in fact never onboard the aircraft (due to a change in plans by the relevant shipper) and thus no customs duties should be due. Further, in both cases, we believe that the amounts claimed are substantially overstated due to a calculation error when considering the type and amount of goods allegedly missing, among other things. In the pending claim for one of the cases, we have received an administrative decision dismissing the claim in its entirety, which remains subject to a mandatory appeal by the Brazil customs authorities. In the other case, there was an administrative decision in favor of the Brazil customs authorities and we are in the process of appealing this decision to the Brazil courts. As required to defend such claims, we have made deposits pending resolution of these matters. The balance was \$3.3 million as of December 31, 2020 and \$4.1 million as of December 31, 2019, and is included in Deferred costs and other assets.

We are currently defending these and other Brazilian customs claims and the ultimate disposition of these claims, either individually or in the aggregate, is not expected to materially affect our financial condition, results of operations or cash flows.

Other

We have certain other contingencies incident to the ordinary course of business. Management does not expect that the ultimate disposition of such other contingencies will materially affect our financial condition, results of operations or cash flows.

15. Long-term Incentive Compensation Plans

In 2007, our stockholders approved a Long-Term Incentive Plan (the "2007 Plan"). An aggregate of 0.6 million shares of common stock were reserved for issuance to participants under the 2007 Plan. The 2007 Plan provided for stock awards of up to approximately 2.8 million shares of AAWW's common stock to employees in various forms, including cash awards and performance cash awards. Stock awards included nonqualified options, incentive stock options, share appreciation rights, restricted shares, restricted share units, performance shares and performance units, dividend equivalents and other share-based awards. In May 2019, the stockholders approved a revised Long-Term Incentive Plan (the "2019 Plan"), which replaced previous plans. An aggregate of 2.4 million shares of common stock were reserved for issuance to participants under the 2019 Plan. No new awards have been made under previous plans since the adoption of the 2019 Plan.

In June 2020, the stockholders approved a revised Long-Term Incentive Plan (the "2020 Plan"), which replaced the 2019 Plan. An aggregate of 2.4 million shares of common stock were reserved for issuance to participants under the 2020 Plan. No new awards have been made under the 2019 Plan since the adoption of the 2020 Plan. The portion of the 2020 Plan and previous plans applicable to employees is administered by the compensation committee of the board of directors, which also establishes the terms of the awards. Awards outstanding under the previous plans will continue to be governed by the terms of those plans and agreements under which they were granted. The 2020 Plan limits the terms of awards to ten years and prohibits the granting of awards more than ten years after the effective date of the 2020 Plan.

As of December 31, 2020, the 2020 Plan had a total of 1.9 million shares of common stock available for future award grants to management and members of the board of directors. Our compensation expense for all plans was \$21.4 million in 2020, \$24.1 million in 2019 and \$19.1 million in 2018. Income tax expense for share-based

compensation was \$7.4 million in 2020. Income tax benefits recognized for share-based compensation arrangements were \$1.8 million in 2019 and \$4.8 million in 2018.

Restricted Share and Time-based Cash Awards

Restricted share awards, which have been granted in units, and time-based cash awards generally vest and are expensed over one- or three- year periods. As of December 31, 2020, a total of 4.5 million restricted shares have been granted under each of the plans. All shares were valued at their fair market value, which is the closing price of the Company's stock on the date of grant. Unrecognized stock compensation cost as of December 31, 2020 is \$9.1 million and will be recognized over the remaining weighted average life of 1.5 years.

In 2020, 2019 and 2018, we granted time-based cash awards to employees and recognized compensation expense totaling \$5.7 million in 2020, \$6.2 million in 2019 and \$2.1 million in 2018. For the time-based cash awards, we had accruals of \$3.9 million as of December 31, 2020 and \$4.1 million as of December 31, 2019 in Accrued liabilities.

A summary of our restricted shares as of December 31, 2020 and changes during the year then ended are presented below:

Restricted Share Awards	Number of Shares	Weighted-Average Grant-Date Fair Value
Unvested as of December 31, 2019	528,895	\$ 52.39
Granted	266,153	27.74
Vested	(308,653)	50.82
Forfeited	(5,631)	54.87
Unvested as of December 31, 2020	480,764	\$ 39.73

*** * * * * * *

The total fair value of shares vested on various vesting dates was \$15.7 million in 2020, \$13.1 million in 2019 and \$13.4 million in 2018. Weighted average grant date fair value was \$52.31 in 2019 and \$50.34 in 2018.

Performance Share and Performance Cash Awards

Performance share awards, which have been granted in units, and performance cash awards granted are expensed over three years, which generally is the requisite service period. Awards generally become vested if (1) we achieve certain specified performance levels compared with predetermined performance thresholds during a three-year period starting in the grant year and ending on December 31 three years later, and (2) the employee remains employed by us through the determination date which can be no later than four months following the end of the Performance Period. Full or partial vesting may occur for certain employee terminations. Performance share and performance cash awards include a relative total shareholder return ("TSR") modifier which may impact the number of shares or cash earned at the end of the performance period. For these awards, the number of shares or cash earned based on the achievement of the predefined performance criteria will be reduced or increased if the Company's TSR over the performance period relative to a predefined comparator group of companies falls within defined ranges. The fair value of performance share units that include the TSR modifier is determined using a Monte Carlo valuation model on the date of grant, which requires inputs such as our common stock price, estimated common stock price volatility, and risk-free interest rate, among others.

The estimated compensation expense recognized for performance share and performance cash awards is net of estimated forfeitures. We assess the performance levels quarterly and record any change to compensation cost. We assess the TSR component for performance cash awards each quarter and record any change to compensation cost.

As of December 31, 2020, a total of 2.2 million performance shares have been granted. Unrecognized compensation cost as of December 31, 2020 is \$8.8 million and will be recognized over the remaining weighted average life of 1.5 years. For the performance cash awards, we had accruals of \$25.8 million as of December 31, 2020 and \$15.2 million as of December 31, 2019. We recognized compensation expense associated with the performance cash awards totaling \$18.9 million in 2020, \$7.6 million in 2019 and \$6.8 million in 2018.

A summary of our performance shares as of December 31, 2020 and changes during the year then ended are presented below:

		W	'eighted-Average
	Number of		Grant-Date
Performance Share Awards	Shares		Fair Value
Unvested as of December 31, 2019	257,159	\$	98.97
Granted	192,809		53.62
Vested	(144,617)		54.20
Forfeited	(3,997)		102.41
Unvested as of December 31, 2020	301,354	\$	91.58

The total fair value of shares vested on various vesting dates in 2020 was \$7.8 million, \$6.9 million in 2019 and \$7.7 million in 2018. Weighted average grant date fair value was \$56.17 in 2019 and \$45.37 in 2018.

16. Profit Sharing, Incentive and Retirement Plans

Profit Sharing and Incentive Plans

We have an annual incentive compensation program for management employees. The program provides for payments to eligible employees based upon our financial performance, service performance and attainment of individual performance goals, among other things. In addition, our profit sharing plan allows IBT-represented Atlas crewmembers to receive payments from the plan based upon Atlas' financial performance. The profit sharing plan is subject to a minimum financial performance threshold. For both plans, we had accruals of \$58.3 million as of December 31, 2020 and \$28.6 million as of December 31, 2019. We recognized compensation expense associated with both plans totaling \$54.9 million in 2020, \$28.5 million in 2019 and \$35.8 million in 2018.

401(k) and 401(m) Plans

Participants in our retirement plan may contribute a portion of their annual compensation to a 401(k) plan on a pretax basis, subject to aggregate limits under the Code. In addition to 401(k) contributions, participants may contribute a portion of their eligible compensation to a 401(m) plan on an after-tax basis. On behalf of participants in the plan who make elective compensation deferrals, we provide a matching contribution subject to certain limitations. Employee contributions in the plan are vested at all times and our matching contributions are subject to a three-year cliff vesting provision, except for employees who are represented by a collective bargaining agreement and are subject to a three-year graded vesting provision. We recognized compensation expense associated with the plan matching contributions totaling \$18.9 million in 2020, \$15.9 million in 2019 and \$13.9 million in 2018.

17. Stock Repurchases

We record the repurchase of our shares of common stock at cost based on the settlement date of the transaction. These shares are classified as treasury stock, which is a reduction to stockholders' equity. Treasury shares are included in authorized and issued shares but excluded from outstanding shares.

In 2008, we established a stock repurchase program authorizing the repurchase of up to \$100.0 million of our common stock. In November 2013, we announced an increase of \$51.0 million to our stock repurchase program. As of December 31, 2020, we had repurchased a total of 3,307,911 shares of our common stock for approximately \$126.0 million under this program, resulting in \$25.0 million of available authorization remaining. Purchases may be made at our discretion in the form of open market repurchase programs, privately negotiated transactions, accelerated share repurchase programs or a combination of these methods. In connection with our participation in the Payroll Support Program, we agreed not to repurchase shares in the open market of, or make dividend payments with respect to, our common stock through September 30, 2021.

In addition, we withheld 182,270 and 185,688 treasury shares of common stock from management in 2020 and 2019, respectively, in connection with the vesting of equity awards to pay the statutory tax withholdings of employees, at an average price of \$22.04 per share in 2020 and \$50.47 per share in 2019.

18. Earnings Per Share

Basic earnings per share ("EPS") represents income (loss) divided by the weighted average number of common shares outstanding during the measurement period. Diluted EPS represents income (loss) divided by the weighted average number of common shares outstanding during the measurement period while also giving effect to all potentially dilutive common shares that were outstanding during the period using the treasury stock method.

The calculations of basic and diluted EPS were as follows:

Numerator:	2020		2019		2018
Income (loss) from continuing operations, net of taxes	\$ 360,286	\$	(293,113)	\$	270,647
Less: Unrealized gain on financial instruments, net of tax	-		-		(123,114)
Diluted income (loss) from continuing operations, net of tax	\$ 360,286	\$	(293,113)	\$	147,533
Denominator:					
Basic EPS weighted average shares outstanding	26,408		25,828		25,542
Effect of dilutive warrants	133		-		2,078
Effect of dilutive convertible notes	-		-		180
Effect of dilutive restricted stock	 149				481
Diluted EPS weighted average shares outstanding	 26,690	_	25,828	_	28,281
Earnings (loss) per share from continuing operations:					
Basic	\$ 13.64	\$	(11.35)	\$	10.60
Diluted	\$ 13.50	\$	(11.35)	\$	5.22
Loss per share from discontinued operations:					
Basic	\$ -	\$	-	\$	(0.00)
Diluted	\$ -	\$	-	\$	(0.00)
Earnings (loss) per share:					
Basic	\$ 13.64	\$	(11.35)	\$	10.60
Diluted	\$ 13.50	\$	(11.35)	\$	5.22

Anti-dilutive shares related to warrants issued in connection with our Convertible Notes or to customers that were out of the money and excluded were 12.1 million for 2020, 15.3 million in 2019 and 7.8 million in 2018. Diluted shares reflect the potential dilution that could occur from warrants and restricted shares using the treasury stock method. The calculation of EPS does not include restricted share units and warrants issued to a customer in which performance or market conditions were not satisfied of 10.3 million in 2020, 10.6 million in 2019 and 3.9 million in 2018.

19. Accumulated Other Comprehensive Income (Loss)

The following table summarizes the components of Accumulated other comprehensive income (loss):

	Interest Rate	F	oreign Currency	
	Derivatives		Translation	 Total
Balance as of December 31, 2018 Reclassification to interest	\$ (3,841)	\$	9	\$ (3,832)
expense	1,336		-	1,336
Tax effect	(322)		-	(322)
Balance as of December 31, 2019	\$ (2,827)	\$	9	\$ (2,818)
Balance as of December 31, 2019 Reclassification to interest	\$ (2,827)	\$	9	\$ (2,818)
expense	1,178		-	1,178
Tax effect	(264)		-	(264)
Balance as of December 31, 2020	\$ (1,913)	\$	9	\$ (1,904)

Interest Rate Derivatives

As of December 31, 2020, there was \$2.5 million of unamortized net realized loss before taxes remaining in Accumulated other comprehensive income (loss) related to terminated forward-starting interest rate swaps, which had been designated as cash flow hedges to effectively fix the interest rates on two 747-8F financings in 2011 and three 777-200LRF financings in 2014. The net loss is amortized and reclassified into Interest expense over the remaining life of the related debt. Net realized losses reclassified into earnings were \$1.2 million and \$1.3 million for 2020 and 2019, respectively. Net realized losses expected to be reclassified into earnings within the next 12 months are \$1.0 million as of December 31, 2020.

ITEM 9. CHANGES IN AND DISAGREEMENTS WITH ACCOUNTANTS ON ACCOUNTING AND FINANCIAL DISCLOSURE

None.

ITEM 9A. CONTROLS AND PROCEDURES

We carried out an evaluation, under the supervision and with the participation of our management, including our President and Chief Executive Officer ("Principal Executive Officer") and our Executive Vice President and Chief Financial Officer ("Principal Financial Officer"), of the effectiveness of our disclosure controls and procedures, as such term is defined under Rules 13a-15(e) and 15d-15(e) promulgated under the Exchange Act, as of the end of the period covered by this Report. Based on this evaluation, our Principal Executive Officer and our Principal Financial Officer concluded that our disclosure controls and procedures were effective as of December 31, 2020.

Management's Report on Internal Control over Financial Reporting

Our management is responsible for establishing and maintaining adequate internal control over financial reporting, as defined in the Exchange Act Rule 13a-15(f). Management conducted an assessment of our internal control over financial reporting based on the framework established by the Committee of Sponsoring Organizations of the Treadway Commission in *Internal Control — Integrated Framework (2013)*. Based on the assessment, management concluded that, as of December 31, 2020, our internal control over financial reporting is effective. Our internal control over financial reporting as of December 31, 2020 has been audited by PricewaterhouseCoopers LLP, an independent registered public accounting firm, as stated in their report which is included herein.

Changes in Internal Control over Financial Reporting.

There have been no changes in our internal control over financial reporting (as defined in Rules 13a-15(f) and 15d-15(f) under the Exchange Act) during the quarter ended December 31, 2020, that have materially affected, or are reasonably likely to materially affect, our internal control over financial reporting.

ITEM 9B. OTHER INFORMATION

None.

PART III

ITEM 10. DIRECTORS, EXECUTIVE OFFICERS AND CORPORATE GOVERNANCE

The required information is incorporated by reference from our Proxy Statement to be filed with respect to our 2021 Annual Meeting of Stockholders. Information regarding the identification of our executive officers is included in Part I of this annual report. We have adopted a code of conduct that applies to all of our employees, along with a Code of Ethics applicable to our Chief Executive Officer, Chief Financial Officer, Corporate Controller, Treasurer and members of the board of directors (the "Code of Ethics"). The Code of Ethics is monitored by our Audit Committee, and includes certain provisions regarding disclosure of violations and waivers of, and amendments to, the Code of Ethics by covered parties. A copy of the Code of Ethics is available on our website at www.atlasairworldwide.com.

ITEM 11. EXECUTIVE COMPENSATION

The required information is incorporated by reference from our Proxy Statement to be filed with respect to our 2021 Annual Meeting of Stockholders.

ITEM 12. SECURITY OWNERSHIP OF CERTAIN BENEFICIAL OWNERS AND MANAGEMENT AND RELATED STOCKHOLDER MATTERS

The required information is incorporated by reference from our Proxy Statement to be filed with respect to our 2021 Annual Meeting of Stockholders.

The following table summarizes the securities authorized for issuance under our equity compensation plans at December 31, 2020:

Plan Category	Number of securities to be issued upon exercise of outstanding options, warrants and rights (a)	Weighted- average exercise price of outstanding options, warrants and rights (b)	Number of securities remaining available for future issuance under equity compensation plans (excluding securities reflected in column (a))
Equity compensation plans approved	(")	(~)	(0)
by security holders	782,118	<u> - (1</u>	·
Total	782,118		1,853,794

⁽¹⁾ Includes 782,118 of restricted and performance shares and units, which have no exercise price.

ITEM 13. CERTAIN RELATIONSHIPS AND RELATED TRANSACTIONS, AND DIRECTOR INDEPENDENCE

The required information is incorporated by reference from our Proxy Statement to be filed with respect to our 2021 Annual Meeting of Stockholders.

ITEM 14. PRINCIPAL ACCOUNTING FEES AND SERVICES

The required information is incorporated by reference from our Proxy Statement to be filed with respect to our 2021 Annual Meeting of Stockholders.

PART IV

ITEM 15. EXHIBITS, FINANCIAL STATEMENT SCHEDULES

(a) 1. Financial Statements:

Report of Independent Registered Public Accounting Firm

Consolidated Balance Sheets as of December 31, 2020 and 2019

Consolidated Statements of Operations for the years ended December 31, 2020, 2019 and 2018

Consolidated Statements of Comprehensive Income (Loss) for the years ended December 31, 2020, 2019 and 2018

Consolidated Statements of Cash Flows for the years ended December 31, 2020, 2019 and 2018

Consolidated Statements of Stockholders' Equity for the years ended December 31, 2020, 2019 and 2018

Notes to Consolidated Financial Statements

2. Financial Statement Schedule:

All schedules have been omitted because they are not applicable, not required or the information is included elsewhere in the Financial Statements or Notes thereto.

3. Exhibits: (see accompanying Exhibit Index of this Report for a list of exhibits filed or furnished with or incorporated by reference in this Report).

EXHIBIT INDEX

Exhibit Number	Description	
3.1(1)	Certificate of Incorporation of the Company.	
3.1.1(25)	Atlas Air Worldwide Holdings, Inc. Certificate of Amendment of Certificate of Incorporation.	
3.2(9)	Atlas Air Worldwide Holdings, Inc. By-Laws, Amended and Restated as of September 19, 2014 and as Further Amended as of December 12, 2016.	
4.1(10)	Participation Agreement, dated as of January 30, 2012, among Helios Leasing I LLC, as Lessor, Helios Leasing Trust, as Lessor Parent, Wilmington Trust Company, as Trustee, Atlas Air, Inc., as Lessee, Wilmington Trust Company, as Indenture Trustee, Apple Bank for Savings, as Initial Guaranteed Lender, Wells Fargo Bank Northwest, National Association, as Security Trustee, and Export-Import Bank of the United States. (Portions of this document have been redacted and filed separately with the Securities and Exchange Commission.).	
4.2(11)	Indenture, dated as of May 1, 2012, by and among Helios Leasing I LLC, Apple Bank for Savings, Wilmington Trust Company, not in its individual capacity but solely as Indenture Trustee, Wells Fargo Bank Northwest, National Association, and Export-Import Bank of the United States.	
4.3(11)	Secured Fixed Rate Global Note, dated June 19, 2012.	
4.4(11)	Secured Fixed Rate Global Note, dated July 31, 2012.	
4.5(12)	Secured Fixed Rate Global Note, dated October 10, 2012.	
4.6(12)	Secured Fixed Rate Global Note dated, December 12, 2012.	
4.7(13)	Secured Fixed Rate Global Note, dated May 28, 2013.	
4.8(14)	Secured Fixed Rate Global Note, dated January 30, 2014.	
4.9.1(15)	Indenture, dated June 3, 2015, between the Company and Wilmington Trust, National Association, as Trustee.	
4.9.2(15)	First Supplemental Indenture, dated June 3, 2015, between the Company and Wilmington Trust, National Association, as Trustee.	
4.9.3(15)	2.25% Convertible Senior Note due 2022.	
4.10.1(15)	Senior Indenture, dated June 3, 2015, between the Company and Wilmington Trust, National Association, as Trustee.	
4.10.2(19)	Second Supplemental Indenture, dated May 23, 2017, between the Company and Wilmington Trust, National Association, as Trustee.	
4.10.3(19)	1.875% Convertible Senior Note due 2024.	
4.12(29)	Description of Securities Registered under Section 12 of the Securities Exchange Act of 1934.	
10.1.3(24)	Letter Agreement, dated as of June 28, 2019, by and among the Company, Atlas Air, Inc. and William J. Flynn.	
10.2(4)	Amended and Restated Employment Agreement, dated as September 19, 2006, between Atlas Air, Inc. and John W. Dietrich.	
10.2.1(7)	Amendment, dated as of December 31, 2008, to the Amended and Restated Employment Agreement between Atlas Air, Inc. and John W. Dietrich.	
10.2.2(8)	Amendment, dated as of July 1, 2011, to the Employment Agreement between Atlas Air, Inc. and John W. Dietrich.	

Exhibit Number	Description
10.2.3(24)	Employment Agreement, dated as of July 1, 2019, by and between Atlas Air, Inc. and John W. Dietrich.
10.3	Letter Agreement, dated as of January 1, 2020, between James A. Forbes and Atlas Air, Inc., which is filed herewith as Exhibit 10.3.
10.4.1(20)	Atlas Air Worldwide Holdings, Inc. Amended and Restated 2016 Incentive Plan.
10.5(18)	Atlas Air Worldwide Holdings, Inc. 2018 Incentive Plan.
10.5.1(28)	Proposal No. 4 – Approval of Amendment to the Atlas Air Worldwide Holdings, Inc. 2018 Incentive Plan, effective as of June 9, 2020.
10.6.1(23)	Atlas Air Worldwide Holdings, Inc. 2019 Long Term Cash Incentive Program.
10.7(26)	Atlas Air Worldwide Holdings, Inc. 2020 Long Term Cash Incentive Program.
10.8(24)	Atlas Air Worldwide Holdings, Inc. Annual Incentive Plan for Senior Executives (As Amended and Restated, Effective as of July 1, 2019).
10.9(21)	Form of Performance Share Unit Agreement between Atlas Air Worldwide Holdings, Inc. and William J. Flynn.
10.10(21)	Form of Restricted Stock Unit Agreement between Atlas Air Worldwide Holdings, Inc. and William J. Flynn.
10.11(26)	Form of Performance Share Unit Agreement.
10.12(26)	Form of Restricted Stock Unit Agreement.
10.12.1(21)	Form of Restricted Stock Unit Agreement between Atlas Air Worldwide Holdings, Inc. and Non-Employee Members of the Board.
10.13(24)	Form of Executive Officer Retention Agreement.
10.13.1(24)	Atlas Air Worldwide Holdings, Inc. Benefits Program for Senior Executives (As Amended and Restated, Effective as of July 1, 2019).
10.14(28)	Board of Directors Compensation Program, as described under the caption "Compensation of Nonemployee Directors."
10.15(6)	Atlas Air, Inc. Profit Sharing Plan.
10.15.1(7)	Amendment, dated as of December 31, 2008, to Atlas Air, Inc. Profit Sharing Plan.
10.16(2)	Form of Directors and Officers Indemnification Agreement.
10.17(16)	Atlas Air, Inc. 401(K) Restoration and Voluntary Deferral Plan, Restated effective as of February 11, 2011, and as Further Amended effective January 1, 2015.
10.18(3)	Agreement, dated October 1, 2018, among USTRANSCOM and the Company, among others.
10.19(5)	Blocked Space Agreement, dated June 28, 2007, between Polar Air Cargo Worldwide, Inc. and DHL Network Operations (USA), Inc. (Portions of this document have been redacted and filed separately with the Securities and Exchange Commission.).
10.20(5)	Amendment No. 1, dated as of July 30, 2007, to Blocked Space Agreement between Polar Air Cargo Worldwide, Inc. and DHL Network Operations (USA), Inc.
10.21(5)	Flight Services Agreement, dated as of June 28, 2007, between Atlas Air, Inc. and Polar Air Cargo Worldwide, Inc. (Portions of this document have been redacted and filed separately with the Securities and Exchange Commission.).

Exhibit Number	Description
10.22.1(15)	Underwriting Agreement, dated May 28, 2015, between the Company and Morgan Stanley Co. LLC and BNP Paribas Securities Corp., as Managers pf the Several Underwriters.
10.22.2(15)	Base convertible hedge transaction confirmation, dated as of May 28, 2015, between Morgan Stanley & Col. International plc and the Company.
10.22.3(15)	Base warrant transaction confirmation, dated as of May 28, 2015, between Morgan Stanley & Co. International plc and the Company.
10.22.4(15)	Additional convertible note hedge transaction confirmation, dated as of June 1, 2015, between Morgan Stanley & Co. International plc and the Company.
10.22.5(15)	Additional warrant transaction confirmation, dated as of June 1, 2015, between Morgan Stanley & Co. International plc and the Company.
10.22.6(15)	Base convertible note hedge transaction confirmation, dated as of May 28, 2015, between BNP Paribas and the Company.
10.22.7(15)	Base warrant transaction confirmation, dated as of May 28, 2015, between BNP Paribas and the Company.
10.22.8(15)	Additional convertible note hedge transaction confirmation, dated as of June 1, 2015, between BNP Paribas and the Company.
10.22.9(15)	Additional warrant transaction confirmation, dated as of June 1, 2015, between BNP Paribas and the Company.
10.23.1(10)	Underwriting Agreement, dated May 17, 2017, between the Company and Morgan Stanley & Co. LLC, BNP Paribas Securities Corp. and Citigroup Global Markets Inc., as Managers of the several Underwriters.
10.23.2(19)	Base convertible note hedge transaction confirmation, dated as of May 17, 2017, between Morgan Stanley & Co. International plc and the Company.
10.23.3(20)	Base warrant transaction confirmation, dated as of May 17, 2017, between Morgan Stanley & Co. International plc and the Company.
10.23.4(20)	Additional convertible note hedge transaction confirmation, dated as of May 18, 2017, between Morgan Stanley & Co. International plc and the Company.
10.23.5(20)	Additional warrant transaction confirmation, dated as of May 18, 2017, between Morgan Stanley & Co. International plc and the Company.
10.23.6(20)	Base convertible note hedge transaction confirmation, dated as of May 17, 2017, between Citibank, N.A. and the Company.
10.23.7(20)	Base warrant transaction confirmation, dated as of May 17, 2017, between Citibank, N.A. and the Company.
10.23.8(20)	Additional convertible note hedge transaction confirmation, dated as of May 18, 2017, between Morgan Stanley & Co. International plc and the Company.
10.23.9(20)	Additional warrant transaction confirmation, dated as of May 18, 2017, between Citibank N.A. and the Company.
10.23.10(20)	Base convertible note hedge transaction confirmation, dated as of May 17, 2017, between BNP Paribas and the Company.
10.23.11(20)	Base warrant transaction confirmation, dated as of May 17, 2017, between BNP Paribas and the Company.

Exhibit Number	Description
10.23.12(20)	Additional convertible note hedge transaction confirmation, dated as of May 18, 2017, between BNP Paribas and the Company.
10.23.13(20)	Additional warrant transaction confirmation, dated as of May 18, 2017, between BNP Paribas and the Company.
10.24.1(17)	Investment Agreement, dated as of May 4, 2016, by and between Atlas Air Worldwide Holdings, Inc. and Amazon.com, Inc.
10.24.2(23)	Investment Agreement, dated as of March 27, 2019, between Atlas Air Worldwide Holdings, Inc. and Amazon.com, Inc.
10.24.3(23)	Amended and Restated Stockholders Agreement, dated as of March 27, 2019, by and between Atlas Air Worldwide Holdings, Inc. and Amazon.com, Inc.
10.24.4(17)	Warrant to Purchase 7,500,000 shares of Common Stock of Atlas Air Worldwide Holdings, Inc., issued May 4, 2016.
10.24.5(17)	Warrant to Purchase 3,750,000 shares of Common Stock of Atlas Air Worldwide Holdings, Inc., issued May 4, 2016.
10.24.6(23)	Warrant to Purchase 6,632,576 shares of Common Stock of Atlas Air Worldwide Holdings, Inc. issued March 27, 2019.
10.25.1(27)	Warrant Agreement, dated as of May 20, 2020, between Atlas Air Worldwide Holdings, Inc. and the United States Department of the Treasury.
10.25.2(27)	Form of Warrant Agreement (incorporated by reference to Annex B to Exhibit 10.25.1).
10.25.3(27)	Payroll Support Program Agreement, dated as of May 29, 2020, between Atlas Air, Inc. and the United States Department of the Treasury.
10.25.4(27)	Promissory Note, dated as of May 29, 2020, issued by Atlas Air Worldwide Holdings, Inc. in the name of the United States Department of Treasury.
14.1(22)	Atlas Air Worldwide Holdings, Inc. Code of Ethics applicable to the Chief Executive Officer, Senior Financial Officers and members of the Board of Directors.
21.1	Subsidiaries' List, which is filed herewith as Exhibit 21.1.
23.1	Consent of PricewaterhouseCoopers LLP, which is filed herewith as Exhibit 23.1.
24.1	Power of Attorney, which is filed herewith as Exhibit 24.1.
31.1	Rule 13a-14(a)/15d-14(a) Certification of the Chief Executive Officer, furnished herewith.
31.2	Rule 13a-14(a)/15d-14(a) Certification of the Chief Financial Officer, furnished herewith.
32.1	Certification of periodic financial report pursuant to Section 906 of Sarbanes Oxley Act of 2002, furnished herewith.
32.2	Certification of periodic financial report pursuant to Section 906 of Sarbanes Oxley Act of 2002, furnished herewith.
101.INS	Inline XBRL Instance Document - the instance document does not appear in the Interactive Data File because its XBRL tags are embedded within the Inline XBRL document. *
101.SCH	Inline XBRL Taxonomy Extension Schema Document. *
101.CAL	Inline XBRL Taxonomy Extension Calculation Linkbase Document. *
101.DEF	Inline XBRL Taxonomy Extension Definition Linkbase Document. *

Exhibit Number	Description
101.LAB	Inline XBRL Taxonomy Extension Labels Linkbase Document. *
101.PRE	Inline XBRL Taxonomy Extension Presentation Linkbase Document. *
104	Cover Page Interactive Data File – the cover page interactive data file does not appear in the Interactive Data File because its XBRL tags are embedded within the Inline XBRL document (included in Exhibit 101).

- * Attached as Exhibit 101 to this report are the following, formatted in Inline XBRL (Extensible Business Reporting Language): (i) Consolidated Balance Sheets at December 31, 2020 and December 31, 2019, (ii) Consolidated Statements of Operations for the years ended December 31, 2020, 2019 and 2018, (iii) Consolidated Statements of Comprehensive Income (Loss) for the years ended December 31, 2020, 2019 and 2018, (iv) Consolidated Statements of Cash Flows for the years ended December 31, 2020, 2019 and 2018, (v) Consolidated Statements of Stockholders' Equity for the years ended December 31, 2020, 2019 and 2018 and (vi) Notes to Consolidated Financial Statements. In accordance with Rule 406T of Regulation S-T, the XBRL related information in Exhibit 101 to this Annual Report on Form 10-K shall not be deemed to be "filed" for purposes of Section 18 of the Exchange Act, or otherwise subject to the liability of that section, and shall not be part of any registration statement or other document filed under the Securities Act or the Exchange Act, except as shall be expressly set forth by specific reference in such filing.
- Incorporated by reference to the exhibits to the Company's Current Report on Form 8-K dated February 16, 2001.
- (2) Incorporated by reference to the exhibits to the Company's Current Report on Form 8-K dated November 14, 2005.
- (3) Incorporated by reference to the exhibits to the Company's Quarterly Report on Form 10-Q for the quarter ended September 30, 2018.
- (4) Incorporated by reference to the exhibits to the Company's Quarterly Report on Form 10-Q for the quarter ended September 30, 2006.
- (5) Incorporated by reference to the exhibits to the Company's Quarterly Report on Form 10-Q for the quarter ended June 30, 2007.
- (6) Incorporated by reference to the exhibits to the Company's Annual Report on Form 10-K for the year ended December 31, 2007.
- (7) Incorporated by reference to the exhibits to the Company's Annual Report on Form 10-K for the year ended December 31, 2008.
- (8) Incorporated by reference to the exhibits to the Company's Quarterly Report on Form 10-Q for the quarter ended September 30, 2011.
- (9) Incorporated by reference to Exhibit 3 to the Company's Current Report on Form 8-K dated December 12, 2016.
- (10) Incorporated by reference to the exhibits to the Company's Quarterly Report on Form 10-Q for the quarter ended March 31, 2012.
- (11) Incorporated by reference to the exhibits to the Company's Quarterly Report on Form 10-Q for the quarter ended June 30, 2012.
- (12) Incorporated by reference to the exhibits to the Company's Annual Report on Form 10-K for the year ended December 31, 2012.
- (13) Incorporated by reference to the exhibits to the Company's Quarterly Report on Form 10-Q for the quarter ended June 30, 2013.

- (14) Incorporated by reference to the exhibits in the Company's Annual Report on Form 10-K for the year ended December 31, 2013.
- (15) Incorporated by reference to exhibits in the Company's Current Report on Form 8-K dated June 3, 2015.
- (16) Incorporated by reference to exhibits in the Company's Quarterly Report on Form 10-Q for the quarter ended March 31, 2015.
- (17) Incorporated by reference to exhibits in the Company's Quarterly Report on Form 10-Q for the quarter ended June 30, 2016.
- (18) Incorporated by reference to exhibit B in the Company's definitive Proxy Statement dated April 18, 2018.
- (19) Incorporated by reference to exhibits in the Company's Current Report on Form 8-K dated May 23, 2017.
- (20) Incorporated by reference to Exhibit B to the Company's definitive Proxy Statement dated April 18, 2017.
- (21) Incorporated by reference to the exhibits in the Company's Quarterly Report on Form 10-Q for the quarter ended March 31, 2018.
- (22) Incorporated by reference to the exhibits in the Company's Annual Report on Form 10-K for the year ended December 31, 2017.
- (23) Incorporated by reference to the exhibits in the Company's Quarterly Report on Form 10-Q for the quarter ended March 31, 2019.
- (24) Incorporated by reference to the exhibits in the Company's Quarterly Report on Form 10-Q for the quarter ended September 30, 2019.
- (25) Incorporated by reference to the exhibits in the Company's Quarterly Report on Form 10-Q for the quarter ended September 30, 2016.
- (26) Incorporated by reference to the exhibits in the Company's Quarterly Report on Form 10-Q for the quarter ended March 31, 2020.
- (27) Incorporated by reference to the exhibits in the Company's Quarterly Report on Form 10-Q for the quarter ended June 30, 2020.
- (28) Incorporated by reference to the Company's Proxy Statement dated May 8, 2020.
- (29) Incorporated by reference to the exhibits in the Company's Annual Report on Form 10-K for the year ended December 31, 2019

ITEM 16. FORM 10-K SUMMARY

None.

SIGNATURES

Pursuant to the requirements of Section 13 or 15(d) of the Securities Exchange Act of 1934, the Registrant has duly caused this Report to be signed on its behalf by the undersigned, thereunto duly authorized on February 18, 2021.

ATLAS AIR WORLDWIDE HOLDINGS, INC. (Registrant)

By: /s/ John W. Dietrich

John W. Dietrich

President and Chief Executive Officer

Pursuant to the requirements of the Securities Exchange Act of 1934, this Report has been signed below by the following persons on February 18, 2021 on behalf of the Registrant and in the capacities indicated.

Signature	Capacity
*/s/ William J. Flynn William J. Flynn	Chairman of the Board
/s/ John W. Dietrich John W. Dietrich	President, Chief Executive Officer and Director (Principal Executive Officer)
/s/ Spencer Schwartz Spencer Schwartz	Executive Vice President and Chief Financial Officer (Principal Financial Officer)
/s/ Keith H. Mayer Keith H. Mayer	Senior Vice President, Chief Accounting Officer and Corporate Controller (Principal Accounting Officer)
* Timothy J. Bernlohr Timothy J. Bernlohr	Director
* Charles F. Bolden, Jr. Charles F. Bolden, Jr.	Director
* Bobby J. Griffin Bobby J. Griffin	Director
* Carol B. Hallett Carol B. Hallett	Director
* Jane H. Lute Jane H. Lute	Director
* Duncan J. McNabb Duncan J. McNabb	Director
* Sheila A. Stamps Sheila A. Stamps	Director
* John K. Wulff John K. Wulff	Director
*By: /s/ John W. Dietrich John W. Dietrich, as Attorney-in-fact for each of the persons indicated	

Corporate Information

Board of Directors

William J. Flynn

Chairman of the Board, Atlas Air Worldwide Holdings, Inc.

Chief Executive Officer, Amtrak

Duncan J. McNabb

Lead Independent Director, Atlas Air Worldwide Holdings, Inc.

Former Commander, United States Transportation Command

General, Retired, United States Air Force

Timothy J. Bernlohr

Managing Member, TJB Management Consulting, LLC

Charles F. Bolden, Jr.

Former Administrator. National Aeronautics and Space Administration

Major General, Retired, United States Marine

Bobby J. Griffin

Former President, International Operations, Ryder System, Inc.

John W. Dietrich

President & Chief Executive Officer, Atlas Air Worldwide Holdings, Inc.

Carol B. Hallett

Of Counsel, ILS Chamber of Commerce

Jane H. Lute

President & CEO SICPA North America

Sheila A. Stamps

Former Executive Vice President, Dreambuilder Investments, LLC

Senior Banking Executive

John K. Wulff

Former Chairman, Hercules Incorporated

Former Chief Financial Officer, Union Carbide Corporation

Partnering With the Best






































































and many more

Executive Management

John W Dietrich

President & Chief Executive Officer

James A. Forbes

Executive Vice President & Chief Operating Officer

Patricia Goodwin-Peters

Senior Vice President Human Resources

Adam R. Kokas

Executive Vice President, General Counsel & Secretary

Spencer Schwartz

Executive Vice President & Chief Financial Officer

Michael T. Steen

Executive Vice President & Chief Commercial Officer

President & Chief Executive Officer, Titan Aviation Holdings, Inc.

Company Information

Stock Exchange

The common stock of Atlas Air Worldwide Holdings, Inc. is traded on the NASDAQ Global Select MarketSM under the symbol AAWW.

Corporate Office

Atlas Air Worldwide Holdings, Inc. 2000 Westchester Avenue Purchase, New York 10577-2543

Stock Transfer Agent

Computershare P.O. Box 505008 Louisville, KY 40233-9814

Telephone: 1-800-368-5948 [Inside U.S., U.S. territories & Canada]

Telephone: 1-201-680-6578 [Outside U.S., U.S. territories & Canada]

www.computershare.com/investor

Independent Accountants PricewaterhouseCoopers LLP New York, New York

www.atlasairworldwide.com

Investor Information

Securities analysts and investors may write to Investor Relations at the Corporate Office, call 1-914-701-8926, or email InvestorRelations@atlasair.com.

Social Media

@atlasairworldwide

@ @atlasairworldwide

(in @atlas-air @atlasairww







SOUTHERN SIR

